Solar Senior Capital Ltd. Form 10-K February 25, 2014 Table of Contents

UNITED STATES SECURITIES AND EXCHANGE COMMISSION

WASHINGTON, D.C. 20549

FORM 10-K

X ANNUAL REPORT PURSUANT TO SECTION 13 OR 15(d) OF THE SECURITIES EXCHANGE ACT OF 1934 FOR THE FISCAL YEAR ENDED DECEMBER 31, 2013

OR

TRANSITION REPORT PURSUANT TO SECTION 13 OR 15(d) OF THE SECURITIES EXCHANGE ACT OF 1934 FOR THE TRANSITION PERIOD FROM TO

COMMISSION FILE NUMBER: 814-00849

SOLAR SENIOR CAPITAL LTD.

(Exact name of registrant as specified in its charter)

Maryland (State of Incorporation)

27-4288022 (I.R.S. Employer

Identification Number)

500 Park Avenue

New York, N.Y. 10022
(Address of principal executive offices) (Zip Code)
Registrant s telephone number, including area code: (212) 993-1670

Securities registered pursuant to Section 12(b) of the Act:

Title of Each Class Common Stock, par value Name of Each Exchange on Which Registered The NASDAQ Global Select Market

\$0.01 per share

Securities registered pursuant to Section 12(g) of the Act: None

Indicate by check mark if the registrant is a well-known seasoned issuer, as defined in Rule 405 of the Securities Act. Yes "No x

Indicate by check mark if the registrant is not required to file reports pursuant to Section 13 or Section 15(d) of the Act. Yes "No x

Indicate by check mark whether the Registrant (1) has filed all reports required to be filed by Section 13 or 15(d) of the Securities Exchange Act of 1934 during the preceding 12 months (or for such shorter period that the Registrant was required to file such reports), and (2) has been subject to such filing requirements for the past 90 days. Yes x No "

Indicate by check mark whether the registrant has submitted electronically and posted on its corporate Web site, if any, every Interactive Data File required to be submitted and posted pursuant to Rule 405 of Regulation S-T during the preceding 12 months (or for such shorter period that the registrant was required to submit and post such files). Yes "No"

Indicate by check mark if disclosure of delinquent filers pursuant to Item 405 of Regulation S-K is not contained herein, and will not be contained, to the best of Registrant s knowledge, in definitive proxy or information statements incorporated by reference in Part III of this Form 10-K or any amendment to this Form 10-K. x

Indicate by check mark whether the registrant is a large accelerated filer, an accelerated filer, a non-accelerated filer, or a smaller reporting company. See the definitions of large accelerated filer, accelerated filer and smaller reporting company in Rule 12b-2 of the Exchange Act.

Large accelerated filer " Accelerated filer x

Non-accelerated filer " Smaller Reporting Company "

Indicate by check mark whether the registrant is a shell company (as defined in Rule 12b-2 of the Act) Yes " No x

The aggregate market value of common stock held by non-affiliates of the Registrant on June 28, 2013 based on the closing price on that date of \$18.41 on the NASDAQ Global Select Market was approximately \$198.3 million. For the purposes of calculating this amount only, all directors

and executive officers of the Registrant have been treated as affiliates. There were 11,531,949 shares of the Registrant s common stock outstanding as of February 21, 2014.

Portions of the registrant s Proxy Statement for its 2014 Annual Meeting of Stockholders to be filed not later than 120 days after the end of the fiscal year covered by this Annual Report on Form 10-K are incorporated by reference into Part III of this Form 10-K.

SOLAR SENIOR CAPITAL LTD.

FORM 10-K

FOR THE FISCAL YEAR ENDED DECEMBER 31, 2013

TABLE OF CONTENTS

	DA DELA	Page
T. 1	PART I	
Item 1.	Business	1
Item 1A.	Risk Factors	25
Item 1B.	Unresolved Staff Comments	50
Item 2.	Properties I Described to the second of the	50
Item 3.	Legal Proceedings	50
Item 4.	Mine Safety Disclosures	50
	PART II	
Item 5.	Market for Registrant s Common Equity, Related Stockholder Matters and Issuer Purchases of Equity Securities	51
Item 6.	Selected Financial Data	55
Item 7.	Management s Discussion and Analysis of Financial Condition and Results of Operations	56
Item 7A.	Quantitative and Qualitative Disclosures about Market Risk	70
Item 8.	Financial Statements and Supplementary Data	71
Item 9.	Changes in and Disagreements with Accountants on Accounting and Financial Disclosure	100
Item 9A.	Controls and Procedures	100
Item 9B.	Other Information	100
	PART III	
Item 10.	Directors, Executive Officers and Corporate Governance	101
Item 10.	Executive Compensation	101
Item 12.	Security Ownership of Certain Beneficial Owners and Management and Related Stockholder Matters	101
Item 13.	Certain Relationships and Related Transactions, and Director Independence	101
Item 14.	Principal Accounting Fees and Services	101
100111 1 11	1 Thicipus Meeduning Tees und Bet Mees	101
	PART IV	
Item 15.	Exhibits, Financial Statement Schedules	102
<u>Signatures</u>		104

PART I

Item 1. Business

Solar Senior Capital Ltd. (Solar Senior , the Company , SUNS , we , us or our), a Maryland corporation formed in December 2010, is a closexternally managed, non-diversified management investment company that has elected to be treated as a business development company (BDC) under the Investment Company Act of 1940, as amended (the 1940 Act). Furthermore, as the Company is an investment company, it continues to apply the guidance in FASB Accounting Standards Codification (ASC) Topic 946. In addition, for tax purposes we elected to be treated as a regulated investment company (RIC) under Subchapter M of the Internal Revenue Code of 1986, as amended (the Code).

On February 24, 2011, we priced our initial public offering (the IPO), selling 9.0 million shares, including the underwriters over-allotment, at a price of \$20.00 per share. Concurrent with this offering, management purchased an additional 500,000 shares through a private placement transaction exempt from registration under the Securities Act of 1933, as amended, or the Securities Act (the Concurrent Private Placement), also at \$20.00 per share.

On August 26, 2011, the Company established the SUNS SPV which entered into a \$200 million senior secured revolving credit facility (the Credit Facility) with Citigroup Global Markets Inc. acting as administrative agent. The Credit Facility was scheduled to mature on August 26, 2016 and generally bore interest at the London Interbank Offered Rate (LIBOR) plus 2.25%. The Credit Facility has \$150 million immediately available with an additional \$50 million available under a delayed draw feature. The Credit Facility can also be expanded up to \$600 million and is secured by all of the assets held by the SUNS SPV. Under the terms of the Credit Facility, Solar Senior and the SUNS SPV, as applicable, have made certain customary representations and warranties, and are required to comply with various covenants, including leverage restrictions, reporting requirements and other customary requirements for similar credit facilities. The Credit Facility also includes usual and customary events of default for credit facilities of this nature.

On November 7, 2012, we amended our Credit Facility. As a result of the amendment, the stated interest rate on the Credit Facility was reduced to LIBOR plus 2.00% from LIBOR plus 2.25%, and the Credit Facility continues to have no LIBOR floor requirement. In addition, the amendment reduced certain non-usage fees. The amendment also provided us greater flexibility and extended the final maturity date to November 6, 2017.

We invest primarily in U.S. middle market companies, where we believe the supply of primary capital is limited and the investment opportunities are most attractive. Our investment objective is to seek to maximize current income consistent with the preservation of capital. We seek to achieve our investment objective by investing primarily in senior loans, including first lien, uni-tranche, and second lien debt instruments, made to private middle-market companies whose debt is rated below investment grade, which we refer to collectively as senior loans. We may also invest in debt of public companies that are thinly traded. Under normal market conditions, at least 80% of the value of our net assets (including the amount of any borrowings for investment purposes) will be invested in senior loans. Senior loans typically pay interest at rates which are determined periodically on the basis of a floating base lending rate, primarily LIBOR, plus a premium. Senior loans in which we expect to invest are typically made to U.S. and, to a limited extent, non-U.S. corporations, partnerships and other business entities which operate in various industries and geographical regions. Senior loans typically are rated below investment grade. Securities rated below investment grade are often referred to as leveraged loans or high yield securities, and may be considered high risk compared to debt instruments that are rated investment grade.

We invest in senior loans made primarily to private leveraged middle-market companies with approximately \$20 million to \$100 million of EBITDA. Our business is focused primarily on the direct origination of investments through portfolio companies or their financial sponsors. We expect that our investments will generally range between \$5 million and \$30 million each, although we expect that this investment size will vary

1

proportionately with the size of our capital base. In addition, we may invest a portion of our portfolio in other types of investments, which we refer to as opportunistic investments, which are not our primary focus but are intended to enhance our overall returns. These opportunistic investments may include, but are not limited to, direct investments in public companies that are not thinly traded and securities of leveraged companies located in select countries outside of the United States. We may invest up to 30% of our total assets in such opportunistic investments, including senior loans issued by non-U.S. issuers, subject to compliance with our regulatory obligations as a BDC under the 1940 Act. We are managed by Solar Capital Partners, LLC (Solar Capital Partners). Solar Capital Management, LLC (Solar Capital Management) provides the administrative services necessary for us to operate.

As of December 31, 2013, our investments totaled \$267.9 million and our net asset value was \$208.0 million. Our portfolio was comprised of debt and equity investments in 36 portfolio companies with our portfolio of income producing investments having a weighted average annualized yield on a fair value basis of approximately 7.5%.

During our fiscal year ended December 31, 2013, we invested \$202.1 million across 26 portfolio companies through a combination of primary and secondary market purchases. Investments sold or prepaid during the fiscal year ended December 31, 2013 totaled \$147.9 million.

Solar Capital Partners

Solar Capital Partners, our investment adviser, is controlled and led by Michael S. Gross, our chairman and chief executive officer, and Bruce Spohler, our chief operating officer. They are supported by a team of dedicated investment professionals. Solar Capital Partners investment team has extensive experience in leveraged lending and private equity, as well as significant contacts with financial sponsors.

In addition, Solar Capital Partners presently serves as the investment adviser for Solar Capital Ltd., or Solar Capital, a publicly traded business development company with approximately \$1.7 billion of investable capital that invests in the senior debt securities, mezzanine loans and equity securities of leveraged middle market companies similar to those we intend to target for investment. Through December 31, 2013, the investment team led by Messrs. Gross and Spohler has invested approximately \$3.9 billion in more than 140 different portfolio companies for Solar Capital and Solar Senior, involving an aggregate of more than 100 different financial sponsors. As of February 21, 2014, Mr. Gross and Mr. Spohler beneficially owned, either directly or indirectly, approximately 6.2% and 4.3%, respectively, of our outstanding common stock.

Solar Capital Management

Pursuant to an administration agreement (the Administration Agreement), Solar Capital Management furnishes us with office facilities, equipment and clerical, bookkeeping and record keeping services at such facilities. Under the Administration Agreement, Solar Capital Management also performs, or oversees the performance of, our required administrative services, which include, among other things, being responsible for the financial records which we are required to maintain and preparing reports to our stockholders. In addition, Solar Capital Management assists us in determining and publishing our net asset value, oversees the preparation and filing of our tax returns and the printing and dissemination of reports to our stockholders, and generally oversees the payment of our expenses and the performance of administrative and professional services rendered to us by others. Solar Capital Management also provides managerial assistance, if any, on our behalf to those portfolio companies that request such assistance.

Operating and Regulatory Structure

A BDC is regulated by the 1940 Act. A BDC must be organized in the United States for the purpose of investing in or lending to primarily private companies and making significant managerial assistance available to

2

them. A BDC may use capital provided by public stockholders and from other sources to make long-term, private investments in businesses. A BDC provides stockholders the ability to retain the liquidity of a publicly traded stock while sharing in the possible benefits, if any, of investing in primarily privately owned companies.

We may not change the nature of our business so as to cease to be, or withdraw our election as, a BDC unless authorized by vote of a majority of our outstanding voting securities, as required by the 1940 Act. A majority of the outstanding voting securities of a company is defined under the 1940 Act as the lesser of: (a) 67% or more of such company s voting securities present at a meeting if more than 50% of the outstanding voting securities of such company are present or represented by proxy, or (b) more than 50% of the outstanding voting securities of such company. We do not anticipate any substantial change in the nature of our business.

As with other companies regulated by the 1940 Act, a BDC must adhere to certain substantive regulatory requirements. A majority of our directors must be persons who are not interested persons, as that term is defined in the 1940 Act. Additionally, we are required to provide and maintain a bond issued by a reputable fidelity insurance company to protect the BDC. Furthermore, as a BDC, we are prohibited from protecting any director or officer against any liability to us or our stockholders arising from willful misfeasance, bad faith, gross negligence or reckless disregard of the duties involved in the conduct of such person s office.

As a BDC, we are required to meet an asset coverage ratio, reflecting the value of our total assets to our total senior securities, which include all of our borrowings and any preferred stock we may issue in the future, of at least 200%. We may also be prohibited under the 1940 Act from knowingly participating in certain transactions with our affiliates without the prior approval of our directors who are not interested persons and, in some cases, prior approval by the Securities and Exchange Commission (SEC).

We are generally not able to issue and sell our common stock at a price below net asset value per share. We may, however, sell our common stock, or warrants, options or rights to acquire our common stock, at a price below the then-current net asset value of our common stock if our board of directors determines that such sale is in our best interests and the best interests of our stockholders, and our stockholders approve such sale. In addition, we may generally issue new shares of our common stock at a price below net asset value in rights offerings to existing stockholders, in payment of dividends and in certain other limited circumstances.

As a BDC, we are generally limited in our ability to invest in any portfolio company in which our investment adviser or any of its affiliates currently have an investment or to make any co-investments with our investment adviser or its affiliates without an exemptive order from the SEC, subject to certain exceptions.

We will be periodically examined by the SEC for compliance with the 1940 Act.

Qualifying Assets

Under the 1940 Act, a BDC may not acquire any asset other than assets of the type listed in Section 55(a) of the 1940 Act, which are referred to as qualifying assets, unless, at the time the acquisition is made, qualifying assets represent at least 70% of the BDC s total assets. The principal categories of qualifying assets relevant to our proposed business are the following:

- (1) Securities purchased in transactions not involving any public offering from the issuer of such securities, which issuer (subject to certain limited exceptions) is an eligible portfolio company, or from any person who is, or has been during the preceding 13 months, an affiliated person of an eligible portfolio company, or from any other person, subject to such rules as may be prescribed by the SEC. An eligible portfolio company is defined in the 1940 Act as any issuer which:
- (a) is organized under the laws of, and has its principal place of business in, the United States;
- (b) is not an investment company (other than a small business investment company wholly owned by the BDC) or a company that would be an investment company but for certain exclusions under the 1940 Act; and

3

- (c) satisfies any of the following:
- i.) does not have any class of securities that is traded on a national securities exchange;
- ii.) has a class of securities listed on a national securities exchange, but has an aggregate market value of outstanding voting and non-voting common equity of less than \$250 million;
- iii.) is controlled by a BDC or a group of companies including a BDC and the BDC has an affiliated person who is a director of the eligible portfolio company; or
- iv.) is a small and solvent company having total assets of not more than \$4.0 million and capital and surplus of not less than \$2.0 million.
 - (2) Securities of any eligible portfolio company which we control.
 - (3) Securities purchased in a private transaction from a U.S. issuer that is not an investment company or from an affiliated person of the issuer, or in transactions incident thereto, if the issuer is in bankruptcy and subject to reorganization or if the issuer, immediately prior to the purchase of its securities, was unable to meet its obligations as they came due without material assistance other than conventional lending or financing arrangements.
 - (4) Securities of an eligible portfolio company purchased from any person in a private transaction if there is no ready market for such securities and we already own 60% of the outstanding equity of the eligible portfolio company.
 - (5) Securities received in exchange for or distributed on or with respect to securities described in (1) through (4) above, or pursuant to the exercise of warrants or rights relating to such securities.
 - (6) Cash, cash equivalents, U.S. government securities or high-quality debt securities maturing in one year or less from the time of investment.
 - (7) Office furniture and equipment, interests in real estate and leasehold improvements and facilities maintained to conduct the business operations of the business development company, deferred organization and operating expenses, and other noninvestment assets necessary and appropriate to its operations as a business development company, including notes of indebtedness of directors, officers, employees, and general partners held by a business development company as payment for securities of such company issued in connection with an executive compensation plan described in section 57(j) of the 1940 Act.

Under Section 55(b) of the 1940 Act, the value of a BDC s assets shall be determined as of the date of the most recent financial statements filed by such company with the SEC pursuant to section 13 of the Securities Exchange Act of 1934 (the 1934 Act), and shall be determined no less frequently than annually.

Managerial Assistance to Portfolio Companies

As a BDC, we offer, and must provide upon request, managerial assistance to our portfolio companies. This assistance could involve, among other things, monitoring the operations of our portfolio companies, participating in board and management meetings, consulting with and advising officers of portfolio companies and providing other organizational and financial guidance. We may also receive fees for these services. Solar Capital Management provides such managerial assistance on our behalf to portfolio companies that request this assistance.

Temporary Investments

Pending investment in other types of qualifying assets, as described above, our investments may consist of cash, cash equivalents, U.S. government securities or high-quality investment grade debt securities maturing in one year or less from the time of investment, which we refer to, collectively, as temporary investments, so that 70% of our assets are qualifying assets. Typically, we will invest in U.S. Treasury bills or in repurchase

4

agreements, provided that such repurchase agreements are fully collateralized by cash or securities issued by the U.S. government or its agencies. A repurchase agreement involves the purchase by an investor, such as us, of a specified security and the simultaneous agreement by the seller to repurchase it at an agreed-upon future date and at a price which is greater than the purchase price by an amount that reflects an agreed-upon interest rate. There is no percentage restriction on the proportion of our assets that may be invested in such repurchase agreements. However, if more than 25% of our total assets constitute repurchase agreements from a single counterparty, we would not meet the diversification tests in order to qualify as a RIC for federal income tax purposes. Thus, we do not intend to enter into repurchase agreements with a single counterparty in excess of this limit. Our investment adviser will monitor the creditworthiness of the counterparties with which we enter into repurchase agreement transactions.

Senior Securities

We are permitted, under specified conditions, to issue multiple classes of indebtedness and one class of stock senior to our common stock if our asset coverage, as defined in the 1940 Act, is at least equal to 200% immediately after each such issuance. In addition, while any senior securities remain outstanding, we must make provisions to prohibit any distribution to our stockholders or the repurchase of such securities or shares unless we meet the applicable asset coverage ratios at the time of the distribution or repurchase. We may also borrow amounts up to 5% of the value of our total assets for temporary or emergency purposes without regard to asset coverage. We may borrow money, which would magnify the potential for gain or loss on amounts invested and may increase the risk of investing in us.

Code of Ethics

We and Solar Capital Partners have each adopted a code of ethics pursuant to Rule 17j-1 under the 1940 Act and Rule 204A-1 under the Investment Advisers Act of 1940 (the Advisers Act), respectively, that establishes procedures for personal investments and restricts certain transactions by our personnel. Our codes of ethics generally do not permit investments by our employees in securities that may be purchased or held by us. You may read and copy these codes of ethics at the SEC s Public Reference Room in Washington, D.C. You may obtain information on the operation of the Public Reference Room by calling the SEC at 1 (800) SEC-0330. In addition, each code of ethics is available on the EDGAR Database on the SEC s Internet site at http://www.sec.gov. You may also obtain copies of the codes of ethics, after paying a duplicating fee, by electronic request at the following Email address: publicinfo@sec.gov, or by writing the SEC s Public Reference Section, 100 F Street, N.E., Washington, D.C. 20549.

Compliance Policies and Procedures

We and our investment adviser have adopted and implemented written policies and procedures reasonably designed to detect and prevent violation of the federal securities laws. We are required to review these compliance policies and procedures annually for their adequacy and the effectiveness of their implementation and to designate a chief compliance officer to be responsible for their administration. Guy Talarico currently serves as our chief compliance officer.

Proxy Voting Policies and Procedures

We have delegated our proxy voting responsibility to our investment adviser. A summary of the Proxy Voting Policies and Procedures of our adviser are set forth below. The guidelines are reviewed periodically by the adviser and our non-interested directors, and, accordingly, are subject to change.

As an investment adviser registered under the Investment Advisers Act of 1940, Solar Capital Partners has a fiduciary duty to act solely in the best interests of its clients. As part of this duty, it recognizes that it must vote securities held by its clients in a timely manner free of conflicts of interest. These policies and procedures for voting proxies for investment advisory clients are intended to comply with Section 206 of, and Rule 206(4)-6 under, the Advisers Act.

Our investment adviser votes proxies relating to our portfolio securities in the best interest of our stockholders. Solar Capital Partners reviews on a case-by-case basis each proposal submitted for a proxy vote to determine its impact on our investments. Although it generally votes against proposals that may have a negative impact on our investments, it may vote for such a proposal if there exists compelling long-term reasons to do so. The proxy voting decisions of our investment adviser are made by the senior investment professionals who are responsible for monitoring each of our investments. To ensure that our vote is not the product of a conflict of interest, it requires that: (i) anyone involved in the decision making process disclose to a managing member of Solar Capital Partners LLC any potential conflict that he or she is aware of and any contact that he or she has had with any interested party regarding a proxy vote; and (ii) employees involved in the decision making process or vote administration are prohibited from revealing how we intend to vote on a proposal in order to reduce any attempted influence from interested parties.

You may obtain information about how we voted proxies by making a written request for proxy voting information to: Solar Capital Partners, LLC, 500 Park Avenue, New York, NY 10022.

Privacy Principles

We are committed to maintaining the privacy of our stockholders and to safeguarding their non-public personal information. The following information is provided to help you understand what personal information we collect, how we protect that information and why, in certain cases, we may share information with select other parties.

Generally, we do not receive any non-public personal information relating to our stockholders, although certain non-public personal information of our stockholders may become available to us. We do not disclose any non-public personal information about our stockholders (or former stockholders) to anyone, except as permitted by law or as is necessary in order to service stockholder accounts (for example, to a transfer agent or third party administrator).

We restrict access to non-public personal information about our stockholders to employees of our investment adviser and its affiliates with a legitimate business need for the information. We maintain physical, electronic and procedural safeguards designed to protect the non-public personal information of our stockholders.

Taxation as a Regulated Investment Company

As a BDC, we elected to be treated, and intend to qualify annually thereafter, as a RIC under Subchapter M of the Code. As a RIC, we generally will not have to pay corporate-level federal income taxes on any ordinary income or capital gains that we distribute to our stockholders as dividends. To continue to qualify as a RIC, we must, among other things, meet certain source-of-income and asset diversification requirements (as described below). In addition, to qualify for RIC tax treatment we must distribute to our stockholders, for each taxable year, at least 90% of our investment company taxable income, which is generally our ordinary income plus the excess of our realized net short-term capital gains over our realized net long-term capital losses (the Annual Distribution Requirement). If we qualify as a RIC and satisfy the Annual Distribution Requirement, then we will not be subject to federal income tax on the portion of our investment company taxable income and net capital gain (i.e., realized net long-term capital gains in excess of realized net short-term capital losses) we distribute to stockholders. We will be subject to U.S. federal income tax at the regular corporate rates on any income or capital gain not distributed (or deemed not distributed) to our stockholders.

We will be subject to a 4% nondeductible federal excise tax on certain undistributed income unless we distribute in a timely manner an amount at least equal to the sum of (1) 98% of our ordinary income for each calendar year, (2) 98.2% of our capital gain net income for the one-year period ending October 31 in that calendar year and (3) any income realized, but not distributed, and on which we paid no federal income tax, in preceding years (the Excise Tax Avoidance Requirement).

6

In order to qualify as a RIC for federal income tax purposes, we must, among other things:

at all times during each taxable year, have in effect an election to be treated as a BDC under the 1940 Act;

derive in each taxable year at least 90% of our gross income from (a) dividends, interest, payments with respect to certain securities loans, gains from the sale of stock or other securities or currencies, or other income derived with respect to our business of investing in such stock, securities or currencies and (b) net income derived from an interest in a qualified publicly traded partnership; and

diversify our holdings so that at the end of each quarter of the taxable year:

at least 50% of the value of our assets consists of cash, cash equivalents, U.S. government securities, securities of other RICs, and other securities if such other securities of any one issuer do not represent more than 5% of the value of our assets or more than 10% of the outstanding voting securities of the issuer; and

no more than 25% of the value of our assets is invested in (i) the securities, other than U.S. government securities or securities of other RICs, of one issuer, (ii) the securities of two or more issuers that are controlled, as determined under applicable tax rules, by us and that are engaged in the same or similar or related trades or businesses or (iii) the securities of one or more qualified publicly traded partnerships.

The Regulated Investment Company Modernization Act of 2010, which was generally effective for 2011 and subsequent tax years, provides some relief from RIC disqualification due to failures of the income and asset diversification requirements, although there may be additional taxes due in such cases.

We may be required to recognize taxable income in circumstances in which we do not receive cash. For example, if we hold debt obligations that are treated under applicable tax rules as having original issue discount (such as debt instruments with payment-in-kind (PIK) interest or, in certain cases, increasing interest rates or debt instruments issued with warrants), we must include in income each year a portion of the original issue discount that accrues over the life of the obligation, regardless of whether cash representing such income is received by us in the same taxable year. Because any original issue discount accrued will be included in our investment company taxable income for the year of accrual, we may be required to make a distribution to our stockholders in order to satisfy the Annual Distribution Requirement, even though we will not have received any corresponding cash amount.

Because we may use debt financing, we will be subject to certain asset coverage ratio requirements under the 1940 Act and financial covenants under loan and credit agreements that could, under certain circumstances, restrict us from making distributions necessary to satisfy the Annual Distribution Requirement. If we are unable to obtain cash from other sources or are otherwise limited in our ability to make distributions, we could fail to qualify for RIC tax treatment and thus become subject to corporate-level income tax.

Certain of our investment practices may be subject to special and complex U.S. federal income tax provisions that may, among other things: (i) disallow, suspend or otherwise limit the allowance of certain losses or deductions; (ii) convert lower taxed long-term capital gain into higher taxed short-term capital gain or ordinary income; (iii) convert an ordinary loss or a deduction into a capital loss (the deductibility of which is more limited); (iv) cause us to recognize income or gain without a corresponding receipt of cash; (v) adversely affect the time as to when a purchase or sale of securities is deemed to occur; (vi) adversely alter the characterization of certain complex financial transactions; and (vii) produce income that will not be qualifying income for purposes of the 90% gross income test described above. We will monitor our transactions and may make certain tax elections in order to mitigate the potential adverse effect of these provisions.

Gain or loss realized by us from the sale or exchange of warrants acquired by us as well as any loss attributable to the lapse of such warrants generally will be treated as capital gain or loss. The treatment of such

Table of Contents 12

7

gain or loss as long-term or short-term will depend on how long we held a particular warrant. Upon the exercise of a warrant acquired by us, our tax basis in the stock purchased under the warrant will equal the sum of the amount paid for the warrant plus the strike price paid on the exercise of the warrant. Except as set forth in Failure to Qualify as a Regulated Investment Company, the remainder of this discussion assumes we will qualify as a RIC for each taxable year.

Failure to Qualify as a Regulated Investment Company

If we were unable to qualify for treatment as a RIC, we would be subject to tax on all of our taxable income at regular corporate rates. We would not be able to deduct distributions to stockholders, nor would they be required to be made. Such distributions would be taxable to our stockholders as dividends and, provided certain holding period and other requirements were met, could qualify for treatment as qualified dividend income in the hands of non-corporate stockholders (and thus eligible for the same lower maximum tax rate applicable to long-term capital gains) to the extent of our current and accumulated earnings and profits. Subject to certain limitations under the Code, corporate shareholders would be eligible for the dividends received deduction. Distributions in excess of our current and accumulated earnings and profits would be treated first as a return of capital to the extent of the stockholder s tax basis, and any remaining distributions would be treated as a capital gain. To re-qualify as a RIC in a subsequent taxable year, we would be required to satisfy the RIC qualification requirements for that year and dispose of any earnings and profits from any year in which we failed to qualify as a RIC. Subject to a limited exception applicable to RICs that qualified as such under Subchapter M of the Code for at least one year prior to disqualification and that re-qualify as a RIC no later than the second year following the non-qualifying year, we could be subject to tax on any unrealized net built-in gains in the assets held by us during the period in which we failed to qualify as a RIC that are recognized within the subsequent 10 years, unless we made a special election to pay corporate-level tax on such built-in gain at the time of our requalification as a RIC.

Investment Advisory Fees

Pursuant to an investment advisory and management agreement (the Investment Advisory and Management Agreement), we have agreed to pay Solar Capital Partners a fee for investment advisory and management services consisting of two components a base management fee and an incentive fee.

The base management fee is calculated at an annual rate of 1.00% of our gross assets. For services rendered under the Investment Advisory and Management Agreement, the base management fee is payable quarterly in arrears. The base management fee is calculated based on the average value of our gross assets at the end of the two most recently completed calendar quarters, and appropriately adjusted for any share issuances or repurchases during the current calendar quarter. Base management fees for any partial month or quarter will be appropriately pro-rated.

The incentive fee has two parts, as follows: one is calculated and payable quarterly in arrears based on our pre-incentive fee net investment income for the immediately preceding calendar quarter. For this purpose, pre-incentive fee net investment income means interest income, dividend income and any other income (including any other fees (other than fees for providing managerial assistance), such as commitment, origination, structuring, diligence and consulting fees or other fees that we receive from portfolio companies) accrued during the calendar quarter, minus our operating expenses for the quarter (including the base management fee, expenses payable under the Administration Agreement to Solar Capital Management, and any interest expense and dividends paid on any issued and outstanding preferred stock, but excluding the incentive fee). Pre-incentive fee net investment income includes, in the case of investments with a deferred interest feature (such as original issue discount, debt instruments with pay in kind interest and zero coupon securities), accrued income that we have not yet received in cash. Pre-incentive fee net investment income does not include any realized capital gains, computed net of all realized capital losses or unrealized capital appreciation or depreciation. Pre-incentive fee net investment income, expressed as a rate of return on the value of our net assets at the end of the immediately preceding calendar quarter, is compared to a hurdle of 1.75% per quarter (7.00% annualized). Our net investment

income used to calculate this part of the incentive fee is also included in the amount of our gross assets used to calculate the 1.00% base management fee. We pay Solar Capital Partners an incentive fee with respect to our pre-incentive fee net investment income in each calendar quarter as follows:

no incentive fee in any calendar quarter in which our pre-incentive fee net investment income does not exceed the hurdle of 1.75%;

50% of our pre-incentive fee net investment income with respect to that portion of such pre-incentive fee net investment income, if any, that exceeds the hurdle but is less than 2.9167% in any calendar quarter (11.67% annualized). We refer to this portion of our pre-incentive fee net investment income (which exceeds the hurdle but is less than 2.9167%) as the catch-up. The catch-up is meant to provide our investment adviser with 20% of our pre-incentive fee net investment income as if a hurdle did not apply if this net investment income exceeds 2.9167% in any calendar quarter; and

20% of the amount of our pre-incentive fee net investment income, if any, that exceeds 2.9167% in any calendar quarter (11.67% annualized) is payable to Solar Capital Partners (once the hurdle is reached and the catch-up is achieved, 20% of all pre-incentive fee investment income thereafter is allocated to Solar Capital Partners).

The following is a graphical representation of the calculation of the income-related portion of the incentive fee:

Pre-incentive fee net investment income

(expressed as a percentage of the value of net assets)

Percentage of pre-incentive fee net investment income

allocated to Solar Capital Partners

These calculations are appropriately pro-rated for any period of less than three months and adjusted for any share issuances or repurchases during the relevant quarter. You should be aware that a rise in the general level of interest rates can be expected to lead to higher interest rates applicable to our debt investments. Accordingly, an increase in interest rates would make it easier for us to meet or exceed the incentive fee hurdle rate and may result in a substantial increase of the amount of incentive fees payable to our investment adviser with respect to pre-incentive fee net investment income.

The second part of the incentive fee is determined and payable in arrears as of the end of each calendar year (or upon termination of the Investment Advisory and Management Agreement, as of the termination date), and equals 20% of our realized capital gains, if any, on a cumulative basis from inception through the end of each calendar year, computed net of all realized capital losses and unrealized capital depreciation on a cumulative basis, less the aggregate amount of any previously paid capital gain incentive fees with respect to each of the investments in our portfolio.

Examples of Quarterly Incentive Fee Calculation

Example 1: Income Related Portion of Incentive Fee (*):

Alternative 1:

Assumptions

Investment income (including interest, dividends, fees, etc.) = 1.25%

Hurdle rate (1) = 1.75%

Management fee (2) = 0.25%

Other expenses (legal, accounting, custodian, transfer agent, etc.) (3) = 0.20%

Pre-incentive fee net investment income

(investment income (management fee + other expenses)) = 0.80%

Pre-incentive net investment income does not exceed hurdle rate, therefore there is no incentive fee.

Alternative 2:

Assumptions

Investment income (including interest, dividends, fees, etc.) = 2.70%

Hurdle rate (1) = 1.75%

Management fee (2) = 0.50%

Other expenses (legal, accounting, custodian, transfer agent, etc.) (3) = 0.20%

Pre-incentive fee net investment income

(investment income (management fee + other expenses)) = 2.25%

Incentive fee = $50\% \times \text{pre-incentive}$ fee net investment income, subject to the catch-up (4)

 $=50\% \times (2.25\% \quad 1.75\%)$

=0.25%

10

Alternative 3:

Assumptions

Investment income (including interest, dividends, fees, etc.) = 4.00%

Hurdle rate (1) = 1.75%

Management fee (2) = 0.25%

Other expenses (legal, accounting, custodian, transfer agent, etc.) (3) = 0.20%

Pre-incentive fee net investment income

```
(investment income (management fee + other expenses)) = 3.55%
```

Incentive fee = $20\% \times \text{pre-incentive fee}$ net investment income, subject to catch-up (4)

Incentive fee = $50\% \times \text{catch-up} + (20\% \times (\text{pre-incentive fee net investment income} 2.9167\%))$

Catch-up = 2.9167% 1.75%

= 1.1667%

Incentive fee = $(50\% \times 1.1667\%) + (20\% \times (3.55\% 2.9167\%))$

- $= 0.58334\% + (20\% \times 0.6333\%)$
- = 0.58334% + 0.12667%
- = 0.71001%
- (*) The hypothetical amount of pre-incentive fee net investment income shown is based on a percentage of total net assets.
- (1) Represents 7% annualized hurdle rate.
- (2) Represents 1% annualized management fee.
- (3) Excludes organizational and offering expenses.
- (4) The catch-up provision is intended to provide our investment adviser with an incentive fee of approximately 20% on all of our pre-incentive fee net investment income as if a hurdle rate did not apply when our net investment income exceeds 2.9167% in any calendar quarter.

Example 2: Capital Gains Portion of Incentive Fee:

Alternative 1:

Assumptions

Year 1: \$20 million investment made in Company A (Investment A), and \$30 million investment made in Company B (Investment B)

Year 2: Investment A sold for \$50 million and fair market value (FMV) of Investment B determined to be \$32 million

Year 3: FMV of Investment B determined to be \$25 million

Year 4: Investment B sold for \$31 million

11

TO 1	• . 1		. •	c	. 1		. •	c	1 1	1
The	canital	gains	portion	ΩŤ	the	incen	TIVE	tee	would	he:
1110	cupitui	Samo	portion	$\mathbf{o}_{\mathbf{i}}$	uic	HICCH	11 1 0	100	Would	UU.

Year 1: None

Year 2: Capital gains incentive fee of \$6 million (\$30 million realized capital gains on sale of Investment A multiplied by 20%)

Year 3: None

\$5 million cumulative fee (20% multiplied by \$25 million (\$30 million cumulative capital gains less \$5 million cumulative capital depreciation)) less \$6 million (previous capital gains fee paid in Year 2)

Year 4: Capital gains incentive fee of \$200,000

\$6.2 million cumulative fee (\$31 million cumulative realized capital gains multiplied by 20%) less \$6 million (previous capital gains fee paid in Year 2)

Alternative 2:

Assumptions

Year 1: \$20 million investment made in Company A (Investment A), \$30 million investment made in Company B (Investment B) and \$25 million investment made in Company C (Investment C)

Year 2: Investment A sold for \$50 million, FMV of Investment B determined to be \$25 million and FMV of Investment C determined to be \$25 million

Year 3: FMV of Investment B determined to be \$27 million and Investment C sold for \$30 million

Year 4: FMV of Investment B determined to be \$24 million

Year 5: Investment B sold for \$20 million

The capital gains incentive fee, if any, would be:

Year 1: None

Year 2: \$5 million capital gains incentive fee

20% multiplied by \$25 million (\$30 million realized capital gains on sale of Investment A less \$5 million unrealized capital depreciation on Investment B)

Year 3: \$1.4 million capital gains incentive fee⁽¹⁾

\$6.4 million cumulative fee (20% multiplied by \$32 million (\$35 million cumulative realized capital gains less \$3 million unrealized capital depreciation)) less \$5 million (previous capital gains fee paid in Year 2)

Year 4: None

Year 5: None

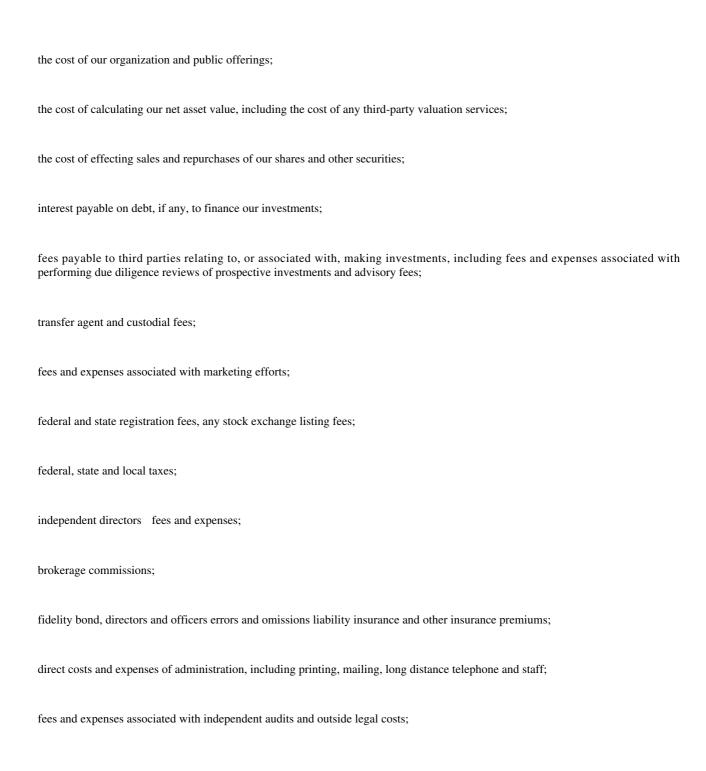
\$5 million cumulative fee (20% multiplied by \$25 million (cumulative realized capital gains of \$35 million less realized capital losses of \$10 million)) less \$6.4 million (previous cumulative capital gains fee paid in Year 2 and Year 3)

(1) As illustrated in Year 3 of Alternative 1 above, if Solar Senior Capital were to be wound up on a date other than December 31 of any year, Solar Senior Capital may have paid aggregate capital gain incentive fees that are more than the amount of such fees that would be payable if Solar Senior Capital had been wound up on December 31 of such year.

12

Payment of Our Expenses

All investment professionals of the investment adviser and their respective staffs, when and to the extent engaged in providing investment advisory and management services, and the compensation and routine overhead expenses of such personnel allocable to such services, are provided and paid for by Solar Capital Partners. We bear all other costs and expenses of our operations and transactions, including (without limitation):



costs associated with our reporting and compliance obligations under the 1940 Act and applicable federal and state securities laws; and

all other expenses incurred by either Solar Capital Management or us in connection with administering our business, including payments under the Administration Agreement that will be based upon our allocable portion of overhead and other expenses incurred by Solar Capital Management in performing its obligations under the Administration Agreement, including rent, the fees and expenses associated with performing compliance functions, and our allocable portion of the costs of compensation and related expenses of our chief compliance officer and our chief financial officer and any administrative support staff.

Investments

Solar Senior Capital seeks to create a diverse portfolio of senior loans by investing approximately \$5 million to \$30 million of capital, on average, in the securities of leveraged companies, including middle-market companies. We may also invest in debt of public companies that are thinly traded. Under normal market conditions, at least 80% of the value of our net assets (including the amount of any borrowings for investment purposes) will be invested in senior loans.

Senior loans typically pay interest at rates which are determined periodically on the basis of a floating base lending rate, primarily LIBOR, plus a premium. Senior loans in which we invest are typically made to U.S. and, to a limited extent, non-U.S. corporations, partnerships and other business entities which operate in various

13

industries and geographical regions. Senior loans typically are rated below investment grade. Securities rated below investment grade are often referred to as leveraged loans, high yield or junk securities, and may be considered high risk compared to debt instruments that are rated abo investment grade. Senior secured loans, however are generally less risky than subordinated debt, bearing lower leverage and higher recovery statistics.

In addition to senior secured loans, we may invest a portion of our portfolio in opportunistic investments, which are not our primary focus, but are intended to enhance our returns to stockholders. These investments may include similar direct investments in public companies that are not thinly traded and securities of leveraged companies located in select countries outside of the United States. We may invest up to 30% of our total assets in such opportunistic investments, including senior loans issued by non-U.S. issuers, subject to compliance with our regulatory obligations as a BDC under the 1940 Act. See Regulation as a Business Development Company.

We currently borrow funds under our Credit Facility and may borrow additional funds to make investments. As a result, we are exposed to the risks of leverage, which may be considered a speculative investment technique. The use of leverage magnifies the potential for loss on amounts invested and therefore increases the risks associated with investing in our securities. In addition, the costs associated with our borrowings, including any increase in management fees payable to our investment adviser, Solar Capital Partners, will be borne by our common stockholders.

Additionally, we may in the future seek to securitize our loans to generate cash for funding new investments. To securitize loans, we may create a wholly owned subsidiary and contribute a pool of loans to the subsidiary. This could include the sale of interests in the subsidiary on a non-recourse basis to purchasers who we would expect to be willing to accept a lower interest rate to invest in investment grade loan pools, and we would retain a portion of the equity in the securitized pool of loans.

Moreover, we may acquire investments in the secondary market and, in analyzing such investments, we expect to employ a similar analytical process as we use for our primary investments.

We may utilize instruments such as forward contracts, currency options and interest rate swaps, caps, collars and floors to seek to hedge against fluctuations in the relative values of our portfolio positions from changes in currency exchange rates and market interest rates. Hedging against a decline in the values of our portfolio positions does not eliminate the possibility of fluctuations in the values of such positions or prevent losses if the values of such positions decline. However, such hedging can establish other positions designed to gain from those same developments, thereby offsetting the decline in the value of such portfolio positions. Such hedging transactions may also limit the opportunity for gain if the values of the underlying portfolio positions should increase. It may not be possible to hedge against an exchange rate or interest rate fluctuation that is so generally anticipated that we are not able to enter into a hedging transaction at an acceptable price. Moreover, for a variety of reasons, we may not seek to establish a perfect correlation between such hedging instruments and the portfolio holdings being hedged. Any such imperfect correlation may prevent us from achieving the intended hedge and expose us to risk of loss. In addition, it may not be possible to hedge partially, fully or perfectly against currency fluctuations affecting the value of securities denominated in non-U.S. currencies because the value of those securities is likely to fluctuate as a result of factors not related to currency fluctuations.

Our principal focus is to provide senior secured loans, including first lien, uni-tranche and second lien loans, to private middle-market companies in a variety of industries. We generally seek to target companies that generate positive cash flows. We generally seek to invest in companies from the broad variety of industries in which our investment adviser has direct expertise.

14

The following is a representative list of the industries in which we may invest:

Aerospace & Defense Air Freight & Logistics

Automobiles

Asset Management & Custody Banks

Building Products

Chemicals

Commercial Services & Supplies Communications Equipment

Construction & Engineering

Consumer Finance

Containers & Packaging

Distributors

Diversified Consumer Services Diversified Financial Services

Diversified Real Estate Activities

Diversified Telecommunications Services

Education Services

Food Products

Footwear

Health Care Equipment & Supplies

Health Care Services Health Care Technology Hotels, Restaurants & Leisure **Industrial Conglomerates**

Insurance

Internet Software & Services

IT Services

Leisure Equipment & Products

Machinery Media

Multiline Retail

Paper & Forest Products Personal Products **Professional Services**

Research & Consulting Services

Software Specialty Retail

Textiles, Apparel & Luxury Goods

We may also invest in other industries if we are presented with attractive opportunities.

We may invest, to the extent permitted by law, in the securities and instruments of other investment companies, including private funds. We may also co-invest on a concurrent basis with affiliates of ours, subject to compliance with applicable regulations and our allocation procedures. Certain types of negotiated co-investments may be made only if we receive an order from the SEC permitting us to do so. There can be no assurance that any such order will be obtained.

At December 31, 2013, our portfolio consisted of 36 portfolio companies and was invested 89% in senior secured loans, 3% in unsecured loans and 8% in common equity, in each case, measured at fair value. We expect that our portfolio will continue to include primarily senior secured loans.

While our primary investment objective is to generate current income through investments in U.S. senior secured loans, and we may also invest a portion of the portfolio in opportunistic investments, including foreign securities.

Listed below are our top ten portfolio companies and industries based on their fair value and represented as a percentage of total assets as of December 31, 2013 and 2012:

15

TOP TEN PORTFOLIO COMPANIES AND INDUSTRIES AS OF DECEMBER 31, 2013

Portfolio Company	% of Total Assets
Gemino Senior Secured Healthcare LLC	12.7%
Fulton Holdings Corp.	5.5%
AmeriQual Group, LLC	4.4%
Confie Seguros Holding II Co.	4.3%
Attachmate Corporation	3.9%
Trident USA Health Services	3.7%
ABG Intermediate Holdings 2 LLC (Authentic Brands)	3.7%
Securus Technologies, Inc.	3.6%
Hearthside Food Solutions	3.6%
Shield Finance Co. SARL	3.6%

Industry	% of Total Assets
Diversified Financial Services	14.1%
Specialty Retail	10.7%
Food Products	8.0%
Software	7.6%
Professional Services	7.5%
Insurance	6.9%
Health Care Services	6.2%
Communications Equipment	4.7%
Textiles, Apparel & Luxury Goods	3.7%
IT Services	3.6%

TOP TEN PORTFOLIO COMPANIES AND INDUSTRIES AS OF DECEMBER 31, 2012

	% of Total
Portfolio Company	Assets
KIK Custom Products	6.8%
AmeriQual Group, LLC	5.8%
Attachmate Corporation	5.4%
Hearthside Food Solutions	4.6%
Shield Finance Co. SARL	4.6%
TriNet HR Corporation	4.6%
National Vision, Inc.	4.6%
Confie Seguros Holding II Co.	4.5%
SLT Environmental Inc.	4.5%
Things Remembered, Inc.	4.1%

Industry	% of Total Assets
Food Products	14.3%
Specialty Retail	10.9%
Software	9.9%
Insurance	9.5%
Chemicals, Plastics & Rubber	8.7%
Diversified/Conglomerate Service	6.8%
Aerospace & Defense	5.9%

Personal & Nondurable Consumer Products	5.2%
IT Services	4.6%
Professional Services	4.6%

Listed below is the geographic breakdown of the portfolio based on fair value as of December 31, 2013 and 2012:

	% of Portfolio
Geographic Region	at December 31, 2013
United States	96.3%
Western Europe	3.7%

100.0%

	% of Portfolio
Geographic Region	at December 31, 2012
United States	95.3%
Western Europe	4.7%

100.0%

Investment Selection Process

Solar Capital Partners is committed to and utilizes a value-oriented investment philosophy with a focus on the preservation of capital and a commitment to managing downside exposure.

Portfolio Company Characteristics

We have identified several criteria that we believe are important in identifying and investing in prospective portfolio companies. These criteria provide general guidelines for our investment decisions; however, not all of these criteria will be met by each prospective portfolio company in which we choose to invest.

Stable Earnings and Strong Free Cash Flow. We seek to invest in companies who have demonstrated stable earnings through economic cycles. We target companies that can de-lever through consistent generation of cash flows rather than relying solely on growth to service and repay our loans.

Value Orientation. Our investment philosophy places a premium on fundamental analysis from an investor s perspective and has a distinct value orientation. We intend to focus on companies in which we can invest at relatively low multiples of operating cash flow and that are profitable at the time of investment on an operating cash flow basis.

Value of Assets. The prospective value of the assets, if any, that collateralizes the loans in which we invest, will be an important factor in our credit analysis. Our analysis emphasizes both tangible assets, such as accounts receivable, inventory, equipment and real estate, and intangible assets, such as intellectual property, customer lists, networks and databases. In some of our senior loan transactions, the portfolio company s fundings may be derived from a borrowing base determined by the value of such company s assets.

Strong Competitive Position in Industry. We seek to invest in target companies that have developed leading market positions within their respective markets and are well positioned to capitalize on growth opportunities. We seek companies that demonstrate significant competitive advantages versus their competitors, which we believe should help to protect their market position and profitability.

Diversified Customer and Supplier Base. We seek to invest in businesses that have a diversified customer and supplier base. We believe that companies with a diversified customer and supplier base are generally better able to endure economic downturns, industry consolidation, changing business preferences and other factors that may negatively impact their customers, suppliers and competitors.

Exit Strategy. We seek to predominantly invest in companies which provide multiple alternatives for an eventual exit. We look for opportunities that provide an exit typically within three years of the initial capital commitment.

17

We generally seek companies that we believe will provide a steady stream of cash flow to repay our loans and reinvest in their respective businesses. We believe that such internally generated cash flow, leading to the payment of interest on, and the repayment of the principal of, our investments in portfolio companies represents a key means by which we will be able to exit from our investments over time.

In addition, we also seek to invest in companies whose business models or expected future cash flows offer attractive exit possibilities. These companies include candidates for strategic acquisition by other industry participants and companies that may repay our investments through an initial public offering of common stock or another capital market transaction. We generally underwrite our investments on a hold-to-maturity basis, but expensive capital is often repaid prior to stated maturity.

Experienced and Committed Management. We generally require that portfolio companies have an experienced management team. We plan to also require portfolio companies have in place proper incentives to induce management to succeed and to act in concert with our interests as investors, including having significant equity interests.

Strong Sponsorship. We generally aim to invest alongside other sophisticated investors. We typically seek to partner with successful financial sponsors who have historically generated high returns. We believe that investing in these sponsors portfolio companies enables us to benefit from their direct involvement and due diligence.

The illustration below provides Solar Senior Capital starget portfolio companies and the targeted size of its investment in a company s capital structure:

(1) Investment size may vary proportionally as the size of the capital base changes.

Solar Senior Capital s senior investment team works in concert with sponsors to proactively manage investment opportunities by acting as a partner throughout the investment process. We actively focus on the middle-market financial sponsor community, with a particular focus on the upper-end of the middle-market (sponsors with equity funds of \$800 million to \$3 billion). We favor such sponsors because they typically:

buy larger companies with strong business franchises;

18

invest significant amounts of equity in their portfolio companies;
value flexibility and creativity in structuring their transactions;
possess longer track records over multiple investment funds;
have deep management experience and resources;
have better ability to withstand downturns; and
possess the ability to support portfolio companies with additional capital. We divide our coverage of these sponsors among our investment professionals, who are responsible for day-to-day interaction with financial sponsors. We take a proactive approach, provide quick feedback, deliver on commitments, and are constructive throughout the life cycle of an investment.
Due Diligence
Our private equity approach to credit investing typically incorporates extensive in-depth due diligence often alongside the private equity sponsor. In conducting due diligence, we will use publicly available information as well as information from relationships with former and current management teams, consultants, competitors and investment bankers. We believe that our due diligence methodology allows us to screen a high volume of potential investment opportunities on a consistent and thorough basis.
Our due diligence typically includes:
review of historical and prospective financial information;
review and valuation of assets;
research relating to the company s management, industry, markets, products and services and competitors;
on-site visits;
discussions with management, employees, customers or vendors of the potential portfolio company;
review of senior loan documents; and
background investigations.

background investigations.

We also expect to evaluate the private equity sponsor making the investment. Further, due to Solar Capital Partners considerable repeat business with sponsors, we have direct experience with the management teams of many sponsors. A private equity sponsor is typically the controlling

shareholder upon completion of an investment and as such is considered critical to the success of the investment. The equity sponsor is evaluated along several key criteria, including:

investment track record;

industry experience;

capacity and willingness to provide additional financial support to the company through additional capital contributions, if necessary; and

reference checks.

Throughout the due diligence process, a deal team is in constant dialogue with the management team of the company in which we are considering to invest to ensure that any concerns are addressed as early as possible through the process and that unsuitable investments are filtered out before considerable time has been invested.

19

Upon the completion of due diligence and a decision to proceed with an investment in a company, the investment professionals leading the investment present the investment opportunity to Solar Capital Partners investment committee, which then determine whether to pursue the potential investment. Additional due diligence with respect to any investment may be conducted on our behalf by attorneys and independent accountants prior to the closing of the investment, as well as other outside advisers, as appropriate.

The Investment Committee

All new investments are required to be approved by a consensus of the investment committee of Solar Capital Partners, which is led by Messrs. Gross and Spohler. The members of Solar Capital Partners investment committee receive no compensation from us. Such members may be employees or partners of Solar Capital Partners and may receive compensation or profit distributions from Solar Capital Partners.

Investment Structure

Once we determine that a prospective portfolio company is suitable for investment, we will work with the management of that company and its other capital providers, including senior, junior and equity capital providers, to structure an investment. We negotiate among these parties to agree on how our investment is expected to perform relative to the other capital in the portfolio company s capital structure.

We seek to invest in portfolio companies primarily in the form of senior loans. These senior loans typically have current cash pay interest with some amortization of principal. Interest is typically paid on a floating rate basis, often with a floor on the LIBOR rate. We generally seek to obtain security interests in the assets of our portfolio companies that serve as collateral in support of the repayment of these loans. This collateral may take the form of first or second priority liens on the assets of a portfolio company.

Typically, we expect that our senior loans will have final maturities of four to seven years. However, we also expect that our portfolio companies often may repay these loans early, generally within three years from the date of initial investment.

We seek to tailor the terms of the investment to the facts and circumstances of the transaction and the prospective portfolio company, negotiating a structure that protects our rights and manages our risk while creating incentives for the portfolio company to achieve its business plan and improve its profitability. We seek to limit the downside potential of our investments by negotiating covenants in connection with our investments that afford our portfolio companies as much flexibility in managing their businesses as possible, consistent with preservation of our capital. Such restrictions may include affirmative and negative covenants, default penalties, lien protection, change of control provisions and board rights, including either observation or participation rights.

We typically seek to hold most of our investments to maturity or repayment, but have the ability to sell our investments earlier.

Managerial assistance

As a business development company, we offer, and must provide upon request, managerial assistance to our portfolio companies. This assistance could involve, among other things, monitoring the operations of our portfolio companies, participating in board and management meetings, consulting with and advising officers of portfolio companies and providing other organizational and financial guidance. We may receive fees for these services.

20

Ongoing Relationships with Portfolio Companies

Solar Capital Partners monitors our portfolio companies on an ongoing basis. Solar Capital Partners monitors the financial trends of each portfolio company to determine if it is meeting its business plan and to assess the appropriate course of action for each company.

Solar Capital Partners has several methods of evaluating and monitoring the performance and fair value of our investments, which include the following:

Assessment of success in adhering to each portfolio company s business plan and compliance with covenants;

Periodic and regular contact with portfolio company management and, if appropriate, the financial or strategic sponsor, to discuss financial position, requirements and accomplishments;

Comparisons to other Solar Capital and Solar Senior Capital portfolio companies in the industry, if any; and

Review of monthly and quarterly financial statements, asset valuations, and financial projections for portfolio companies. In addition to various risk management and monitoring tools, Solar Capital Partners also uses an investment rating system to characterize and monitor our expected level of returns on each investment in our portfolio.

We use an investment rating scale of 1 to 4. The following is a description of the conditions associated with each investment rating:

Investment

Rating	Summary Description
1	Involves the least amount of risk in our portfolio, the portfolio company is performing above expectations, and the trends and risk factors are generally favorable (including a potential exit)
2	Risk that is similar to the risk at the time of origination, the portfolio company is performing as expected, and the risk factors are neutral to favorable; all new investments are initially assessed a grade of 2
3	The portfolio company is performing below expectations, may be out of compliance with debt covenants, and requires procedures for closer monitoring
4	The investment is performing well below expectations and is not anticipated to be repaid in full

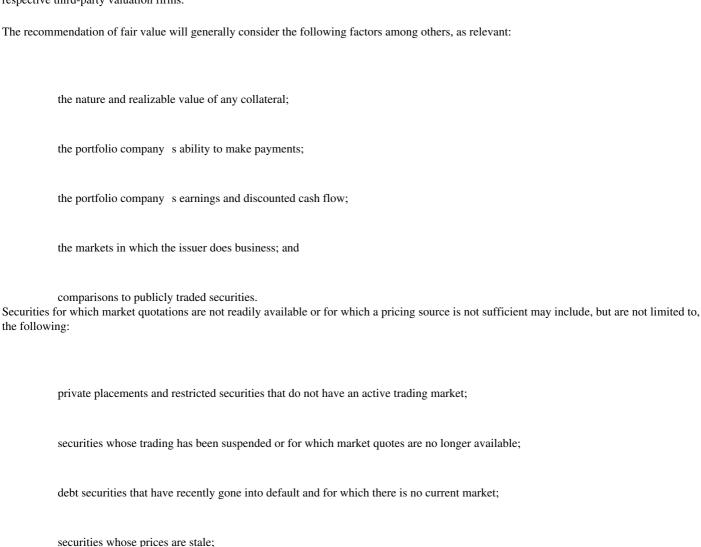
Solar Capital Partners monitors and, when appropriate, changes the investment ratings assigned to each investment in our portfolio. As of December 31, 2013, the weighted average investment rating on the fair market value of our portfolio was 2. In connection with our valuation process, Solar Capital Partners reviews these investment ratings on a quarterly basis.

Valuation Procedures

We conduct the valuation of our assets, pursuant to which our net asset value shall be determined, at all times consistent with U.S. generally accepted accounting principles (GAAP) and the 1940 Act and generally value our assets (and certain liabilities) on a quarterly basis, or more frequently if required. Our valuation procedures are set forth in more detail below:

Securities for which market quotations are readily available on an exchange shall be valued at the closing price on the day of valuation. We may also obtain quotes with respect to certain of our investments from pricing services or brokers or dealers in order to value assets. When doing so, we determine whether the quote obtained is sufficient according to GAAP to determine the fair value of the security. If determined adequate, we use the quote obtained.

Securities for which reliable market quotations are not readily available or for which the pricing source does not provide a valuation or methodology that, in the judgment of our investment adviser or board of directors, does not represent fair value, shall each be valued as follows: (i) each portfolio company or investment is initially valued by the investment professionals responsible for the portfolio investment; (ii) preliminary valuation conclusions are documented and discussed with our senior management; (iii) independent third-party valuation firms engaged by, or on behalf of, the board of directors will conduct independent appraisals and review management s preliminary valuations and make their own assessment for (a) each portfolio investment that, when taken together with all other investments in the same portfolio company, exceeds 10% of our total assets, plus available borrowings, as of the end of the most recently completed fiscal quarter, and (b) each portfolio investment that is presently in default; (iv) the board of directors will discuss valuations and determine the fair value of each investment in our portfolio in good faith based on the input of the investment adviser and, where appropriate, the respective third-party valuation firms.



securities that the investment adviser believes were priced incorrectly.

securities affected by significant events; and

Determination of fair value involves subjective judgments and estimates. Accordingly, the notes to our consolidated financial statements express the uncertainty with respect to the possible effect of such valuations, and any change in such valuations, on our consolidated financial statements.

Competition

Our primary competitors provide financing to middle-market companies and include other business development companies, commercial and investment banks, commercial financing companies and, to the extent they provide an alternative form of financing, private equity funds. Additionally, alternative investment vehicles, such as hedge funds, frequently invest in middle-market companies. As a result, competition for investment opportunities at middle-market companies can be intense. However, we continue to believe that there has been a reduction in the amount of debt capital available since the downturn in the credit markets, which began in mid-2007, and that this has resulted in a less competitive environment for making new investments. While many middle-market companies were previously able to raise senior debt financing through traditional large financial institutions, we believe this approach to financing remains more difficult with the implementation of U.S. and international financial reforms, such as Basel 3, limits the capacity of large financial institutions to hold non-investment grade leveraged loans on their balance sheets. We continue to believe that many of these financial institutions have de-emphasized their service and product offerings to middle-market companies in particular.

Many of our competitors are substantially larger and have considerably greater financial, technical and marketing resources than we do. For example, some competitors may have a lower cost of funds and access to funding sources that are not available to us. In addition, some of our competitors may have higher risk tolerances or different risk assessments, which could allow them to consider a wider variety of investments and establish more relationships than us. Furthermore, many of our competitors are not subject to the regulatory restrictions that the 1940 Act imposes on us as a business development company. We use the industry information available to Messrs. Gross and Spohler and the other investment professionals of Solar Capital Partners to assess investment risks and determine appropriate pricing for our investments in portfolio companies. In addition, we believe that the relationships of Messrs. Gross and Spohler and the other investment professionals of our investment adviser enable us to learn about, and compete effectively for, financing opportunities with attractive leveraged companies in the industries in which we seek to invest.

Staffing

We do not currently have any employees. Mr. Gross, our chairman and chief executive officer, and Mr. Spohler, our chief operating officer, currently serve as managing members of our investment adviser, Solar Capital Partners, and Brian Gerson currently serves as a partner. Richard Peteka, our chief financial officer and corporate secretary, is an employee of Solar Capital Management, and performs his functions as chief financial officer under the terms of our Administration Agreement. Guy Talarico, our chief compliance officer, is the chief executive officer of Alaric Compliance Services, LLC, and performs his functions as our chief compliance officer under the terms of an agreement between Solar Capital Management and Alaric Compliance Services, LLC. Solar Capital Management has retained Mr. Talarico and Alaric Compliance Services, LLC pursuant to its obligations under our Administration Agreement.

Our day-to-day investment operations are managed by Solar Capital Partners. Solar Capital Management is responsible for all other day-to-day operations. We will reimburse Solar Capital Management for the allocable portion of overhead and other expenses incurred by it in performing its obligations under the Administration Agreement, including rent, the fees and expenses associated with performing compliance functions, and the compensation of our chief compliance officer and chief financial officer and any administrative support staff.

Sarbanes-Oxley Act of 2002

The Sarbanes-Oxley Act of 2002 imposes a wide variety of regulatory requirements on publicly-held companies and their insiders. Many of these requirements affect us. For example:

Pursuant to Rule 13a-14 of the 1934 Act, our Chief Executive Officer and Chief Financial Officer must certify the accuracy of the consolidated financial statements contained in our periodic reports;

Pursuant to Item 307 of Regulation S-K, our periodic reports must disclose our conclusions about the effectiveness of our disclosure controls and procedures;

Pursuant to Rule 13a-15 of the 1934 Act, our management must prepare an annual report regarding its assessment of the effectiveness of internal controls over financial reporting and obtain an audit of the effectiveness of internal controls over financial reporting performed by our independent registered public accounting firm; and

Pursuant to Item 308 of Regulation S-K and Rule 13a-15 of the 1934 Act, our periodic reports must disclose whether there were significant changes in our internal controls or in other factors that could significantly affect these controls subsequent to the date of their evaluation, including any corrective actions with regard to significant deficiencies and material weaknesses.

The Sarbanes-Oxley Act requires us to review our current policies and procedures to determine whether we comply with the Sarbanes-Oxley Act and the regulations promulgated thereunder. We will continue to monitor our compliance with all regulations that are adopted under the Sarbanes-Oxley Act and will take actions necessary to ensure that we are in compliance therewith.

23

Available Information

You may read and copy any materials we file with the SEC at the SEC s Public Reference Room at 100 F Street, NE, Washington, DC 20549, on official business days during the hours of 10:00 am to 3:00 pm. You may obtain information on the operation of the Public Reference Room by calling the SEC at 1-800-SEC-0330. The SEC maintains an Internet site that contains reports, proxy and information statements, and other information regarding issuers that file electronically with the SEC. The address of that site is (http://www.sec.gov).

Our internet address is <u>www.solarseniorcap.com</u>. We make available free of charge on our website our annual report on Form 10-K, quarterly reports on Form 10-Q, current reports on Form 8-K and amendments to those reports as soon as reasonably practicable after we electronically file such material with, or furnish it to, the SEC. Information contained on our website is not incorporated by reference into this annual report on Form 10-K, and you should not consider information contained on our website to be part of this annual report on Form 10-K.

24

Item 1A. Risk Factors

An investment in our securities involves certain risks relating to our structure and investment objectives. The risks set forth below are not the only risks we face, and we face other risks which we have not yet identified, which we do not currently deem material or which are not yet predictable. If any of the following risks occur, our business, financial condition and results of operations could be materially adversely affected. In such case, our net asset value and the trading price of our common stock could decline, and you may lose all or part of your investment.

Risks Related to Our Investments

We operate in a highly competitive market for investment opportunities.

A number of entities compete with us to make the types of investments that we target in leveraged companies. We compete with other BDCs, public and private funds, commercial and investment banks, commercial financing companies and, to the extent they provide an alternative form of financing, private equity funds. Many of our competitors are substantially larger and have considerably greater financial, technical and marketing resources than we do. For example, some competitors may have a lower cost of funds and access to funding sources that are not available to us. In addition, some of our competitors may have higher risk tolerances or different risk assessments than we do, which could allow them to consider a wider variety of investments and establish more relationships than us. Furthermore, many of our potential competitors are not subject to the regulatory restrictions that the 1940 Act imposes on us. We cannot assure you that the competitive pressures we face will not have a material adverse effect on our business, financial condition and results of operations. Also, as a result of this competition, we may not be able to take advantage of attractive investment opportunities from time to time, and we can offer no assurance that we will be able to identify and make investments that are consistent with our investment objective.

We do not seek to compete primarily based on the interest rates we offer, and we believe that some of our competitors may make loans with interest rates that may be comparable to or lower than the rates we may offer. We may lose investment opportunities if we do not match our competitors pricing, terms and structure. However, if we match our competitors pricing, terms and structure, we may experience decreased net interest income and increased risk of credit loss.

Our investments are very risky and highly speculative.

We invest primarily in senior secured loans, including first lien, uni-tranche and second lien debt instruments, made to middle-market companies whose debt is rated below investment grade. Securities rated below investment grade are often referred to as leveraged loans, high yield or junk securities, and may be considered high risk compared to debt instruments that are rated above investment grade.

When we make a senior secured term loan investment in a portfolio company, we generally take a security interest in the available assets of the portfolio company, including the equity interests of its subsidiaries, which we expect to help mitigate the risk that we will not be repaid. However, there is a risk that the collateral securing our loans may decrease in value over time, may be difficult to sell in a timely manner, may be difficult to appraise and may fluctuate in value based upon the success of the business and market conditions, including as a result of the inability of the portfolio company to raise additional capital, and, in some circumstances, our lien could be subordinated to claims of other creditors. In addition, deterioration in a portfolio company s financial condition and prospects, including its inability to raise additional capital, may be accompanied by deterioration in the value of the collateral for the loan. Consequently, the fact that a loan is secured does not guarantee that we will receive principal and interest payments according to the loan s terms, or at all, or that we will be able to collect on the loan should we be forced to enforce our remedies.

In addition, investing in middle-market companies involves a number of significant risks, including:

these companies may have limited financial resources and may be unable to meet their obligations under their debt securities that we hold, which may be accompanied by a deterioration in the value of any collateral and a reduction in the likelihood of us realizing any guarantees we may have obtained in connection with our investment;

they typically have shorter operating histories, narrower product lines and smaller market shares than larger businesses, which tend to render them more vulnerable to competitors—actions and market conditions, as well as general economic downturns;

they are more likely to depend on the management talents and efforts of a small group of persons; therefore, the death, disability, resignation or termination of one or more of these persons could have a material adverse impact on our portfolio company and, in turn, on us;

they generally have less predictable operating results, may from time to time be parties to litigation, may be engaged in rapidly changing businesses with products subject to a substantial risk of obsolescence, and may require substantial additional capital to support their operations, finance expansion or maintain their competitive position. In addition, our executive officers, directors and our investment adviser may, in the ordinary course of business, be named as defendants in litigation arising from our investments in the portfolio companies; and

they may have difficulty accessing the capital markets to meet future capital needs, which may limit their ability to grow or to repay their outstanding indebtedness upon maturity.

The lack of liquidity in our investments may adversely affect our business.

We generally make investments in private companies. We invest and expect to continue investing in companies whose securities have no established trading market and whose securities are and will be subject to legal and other restrictions on resale or whose securities are and will be less liquid than are publicly-traded securities. The illiquidity of our investments may make it difficult for us to sell such investments if the need arises. In addition, if we are required to liquidate all or a portion of our portfolio quickly, we may realize significantly less than the value at which we have previously recorded our investments. As a result, we do not expect to achieve liquidity in our investments in the near-term. However, to maintain our qualification as a business development company and as a RIC, we may have to dispose of investments if we do not satisfy one or more of the applicable criteria under the respective regulatory frameworks. In addition, we may face other restrictions on our ability to liquidate an investment in a portfolio company to the extent that we have material non-public information regarding such portfolio company.

Our portfolio may be concentrated in a limited number of portfolio companies and industries, which will subject us to a risk of significant loss if any of these companies performs poorly or defaults on its obligations under any of its debt instruments or if there is a downturn in a particular industry.

Our portfolio may be concentrated in a limited number of portfolio companies and industries. Beyond the asset diversification requirements associated with our qualification as a RIC under Subchapter M of the Code, we do not have fixed guidelines for diversification, and while we are not targeting any specific industries, our investments may be concentrated in relatively few industries or portfolio companies. As a result, the aggregate returns we realize may be significantly adversely affected if a small number of investments perform poorly or if we need to write down the value of any one investment. Additionally, a downturn in any particular industry in which we are invested could also significantly impact the aggregate returns we realize.

Table of Contents

40

Our investments in securities rated below investment grade are speculative in nature and are subject to additional risk factors such as increased possibility of default, illiquidity of the security, and changes in value based on changes in interest rates.

The securities that we invest in are typically rated below investment grade. Securities rated below investment grade are often referred to as leveraged loans, high yield or junk securities, and may be considered high risk compared to debt instruments that are rated investment grade. High yield securities are regarded as having predominantly speculative characteristics with respect to the issuer s capacity to pay interest and repay principal in accordance with the terms of the obligations and involve major risk exposure to adverse conditions. In addition, high yield securities generally offer a higher current yield than that available from higher grade issues, but typically involve greater risk. These securities are especially sensitive to adverse changes in general economic conditions, to changes in the financial condition of their issuers and to price fluctuation in response to changes in interest rates. During periods of economic downturn or rising interest rates, issuers of below investment grade instruments may experience financial stress that could adversely affect their ability to make payments of principal and interest and increase the possibility of default. The secondary market for high yield securities may not be as liquid as the secondary market for more highly rated securities. In addition, some of our debt investments are not scheduled to fully amortize over their stated terms, which could cause us to suffer losses if the respective issuer of such debt investment is unable to refinance or repay their remaining indebtedness at maturity.

Capital markets have recently been in a period of disruption and instability. These market conditions have materially and adversely affected debt and equity capital markets in the United States and abroad, which may in the future have a negative impact on our business and operations.

The global capital markets have recently been in a period of disruption as evidenced by a lack of liquidity in the debt capital markets, significant write-offs in the financial services sector, the re-pricing of credit risk in the broadly syndicated credit market and the failure of certain major financial institutions. Despite actions of the United States federal government and foreign governments, these events contributed to worsening general economic conditions that materially and adversely impacted the broader financial and credit markets and reduced the availability of debt and equity capital for the market as a whole and financial services firms in particular.

These conditions could continue for a prolonged period of time or worsen in the future. While these conditions persist, we and other companies in the financial services sector may have to access, if available, alternative markets for debt and equity capital. Equity capital may be difficult to raise because, subject to some limited exceptions which apply to us, as a BDC we are generally not able to issue additional shares of our common stock at a price less than net asset value without first obtaining approval for such issuance from our stockholders and our independent directors. At our 2013 Annual Stockholders Meeting, our stockholders approved our ability to sell or otherwise issue shares of our common stock, not exceeding 25% of our then outstanding common stock immediately prior to each such offering, at a price or prices below the then current net asset value per share, in each case subject to the approval of our board of directors and compliance with the conditions set forth in the proxy statement pertaining thereto, during a period beginning on April 30, 2013 and expiring on the earlier of the one-year anniversary of the date of the 2013 Annual Stockholders Meeting and the date of our 2014 Annual Stockholders Meeting, which is expected to be held in May 2014. However, notwithstanding such stockholder approval, since our initial public offering on February 24, 2011, we have not sold any shares of our common stock at a price below our then current net asset value per share. Any offering of our common stock that requires stockholder approval must occur, if at all, within one year after receiving such stockholder approval. In addition, our ability to incur indebtedness (including by issued preferred stock) is limited by applicable regulations such that our asset coverage, as defined in the 1940 Act, must equal at least 200% immediately after each time we incur indebtedness. The debt capital that will be available, if at all, may be at a higher cost and on less favorable terms and conditions in the future. Any inability to raise capital could have a negative effect on our business, financial condition and results of operations.

The illiquidity of our investments may make it difficult for us to sell such investments if required. As a result, we may realize significantly less than the value at which we have recorded our investments. In addition, significant changes in the capital markets, including the recent extreme volatility and disruption, have had, and may in the future have, a negative effect on the valuations of our investments and on the potential for liquidity events involving our investments. An inability to raise capital, and any required sale of our investments for liquidity purposes, could have a material adverse impact on our business, financial condition or results of operations.

If we cannot obtain additional capital because of either regulatory or market price constraints, we could be forced to curtail or cease our new lending and investment activities, our net asset value could decrease and our level of distributions and liquidity could be affected adversely.

Our ability to secure additional financing and satisfy our financial obligations under indebtedness outstanding from time to time will depend upon our future operating performance, which is subject to the prevailing general economic and credit market conditions, including interest rate levels and the availability of credit generally, and financial, business and other factors, many of which are beyond our control. The prolonged continuation or worsening of current economic and capital market conditions could have a material adverse effect on our ability to secure financing on favorable terms, if at all.

If we are unable to obtain debt capital, then our equity investors will not benefit from the potential for increased returns on equity resulting from leverage to the extent that our investment strategy is successful and we may be limited in our ability to make new commitments or fundings to our portfolio companies.

Uncertainty about the financial stability of the United States and of several countries in the European Union (EU) could have a significant adverse effect on our business, results of operations and financial condition.

Due to federal budget deficit concerns, S&P downgraded the federal government s credit rating from AAA to AA+ for the first time in history on August 5, 2011. Further, Moody s and Fitch have warned that they may downgrade the federal government s credit rating. Further downgrades or warnings by S&P or other rating agencies, and the government s credit and deficit concerns in general, could cause interest rates and borrowing costs to rise, which may negatively impact both the perception of credit risk associated with our debt portfolio and our ability to access the debt markets on favorable terms. In addition, a decreased credit rating could create broader financial turmoil and uncertainty, which may weigh heavily on our financial performance and the value of our common stock.

In 2010, a financial crisis emerged in Europe, triggered by high budget deficits and rising direct and contingent sovereign debt in Greece, Ireland, Italy, Portugal and Spain, which created concerns about the ability of these nations to continue to service their sovereign debt obligations. Risks and ongoing concerns resulting from the debt crisis in Europe could have a detrimental impact on the global economic recovery, sovereign and non-sovereign debt in these countries and the financial condition of European financial institutions. Market and economic disruptions have affected, and may continue to affect, consumer confidence levels and spending, personal bankruptcy rates, levels of incurrence and default on consumer debt and home prices, among other factors. We cannot assure you that the market disruptions in Europe, including the increased cost of funding for certain governments and financial institutions, will not spread, and we cannot assure you that future assistance packages will be available, or if available, sufficient to stabilize the affected countries and markets in Europe or elsewhere. To the extent uncertainty regarding any economic recovery in Europe continues to negatively impact consumer confidence and consumer credit factors, our business and results of operations could be significantly and adversely affected.

On December 18, 2013, the U.S. Federal Reserve announced that it would scale back its bond-buying program, or quantitative easing, which is designed to stimulate the economy and expand the Federal Reserve sholdings of long-term securities until key economic indicators, such as the unemployment rate, show signs of

improvement. The Federal Reserve signaled it would reduce its purchases of long-term Treasury bonds and would scale back on its purchases of mortgage-backed securities. It is unclear what effect, if any, the incremental reduction in the rate of the Federal Reserve s monthly purchases will have on the value of our investments. However, it is possible that absent continued quantitative easing by the Federal Reserve, these developments, along with the European sovereign debt crisis, could cause interest rates and borrowing costs to rise, which may negatively impact our ability to access the debt markets on favorable terms.

A failure or the perceived risk of a failure to raise the statutory debt limit of the United States could have a material adverse effect on our business, financial condition and results of operations.

As has been widely reported, the United States Treasury Secretary has stated that the federal government may not be able to meet its debt payments in the relatively near future unless the federal debt ceiling is raised. If legislation increasing the debt ceiling is not enacted and the debt ceiling is reached, the federal government may stop or delay making payments on its obligations. A failure by Congress to raise the debt limit would increase the risk of default by the United States on its obligations, as well as the risk of other economic dislocations.

If the U.S. government fails to complete its budget process or to provide for a continuing resolution before the expiration of the current continuing resolution, another federal government shutdown may result. Such a failure or the perceived risk of such a failure, consequently, could have a material adverse effect on the financial markets and economic conditions in the United States and throughout the world. It could also limit our ability and the ability of our portfolio companies to obtain financing, and it could have a material adverse effect on the valuation of our portfolio companies. Consequently, the continued uncertainty in the general economic environment, including the recent government shutdown and potential debt ceiling implications, as well in specific economies of several individual geographic markets in which our portfolio companies operate, could adversely affect our business, financial condition and results of operations.

Uncertainty relating to the LIBOR calculation process may adversely affect the value of our portfolio of the LIBOR-indexed, floating-rate debt securities.

Concerns have been publicized that some of the member banks surveyed by the British Bankers Association (BBA) in connection with the calculation of LIBOR across a range of maturities and currencies may have been under-reporting or otherwise manipulating the inter-bank lending rate applicable to them in order to profit on their derivatives positions or to avoid an appearance of capital insufficiency or adverse reputational or other consequences that may have resulted from reporting inter-bank lending rates higher than those they actually submitted. A number of BBA member banks have entered into settlements with their regulators and law enforcement agencies with respect to alleged manipulation of LIBOR, and investigations by regulators and governmental authorities in various jurisdictions are ongoing.

Actions by the BBA, regulators or law enforcement agencies may result in changes to the manner in which LIBOR is determined. Uncertainty as to the nature of such potential changes may adversely affect the market for LIBOR-based securities, including our portfolio of LIBOR-indexed, floating-rate debt securities. In addition, any further changes or reforms to the determination or supervision of LIBOR may result in a sudden or prolonged increase or decrease in reported LIBOR, which could have an adverse impact on the market for LIBOR-based securities or the value of our portfolio of LIBOR-indexed, floating-rate debt securities.

Economic recessions or downturns could impair our portfolio companies and harm our operating results.

Many of our potential portfolio companies may be susceptible to economic slowdowns or recessions and may be unable to repay our loans during these periods. Therefore, our non-performing assets may increase and the value of our portfolio may decrease during these periods as we are required to record the values of our investments. Adverse economic conditions also may decrease the value of collateral securing some of our loans and the value of our equity investments at fair value. Economic slowdowns or recessions could lead to financial

losses in our portfolio and a decrease in revenues, net income and assets. Unfavorable economic conditions also could increase our funding costs, limit our access to the capital markets or result in a decision by lenders not to extend credit to us. These events could prevent us from increasing investments and harm our operating results.

A portfolio company s failure to satisfy financial or operating covenants imposed by us or other lenders could lead to defaults and, potentially, acceleration of the time when the loans are due and foreclosure on its secured assets, which could trigger cross-defaults under other agreements and jeopardize the portfolio company s ability to meet its obligations under the debt that we hold. We may incur additional expenses to the extent necessary to seek recovery upon default or to negotiate new terms with a defaulting portfolio company. In addition, if one of our portfolio companies were to go bankrupt, depending on the facts and circumstances, including the extent to which we actually provided significant managerial assistance to that portfolio company, a bankruptcy court might re-characterize our debt holding and subordinate all or a portion of our claim to that of other creditors.

These portfolio companies may face intense competition, including competition from companies with greater financial resources, more extensive research and development, manufacturing, marketing and service capabilities and greater number of qualified and experienced managerial and technical personnel. They may need additional financing which they are unable to secure and which we are unable or unwilling to provide, or they may be subject to adverse developments unrelated to the technologies they acquire.

We may suffer a loss if a portfolio company defaults on a loan and the underlying collateral is not sufficient.

In the event of a default by a portfolio company on a secured loan, we will only have recourse to the assets collateralizing the loan. If the underlying collateral value is less than the loan amount, we will suffer a loss. In addition, we sometimes make loans that are unsecured, which are subject to the risk that other lenders may be directly secured by the assets of the portfolio company. In the event of a default, those collateralized lenders would have priority over us with respect to the proceeds of a sale of the underlying assets. In cases described above, we may lack control over the underlying asset collateralizing our loan or the underlying assets of the portfolio company prior to a default, and as a result the value of the collateral may be reduced by acts or omissions by owners or managers of the assets.

In the event of bankruptcy of a portfolio company, we may not have full recourse to its assets in order to satisfy our loan, or our loan may be subject to equitable subordination. In addition, certain of our loans are subordinate to other debt of the portfolio company. If a portfolio company defaults on our loan or on debt senior to our loan, or in the event of a portfolio company bankruptcy, our loan will be satisfied only after the senior debt receives payment. Where debt senior to our loan exists, the presence of inter-creditor arrangements may limit our ability to amend our loan documents, assign our loans, accept prepayments, exercise our remedies (through standstill periods) and control decisions made in bankruptcy proceedings relating to the portfolio company. Bankruptcy and portfolio company litigation can significantly increase collection losses and the time needed for us to acquire the underlying collateral in the event of a default, during which time the collateral may decline in value, causing us to suffer losses.

If the value of collateral underlying our loan declines or interest rates increase during the term of our loan, a portfolio company may not be able to obtain the necessary funds to repay our loan at maturity through refinancing. Decreasing collateral value and/or increasing interest rates may hinder a portfolio company s ability to refinance our loan because the underlying collateral cannot satisfy the debt service coverage requirements necessary to obtain new financing. If a borrower is unable to repay our loan at maturity, we could suffer a loss which may adversely impact our financial performance.

30

The business, financial condition and results of operations of our portfolio companies could be adversely affected by worldwide economic conditions, as well as political and economic conditions in the countries in which they conduct business.

The business and operating results of our portfolio companies may be impacted by worldwide economic conditions. Although the U.S. economy has in recent years shown signs of recovery from the 2008 2009 global recession, the strength and duration of any economic recovery will be impacted by worldwide economic growth. For instance, a number of recent reports indicate that growth in China and other emerging markets may be slowing relative to historical growth rates. The significant debt in U.S. and European countries is expected to hinder growth in those countries for the foreseeable future. Multiple factors relating to the international operations of some of our portfolio companies and to particular countries in which they operate could negatively impact their business, financial condition and results of operations.

Some of the products of our portfolio companies are developed, manufactured, assembled, tested or marketed outside the U.S. Any conflict or uncertainty in these countries, including due to natural disasters, public health concerns, political unrest or safety concerns, could harm their business, financial condition and results of operations. In addition, if the government of any country in which their products are developed, manufactured or sold sets technical or regulatory standards for products developed or manufactured in or imported into their country that are not widely shared, it may lead some of their customers to suspend imports of their products into that country, require manufacturers or developers in that country to manufacture or develop products with different technical or regulatory standards and disrupt cross-border manufacturing, marketing or business relationships which, in each case, could harm their businesses.

The effect of global climate change may impact the operations of our portfolio companies.

There may be evidence of global climate change. Climate change creates physical and financial risk and some of our portfolio companies may be adversely affected by climate change. For example, the needs of customers of energy companies vary with weather conditions, primarily temperature and humidity. To the extent weather conditions are affected by climate change, energy use could increase or decrease depending on the duration and magnitude of any changes. Increases in the cost of energy could adversely affect the cost of operations of our portfolio companies if the use of energy products or services is material to their business. A decrease in energy use due to weather changes may affect some of our portfolio companies financial condition, through decreased revenues. Extreme weather conditions in general require more system backup, adding to costs, and can contribute to increased system stresses, including service interruptions. Energy companies could also be affected by the potential for lawsuits against or taxes or other regulatory costs imposed on greenhouse gas emitters, based on links drawn between greenhouse gas emissions and climate change.

Price declines and illiquidity in the corporate debt markets may adversely affect, and may continue to adversely affect, the fair value of our portfolio investments, reducing our net asset value through increased net unrealized depreciation. Any unrealized depreciation that we experience on our loan portfolio may be an indication of future realized losses, which could reduce our income available for distribution and could adversely affect our ability to service our outstanding borrowings.

As a BDC, we are required to carry our investments at market value or, if no market value is ascertainable, at fair value as determined in good faith by or under the direction of our board of directors. Decreases in the market values or fair values of our investments are recorded as unrealized depreciation. Any unrealized depreciation in our loan portfolio could be an indication of a portfolio company s inability to meet its repayment obligations to us with respect to the affected loans. This could result in realized losses in the future and ultimately in reductions of our income available for distribution in future periods and could materially adversely affect our ability to service our outstanding borrowings. The unprecedented declines in prices and liquidity in the corporate debt markets from 2008 through mid-2010 resulted in significant declines in the fair value of loans and other debt investments. Depending on market conditions, we could incur substantial losses in future periods, which could further reduce our net asset value and have a material adverse impact on our business, financial condition and results of operations.

Our failure to make follow-on investments in our portfolio companies could impair the value of our portfolio.

Following an initial investment in a portfolio company, we may make additional investments in that portfolio company as follow-on investments, in order to: (i) increase or maintain in whole or in part our ownership percentage; (ii) exercise warrants, options or convertible securities that were acquired in the original or subsequent financing; or (iii) attempt to preserve or enhance the value of our investment. We may elect not to make follow-on investments or otherwise lack sufficient funds to make those investments. We will have the discretion to make any follow-on investments, subject to the availability of capital resources. The failure to make follow-on investments may, in some circumstances, jeopardize the continued viability of a portfolio company and our initial investment, or may result in a missed opportunity for us to increase our participation in a successful operation. Even if we have sufficient capital to make a desired follow-on investment, we may elect not to make a follow-on investment because we may not want to increase our concentration of risk, either because we prefer other opportunities or because we are subject to BDC requirements that would prevent such follow-on investments, or the desire to maintain our RIC tax status.

Where we do not hold controlling equity interests in our portfolio companies, we may not be in a position to exercise control over our portfolio companies or to prevent decisions by management of our portfolio companies that could decrease the value of our investments.

Although we hold controlling equity positions in some of our portfolio companies, we do not currently hold controlling equity positions in the majority of our portfolio company investments. As a result, we are subject to the risk that a portfolio company may make business decisions with which we disagree, and that the management and/or stockholders of a portfolio company may take risks or otherwise act in ways that are adverse to our interests. Due to the lack of liquidity of the investments that we typically hold in our portfolio companies, we may not be able to dispose of our investments in the event we disagree with the actions of a portfolio company and may therefore suffer a decrease in the value of our investments.

Prepayments of our debt investments by our portfolio companies could adversely impact our results of operations and reduce our return on equity.

We are subject to the risk that the investments we make in our portfolio companies may be repaid prior to maturity. When this occurs, we will generally reinvest these proceeds in temporary investments, pending their future investment in new portfolio companies. These temporary investments will typically have substantially lower yields than the debt being prepaid and we could experience significant delays in reinvesting these amounts. Any future investment in a new portfolio company may also be at lower yields than the debt that was repaid. As a result, our results of operations could be materially adversely affected if one or more of our portfolio companies elect to prepay amounts owed to us. Additionally, prepayments could negatively impact our return on equity, which could result in a decline in the market price of our common stock.

We may choose to waive or defer enforcement of covenants in the debt securities held in our portfolio, which may cause us to lose all or part of our investment in these companies.

We structure the debt investments in our portfolio companies to include business and financial covenants placing affirmative and negative obligations on the operation of the company s business and its financial condition. However, from time to time we may elect to waive breaches of these covenants, including our right to payment, or waive or defer enforcement of remedies, such as acceleration of obligations or foreclosure on collateral, depending upon the financial condition and prospects of the particular portfolio company. These actions may reduce the likelihood of our receiving the full amount of future payments of interest or principal and be accompanied by a deterioration in the value of the underlying collateral as many of these companies may have limited financial resources, may be unable to meet future obligations and may go bankrupt. This could negatively impact our ability to pay dividends, could adversely affect our results of operation and financial condition and cause the loss of all or part of your investment.

Our loans could be subject to equitable subordination by a court which would increase our risk of loss with respect to such loans.

Courts may apply the doctrine of equitable subordination to subordinate the claim or lien of a lender against a borrower to claims or liens of other creditors of the borrower, when the lender or its affiliates is found to have engaged in unfair, inequitable or fraudulent conduct. The courts have also applied the doctrine of equitable subordination when a lender or its affiliates is found to have exerted inappropriate control over a client, including control resulting from the ownership of equity interests in a client. Payments on one or more of our loans, particularly a loan to a client in which we may also hold an equity interest, may be subject to claims of equitable subordination. If we were deemed to have the ability to control or otherwise exercise influence over the business and affairs of one or more of our portfolio companies resulting in economic hardship to other creditors of that company, this control or influence may constitute grounds for equitable subordination and a court may treat one or more of our loans as if it were unsecured or common equity in the portfolio company. In that case, if the portfolio company were to liquidate, we would be entitled to repayment of our loan on a pro-rata basis with other unsecured debt or, if the effect of subordination was to place us at the level of common equity, then on an equal basis with other holders of the portfolio company s common equity only after all of its obligations relating to its debt and preferred securities had been satisfied.

An investment strategy focused primarily on privately held companies presents certain challenges, including the lack of available information about these companies, a dependence on the talents and efforts of only a few key portfolio company personnel and a greater vulnerability to economic downturns.

We invest primarily in privately held companies. Generally, little public information exists about these companies, and we are required to rely on the ability of Solar Capital Partners investment professionals to obtain adequate information to evaluate the potential returns from investing in these companies. If we will be unable to uncover all material information about these companies, we may not make a fully informed investment decision, and we may lose money on our investments. Also, privately held companies frequently have less diverse product lines and smaller market presence than larger competitors. These factors could adversely affect our investment returns as compared to companies investing primarily in the securities of public companies.

Our portfolio companies may incur debt that ranks equally with, or senior to, some of our investments in such companies.

We invest primarily in senior secured loans, including uni-tranche, second lien, as well as unsecured debt instruments issued by our portfolio companies. If we invest in uni-tranche, second lien, or unsecured debt instruments, our portfolio companies typically may be permitted to incur other debt that ranks equally with, or senior to, such debt instruments. By their terms, such debt instruments may provide that the holders are entitled to receive payment of interest or principal on or before the dates on which we are entitled to receive payments in respect of the debt securities in which we will invest. Also, in the event of insolvency, liquidation, dissolution, reorganization or bankruptcy of a portfolio company, holders of debt instruments ranking senior to our investment in that portfolio company would typically be entitled to receive payment in full before we receive any distribution in respect of our investment. In such cases, after repaying such senior creditors, such portfolio company may not have any remaining assets to use for repaying its obligation to us. In the case of debt ranking equally with debt securities in which we invest, we would have to share on an equal basis any distributions with other creditors holding such debt in the event of an insolvency, liquidation, dissolution, reorganization or bankruptcy of the relevant portfolio company. Any such limitations on the ability of our portfolio companies to make principal or interest payments to us, if at all, may reduce our net asset value and have a negative material adverse impact to our business, financial condition and results of operation.

Our investments in foreign securities may involve significant risks in addition to the risks inherent in U.S. investments.

Our investment strategy contemplates potential investments in debt securities of foreign companies. Investing in foreign companies may expose us to additional risks not typically associated with investing in U.S.

companies. These risks include changes in exchange control regulations, political and social instability, expropriation, imposition of foreign taxes, less liquid markets and less available information than is generally the case in the United States, higher transaction costs, less government supervision of exchanges, brokers and issuers, less developed bankruptcy laws, difficulty in enforcing contractual obligations, lack of uniform accounting and auditing standards and greater price volatility.

Although most of our investments will be U.S. dollar-denominated, any investments denominated in a foreign currency will be subject to the risk that the value of a particular currency will change in relation to one or more other currencies. Among the factors that may affect currency values are trade balances, the level of short-term interest rates, differences in relative values of similar assets in different currencies, long-term opportunities for investment and capital appreciation, and political developments. We may employ hedging techniques to minimize these risks, but we can offer no assurance that we will, in fact, hedge currency risk, or that if we do, such strategies will be effective.

We may expose ourselves to risks if we engage in hedging transactions.

If we engage in hedging transactions, we may expose ourselves to risks associated with such transactions. We may utilize instruments such as forward contracts, currency options and interest rate swaps, caps, collars and floors to seek to hedge against fluctuations in the relative values of our portfolio positions from changes in currency exchange rates and market interest rates. Hedging against a decline in the values of our portfolio positions does not eliminate the possibility of fluctuations in the values of such positions or prevent losses if the values of such positions decline. However, such hedging can establish other positions designed to gain from those same developments, thereby offsetting the decline in the value of such portfolio positions. Such hedging transactions may also limit the opportunity for gain if the values of the underlying portfolio positions should increase. It may not be possible to hedge against an exchange rate or interest rate fluctuation that is so generally anticipated that we are not able to enter into a hedging transaction at an acceptable price. Moreover, for a variety of reasons, we may not seek to establish a perfect correlation between such hedging instruments and the portfolio holdings being hedged. Any such imperfect correlation may prevent us from achieving the intended hedge and expose us to risk of loss. In addition, it may not be possible to hedge fully or perfectly against currency fluctuations affecting the value of securities denominated in non-U.S. currencies because the value of those securities is likely to fluctuate as a result of factors not related to currency fluctuations. To the extent we engage in hedging transactions, we also face the risk that counterparties to the derivative instruments we hold may default, which may expose us to unexpected losses from positions where we believed that our risk had been appropriately hedged.

Our investment adviser may not be able to achieve the same or similar returns as those achieved by our senior investment professionals while they were employed at prior positions.

Although in the past Mr. Gross held senior positions at a number of investment firms, including Solar Capital, Apollo Investment Corporation and Apollo Management, L.P., Mr. Gross track record and achievements are not necessarily indicative of future results that will be achieved by our investment adviser. In his role at such other firms, Mr. Gross was part of an investment team, and he was not solely responsible for generating investment ideas. In addition, such investment teams arrived at investment decisions by consensus.

Risks Relating to an Investment in Our Securities

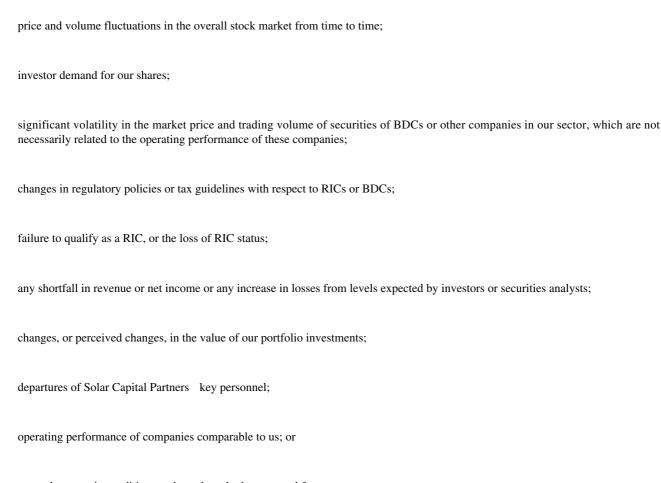
Our shares may trade at a substantial discount from net asset value and may continue to do so over the long term.

Shares of closed-end investment companies have frequently traded at a market price that is less than the net asset value that is attributable to those shares. The possibility that our shares of common stock will trade at a substantial discount from net asset value over the long term is separate and distinct from the risk that our net asset value will decrease. We cannot predict whether shares of our common stock will trade above, at or below

our net asset value. If our common stock trades below its net asset value, we will generally not be able to issue additional shares or sell our common stock, not exceeding 25% of our then outstanding common stock immediately prior to each such offering, at its market price without first obtaining the approval for such issuance from our stockholders and our independent directors. At our 2013 Annual Stockholders Meeting, our stockholders approved our ability to sell or otherwise issue shares of our common stock, not exceeding 25% of our then outstanding common stock immediately prior to each such offering, at a price or prices below the then current net asset value per share, in each case subject to the approval of our board of directors and compliance with the conditions set forth in the proxy statement pertaining thereto, during a period beginning on April 30, 2013 and expiring on the earlier of the one-year anniversary of the date of the 2013 Annual Stockholders Meeting and the date of our 2014 Annual Stockholders Meeting, which is expected to be held in May 2014. However, notwithstanding such stockholder approval, since our initial public offering on February 24, 2011, we have not sold any shares of our common stock at a price below our then current net asset value per share. Any offering of our common stock that requires stockholder approval must occur, if at all, within one year after receiving such stockholder approval. If additional funds are not available to us, we could be forced to curtail or cease our new lending and investment activities, and our net asset value could decrease and our level of distributions could be impacted.

Our common stock price may be volatile and may decrease substantially.

The trading price of our common stock may fluctuate substantially. The price of our common stock that will prevail in the market may be higher or lower than the price you pay, depending on many factors, some of which are beyond our control and may not be directly related to our operating performance. These factors include, but are not limited to, the following:



general economic conditions and trends and other external factors.

In the past, following periods of volatility in the market price of a company s securities, securities class action litigation has often been brought against that company. Due to the potential volatility of our stock price once a market for our stock is established, we may become the target of securities litigation in the future. Securities litigation could result in substantial costs and divert management s attention and resources from our

Edgar Filing: Solar Senior Capital Ltd. - Form 10-K

business.

There is a risk that our stockholders may not receive distributions or that our distributions may not grow over time.

We intend to make distributions on a monthly basis to our stockholders out of assets legally available for distribution. We cannot assure you that we will achieve investment results that will allow us to make a specified level of cash distributions or year-to-year increases in cash distributions. In addition, due to the asset coverage

test applicable to us as a BDC, we may be limited in our ability to make distributions. As a RIC, if we do not distribute a certain percentage of our income annually, we will suffer adverse tax consequences, including failure to obtain, or possible loss of, the federal income tax benefits allowable to RICs. We cannot assure you that you will receive distributions at a particular level or at all.

We may choose to pay dividends in our own common stock, in which case our stockholders may be required to pay federal income taxes in excess of the cash dividends they receive.

We may distribute taxable dividends that are payable in cash or shares of our common stock at the election of each stockholder. Under certain applicable provisions of the Code and the Treasury regulations, distributions payable in cash or in shares of stock at the election of stockholders are treated as taxable dividends. The Internal Revenue Service has issued private rulings indicating that this rule will apply even where the total amount of cash that may be distributed is limited to no more than 20% of the total distribution. Under these rulings, if too many stockholders elect to receive their distributions in cash, each such stockholder would receive a pro rata share of the total cash to be distributed and would receive the remainder of their distribution in shares of stock. If we decide to make any distributions consistent with these rulings that are payable in part in our stock, taxable stockholders receiving such dividends will be required to include the full amount of the dividend (whether received in cash, our stock, or a combination thereof) as ordinary income (or as long-term capital gain to the extent such distribution is properly reported as a capital gain dividend) to the extent of our current and accumulated earnings and profits for United States federal income tax purposes. As a result, a U.S. stockholder may be required to pay tax with respect to such dividends in excess of any cash received. If a U.S. stockholder sells the stock it receives as a dividend in order to pay this tax, the sales proceeds may be less than the amount included in income with respect to the dividend, depending on the market price of our stock at the time of the sale. Furthermore, with respect to non-U.S. stockholders, we may be required to withhold U.S. tax with respect to such dividends, including in respect of all or a portion of such dividend that is payable in stock. In addition, if a significant number of our stockholders determine to sell shares of our stock in order to pay taxes owed on dividends, it may put down

Sales of substantial amounts of our common stock in the public market may have an adverse effect on the market price of our common stock.

The 500,000 shares that were issued to Solar Senior Capital Investors LLC in the Concurrent Private Placement pursuant to the exemption from registration provided by Section 4(2) under the Securities Act were subject to a 180 day lock-up period. Upon expiration of this lock-up period, such shares became generally freely tradable in the public market, subject to the provisions of Rule 144 promulgated under the Securities Act. Sales of substantial amounts of our common stock, or the availability of such common stock for sale, could adversely affect the prevailing market prices for our common stock. If this occurs and continues, it could impair our ability to raise additional capital through the sale of securities should we desire to do so.

We have also committed to file a registration statement to register the resale of the shares of common stock that were issued in the Concurrent Private Placement to Solar Senior Capital Investors LLC within 60 days of receiving a request from Solar Senior Capital Investors LLC to do so. We have committed to use our commercially reasonable efforts to obtain effectiveness of such registration statement as soon as reasonably practicable after the filing of such registration statement. Assuming effectiveness of such registration statement, Solar Senior Capital Investors LLC will generally be able to resell its shares of common stock without restriction.

The net asset value per share of our common stock may be diluted if we sell shares of our common stock in one or more offerings at prices below the then current net asset value per share of our common stock.

At our 2013 Annual Stockholders Meeting, our stockholders approved our ability to sell or otherwise issue shares of our common stock, not exceeding 25% of our then outstanding common stock immediately prior to each such offering, at a price or prices below the then current net asset value per share, in each case subject to the approval of our board of directors and compliance with the conditions set forth in the proxy statement pertaining

36

thereto, during a period beginning on April 30, 2013 and expiring on the earlier of the one-year anniversary of the date of the 2013 Annual Stockholders Meeting and the date of our 2014 Annual Stockholders Meeting, which is expected to be held in May 2014. However, notwithstanding such stockholder approval, since our initial public offering on February 24, 2011, we have not sold any shares of our common stock at a price below our then current net asset value per share. Any offering of our common stock that requires stockholder approval must occur, if at all, within one year after receiving such stockholder approval.

We may also use newly issued shares to implement our dividend reinvestment plan, whether our shares are trading at a premium or at a discount to our then current net asset value per share. Any decision to issue or sell shares of our common stock below our then current net asset value per share or securities to subscribe for or convertible into shares of our common stock would be subject to the determination by our board of directors that such issuance or sale is in our and our stockholders best interests.

If we were to issue or sell shares of our common stock below our then current net asset value per share, such issuances or sales would result in an immediate dilution to the net asset value per share of our common stock. This dilution would occur as a result of the issuance or sale of shares at a price below the then current net asset value per share of our common stock and a proportionately greater decrease in the stockholders interest in our earnings and assets and their voting interest in us than the increase in our assets resulting from such issuance or sale. Because the number of shares of common stock that could be so issued and the timing of any issuance is not currently known, the actual dilutive effect cannot be predicted.

Further, if our current stockholders do not purchase any shares to maintain their percentage interest, regardless of whether such offering is above or below the then current net asset value per share, their voting power will be diluted. For example, if we sell an additional 10% of our common shares at a 5% discount from net asset value, a stockholder who does not participate in that offering for its proportionate interest will suffer net asset value dilution of up to 0.5% or \$5 per \$1000 of net asset value.

Similarly, all dividends declared in cash payable to stockholders that are participants in our dividend reinvestment plan are generally automatically reinvested in shares of our common stock. As a result, stockholders that do not participate in the dividend reinvestment plan may experience dilution over time. Stockholders who do not elect to receive dividends in shares of common stock may experience accretion to the net asset value of their shares if our shares are trading at a premium and dilution if our shares are trading at a discount. The level of accretion or discount would depend on various factors, including the proportion of our stockholders who participate in the plan, the level of premium or discount at which our shares are trading and the amount of the dividend payable to a stockholder.

Risks Relating to Our Business and Structure

We are dependent upon Solar Capital Partners key personnel for our future success.

We depend on the diligence, skill and network of business contacts of Messrs. Gross and Spohler, who serve as managing members of Solar Capital Partners and who lead Solar Capital Partners investment team. Messrs. Gross and Spohler, together with the other dedicated investment professionals available to Solar Capital Partners, evaluate, negotiate, structure, close and monitor our investments. Our future success will depend on the continued service of Messrs. Gross and Spohler and the other investment professionals available to Solar Capital Partners. We cannot assure you that unforeseen business, medical, personal or other circumstances would not lead any such individual to terminate his relationship with us. The loss of Mr. Gross or Mr. Spohler, or any of the other senior investment professionals who serve on Solar Capital Partners investment team, could have a material adverse effect on our ability to achieve our investment objective as well as on our financial condition and results of operations. In addition, we can offer no assurance that Solar Capital Partners will remain our investment adviser.

The senior investment professionals of Solar Capital Partners are and may in the future become affiliated with entities engaged in business activities similar to those intended to be conducted by us, and may have

conflicts of interest in allocating their time. We expect that Messrs. Gross and Spohler will dedicate a significant portion of their time to the activities of Solar Senior Capital; however, they may be engaged in other business activities which could divert their time and attention in the future. Specifically, each of Messrs. Gross and Spohler serve as chief executive officer and chief operating officer, respectively, of Solar Capital Ltd.

Our business model depends to a significant extent upon strong referral relationships with financial sponsors, and the inability of the senior investment professionals of our investment adviser to maintain or develop these relationships, or the failure of these relationships to generate investment opportunities, could adversely affect our business.

We expect that the principals of our investment adviser will maintain and develop their relationships with financial sponsors, and we will rely to a significant extent upon these relationships to provide us with potential investment opportunities. If the senior investment professionals of our investment adviser fail to maintain their existing relationships or to develop new relationships with other sponsors or sources of investment opportunities, we will not be able to grow our investment portfolio. In addition, individuals with whom the senior investment professionals of our investment adviser have relationships are not obligated to provide us with investment opportunities, and, therefore, there is no assurance that such relationships will generate investment opportunities for us.

A disruption in the capital markets and the credit markets could negatively affect our business.

As a BDC, we have to maintain our ability to raise additional capital for investment purposes. Without sufficient access to the capital markets or credit markets, we may be forced to curtail our business operations or we may not be able to pursue new business opportunities. Disruptive conditions in the financial industry and the impact of new legislation in response to those conditions could restrict our business operations and could adversely impact our results of operations and financial condition.

If the fair value of our assets declines substantially, we may fail to maintain the asset coverage ratios imposed upon us by the 1940 Act and the Credit Facility. Any such failure could result in an event of default and all of our debt being declared immediately due and payable and would affect our ability to issue senior securities, including borrowings, and pay dividends, which could materially impair our business operations. Our liquidity could be impaired further by an inability to access the capital markets or to draw on the Credit Facility. For example, we cannot be certain that we will be able to renew the Credit Facility as it matures or to consummate new borrowing facilities to provide capital for normal operations, including new originations. Reflecting concern about the stability of the financial markets, many lenders and institutional investors have reduced or ceased providing funding to borrowers. This market turmoil and tightening of credit have led to increased market volatility and widespread reduction of business activity generally.

If we are unable to renew or replace the Credit Facility and consummate new facilities on commercially reasonable terms, our liquidity will be reduced significantly. If we consummate new facilities but are then unable to repay amounts outstanding under such facilities, and are declared in default or are unable to renew or refinance these facilities, we would not be able to initiate significant originations or to operate our business in the normal course. These situations may arise due to circumstances that we may be unable to control, such as inaccessibility to the credit markets, a severe decline in the value of the U.S. dollar, a further economic downturn or an operational problem that affects third parties or us, and could materially damage our business. Moreover, we are unable to predict when economic and market conditions may become more favorable. Even if such conditions improve broadly and significantly over the long term, adverse conditions in particular sectors of the financial markets could adversely impact our business.

Our financial condition and results of operations will depend on our ability to manage future growth effectively.

Our ability to achieve our investment objective and to grow depends on Solar Capital Partners ability to identify, invest in and monitor companies that meet our investment criteria.

Accomplishing this result on a cost-effective basis is largely a function of Solar Capital Partners structuring of the investment process, its ability to provide competent, attentive and efficient services to us and its ability to access financing for us on acceptable terms. The investment team of Solar Capital Partners has substantial responsibilities under the Investment Advisory and Management Agreement, and they may also be called upon to provide managerial assistance to our portfolio companies as the principals of our administrator. In addition, the members of Solar Capital Partners investment team have similar responsibilities with respect to the management of Solar Capital s investment portfolio. Such demands on their time may distract them or slow our rate of investment. In order to grow, we and Solar Capital Partners will need to retain, train, supervise and manage new investment professionals. However, we can offer no assurance that any such investment professionals will contribute effectively to the work of the investment adviser. Any failure to manage our future growth effectively could have a material adverse effect on our business, financial condition and results of operations.

We may need to raise additional capital to grow because we must distribute most of our income.

We may need additional capital to fund growth in our investments. We expect to issue equity securities and expect to borrow from financial institutions in the future. A reduction in the availability of new capital could limit our ability to grow. We must distribute at least 90% of our investment company taxable income to our stockholders to maintain our regulated investment company status. As a result, any such cash earnings may not be available to fund investment originations. We expect to borrow from financial institutions and issue additional debt and equity securities. If we fail to obtain funds from such sources or from other sources to fund our investments, it could limit our ability to grow, which may have an adverse effect on the value of our securities. In addition, as a BDC, our ability to borrow or issue preferred stock may be restricted if our total assets are less than 200% of our total borrowings and preferred stock.

Any failure on our part to maintain our status as a BDC would reduce our operating flexibility and we may be limited in our investment choices as a BDC.

The 1940 Act imposes numerous constraints on the operations of BDCs. For example, BDCs are required to invest at least 70% of their total assets in specified types of securities, primarily in private companies or thinly-traded U.S. public companies, cash, cash equivalents, U.S. government securities and other high quality debt investments that mature in one year or less. Furthermore, any failure to comply with the requirements imposed on BDCs by the 1940 Act could cause the SEC to bring an enforcement action against us and/or expose us to claims of private litigants. In addition, upon approval of a majority of our stockholders, we may elect to withdraw our status as a BDC. If we decide to withdraw our election, or if we otherwise fail to qualify, or maintain our qualification, as a BDC, we may be subject to the substantially greater regulation under the 1940 Act as a closed-end investment company. Compliance with such regulations would significantly decrease our operating flexibility, and could significantly increase our costs of doing business.

Regulations governing our operation as a BDC affect our ability to, and the way in which we will, raise additional capital. As a BDC, the necessity of raising additional capital may expose us to risks, including the typical risks associated with leverage.

In order to satisfy the tax requirements applicable to a RIC, to avoid payment of excise taxes and to minimize or avoid payment of income taxes, we intend to distribute to our stockholders substantially all of our ordinary income and realized net capital gains except for certain realized net long-term capital gains, which we may retain, pay applicable income taxes with respect thereto and elect to treat as deemed distributions to our stockholders. We may issue debt securities or preferred stock and/or borrow money from banks or other financial institutions, which we refer to collectively as senior securities, up to the maximum amount permitted by the 1940 Act. Under the provisions of the 1940 Act, we are permitted, as a BDC, to issue senior securities in amounts such that our asset coverage ratio, as defined in the 1940 Act, equals at least 200% of gross assets less all liabilities and indebtedness not represented by senior securities, after each issuance of senior securities. If the value of our assets declines, we may be unable to satisfy this test. If that happens, we may be required to sell a portion of our investments and, depending on the nature of our leverage, repay a portion of our indebtedness at a

time when such sales may be disadvantageous. Also, any amounts that we use to service our indebtedness would not be available for distributions to our common stockholders. Furthermore, as a result of issuing senior securities, we would also be exposed to typical risks associated with leverage, including an increased risk of loss.

As of December 31, 2013, we had \$61.4 million outstanding under the Credit Facility. If we issue preferred stock, the preferred stock would rank senior to common stock in our capital structure, preferred stockholders would have separate voting rights on certain matters and might have other rights, preferences, or privileges more favorable than those of our common stockholders, and the issuance of preferred stock could have the effect of delaying, deferring or preventing a transaction or a change of control that might involve a premium price for holders of our common stock or otherwise be in your best interest.

We are not generally able to issue and sell our common stock at a price below net asset value per share. We may, however, sell our common stock, or warrants, options or rights to acquire our common stock, at a price below the then-current net asset value per share of our common stock if our board of directors determines that such sale is in the best interests of Solar Senior Capital and its stockholders, and our stockholders approve such sale. In any such case, the price at which our securities are to be issued and sold may not be less than a price that, in the determination of our board of directors, closely approximates the market value of such securities (less any distributing commission or discount). If we raise additional funds by issuing more common stock or senior securities convertible into, or exchangeable for, our common stock, then the percentage ownership of our stockholders at that time will decrease, and you might experience dilution. This dilution would occur as a result of a proportionately greater decrease in a stockholder s interest in our earnings and assets and voting interest in us than the increase in our assets resulting from such issuance. Because the number of future shares of common stock that may be issued below our net asset value per share and the price and timing of such issuances are not currently known, we cannot predict the actual dilutive effect of any such issuance. We cannot determine the resulting reduction in our net asset value per share of any such issuance. We also cannot predict whether shares of our common stock will trade above, at or below our net asset value.

At our 2013 Annual Stockholders Meeting, our stockholders approved our ability to sell or otherwise issue shares of our common stock, not exceeding 25% of our then outstanding common stock immediately prior to each such offering, at a price or prices below the then current net asset value per share, in each case subject to the approval of our board of directors and compliance with the conditions set forth in the proxy statement pertaining thereto, during a period beginning on April 30, 2013 and expiring on the earlier of the one-year anniversary of the date of the 2013 Annual Stockholders Meeting and the date of our 2014 Annual Stockholders Meeting, which is expected to be held in May 2014. However, notwithstanding such stockholder approval, since our initial public offering on February 24, 2011, we have not sold any shares of our common stock at a price below our then current net asset value per share. Any offering of our common stock that requires stockholder approval must occur, if at all, within one year after receiving such stockholder approval.

Our stockholders may experience dilution in their ownership percentage if they do not participate in our dividend reinvestment plan.

All dividends declared in cash payable to stockholders that are participants in our dividend reinvestment plan are generally automatically reinvested in shares of our common stock. As a result, stockholders that do not participate in the dividend reinvestment plan may experience dilution over time. Stockholders who do not elect to receive dividends in shares of common stock may experience accretion to the net asset value of their shares if our shares are trading at a premium and dilution if our shares are trading at a discount. The level of accretion or discount would depend on various factors, including the proportion of our stockholders who participate in the plan, the level of premium or discount at which our shares are trading and the amount of the dividend payable to a stockholder.

40

We may borrow money, which would magnify the potential for loss on amounts invested and may increase the risk of investing in us.

The use of leverage magnifies the potential for loss on amounts invested and, therefore, increases the risks associated with investing in our securities. As of December 31, 2013, we had \$61.4 million outstanding under the Credit Facility. We may borrow from and/or issue senior debt securities to banks, insurance companies and other lenders in the future. Lenders of these senior securities, including the Credit Facility, will have fixed dollar claims on our assets that are superior to the claims of our common stockholders, and we would expect such lenders to seek recovery against our assets in the event of a default. If the value of our assets decreases, leveraging would cause net asset value to decline more sharply than it otherwise would have had we not leveraged. Similarly, any decrease in our income would cause net income to decline more sharply than it would have had we not borrowed. Such a decline could also negatively affect our ability to make dividend payments on our common stock. Leverage is generally considered a speculative investment technique. Our ability to service any debt that we incur will depend largely on our financial performance and will be subject to prevailing economic conditions and competitive pressures. Moreover, as the management fee payable to our investment adviser, Solar Capital Partners, will be payable based on our gross assets, including those assets acquired through the use of leverage, Solar Capital Partners will have a financial incentive to incur leverage which may not be consistent with our stockholders interests. In addition, our common stockholders will bear the burden of any increase in our expenses as a result of leverage, including any increase in the management fee payable to Solar Capital Partners.

As a BDC, we generally are required to meet a coverage ratio of total assets to total borrowings and other senior securities, which include all of our borrowings and any preferred stock that we may issue in the future, of at least 200%. Additionally, the Credit Facility requires us to comply with certain financial and other restriction covenants, including maintaining an asset coverage ratio of at least 200% at any time. Failure to maintain compliance with these covenants could result in an event of default and all of our debt being declared immediately due and payable. If this ratio declines below 200%, we may not be able to incur additional debt and could be required by law to sell a portion of our investments to repay some debt when it is disadvantageous to do so, which could have a material adverse effect on our operations, and we may not be able to make distributions. The amount of leverage that we employ will depend on our investment adviser s and our board of directors assessment of market and other factors at the time of any proposed borrowing. We cannot assure you that we will be able to obtain credit at all or on terms acceptable to us.

In addition, the Credit Facility imposes, and any other debt facility into which we may enter would likely impose financial and operating covenants that restrict our business activities, including limitations that could hinder our ability to finance additional loans and investments or to make the distributions required to maintain our status as a RIC under Subchapter M of the Code.

The debt securities that we may issue will be governed by an indenture or other instrument containing covenants restricting our operating flexibility. We, and indirectly our stockholders, bear the cost of issuing and servicing such debt securities. Any convertible or exchangeable securities that we issue in the future may have rights, preferences and privileges more favorable than those of our common stock.

Illustration. The following table illustrates the effect of leverage on returns from an investment in our Company assuming various annual returns on our total assets, net of interest expense. The calculations in the table below are hypothetical and actual returns may be higher or lower than those appearing in the table below.

		Assumed total return				
		(net of i	nterest expens	e)		
	(10)%	(5)%	0%	5%	10%	
Corresponding return to stockholder(1)	(13.8)%	(7.2)%	(0.6)%	5.9%	12.5%	

(1) Assumes \$272.6 million in total assets and \$61.4 million in total debt outstanding, which reflects our total assets and total debt outstanding as of December 31, 2013, and a debt cost of funds of 2.20%. Excludes non-leverage related expenses.

41

It is likely that the terms of any current or future long-term or revolving credit or warehouse facility we may enter into in the future could constrain our ability to grow our business.

Under our borrowings and the Credit Facility, current lenders have, and any future lender or lenders may have, fixed dollar claims on our assets that are senior to the claims of our stockholders and, thus, will have a preference over our stockholders with respect to our assets in the collateral pool. The Credit Facility and borrowings also subject us to various financial and operating covenants, including, but not limited to, maintaining certain financial ratios and minimum tangible net worth amounts. Future credit facilities and borrowings will likely subject us to similar or additional covenants. In addition, we may grant a securities interest in our assets in connection with any such credit facilities and borrowings.

The Credit Facility contains customary default provisions such as a minimum net worth amount, a profitability test, and a restriction on changing our business and loan quality standards. In addition, the Credit Facility requires the repayment of all outstanding debt on the maturity which may disrupt our business and potentially the business of our portfolio companies that are financed through the credit facility. An event of default under the Credit Facility would likely result, among other things, in termination of the availability of further funds under the Credit Facility and accelerated maturity dates for all amounts outstanding under the Credit Facility, which would likely disrupt our business and, potentially, the business of the portfolio companies whose loans we finance through the Credit Facility. This could reduce our revenues and, by delaying any cash payment allowed to us under our the Credit Facility until the lender has been paid in full, reduce our liquidity and cash flow and impair our ability to grow our business and maintain our status as a RIC.

The terms of future available financing may place limits on our financial and operation flexibility. If we are unable to obtain sufficient capital in the future, we may be forced to reduce or discontinue our operations, not be able to make new investments, or otherwise respond to changing business conditions or competitive pressures.

To the extent we use debt or preferred stock to finance our investments, changes in interest rates will affect our cost of capital and net investment income.

To the extent we borrow money, or issue preferred stock, to make investments, our net investment income will depend, in part, upon the difference between the rate at which we borrow funds or pay dividends on preferred stock and the rate at which we invest those funds. As a result, we can offer no assurance that a significant change in market interest rates will not have a material adverse effect on our net investment income in the event we use debt to finance our investments. In periods of rising interest rates, our cost of funds would increase, except to the extent we issue fixed rate debt or preferred stock, which could reduce our net investment income. We expect that our long-term fixed-rate investments will be financed primarily with equity and long-term debt. We may use interest rate risk management techniques in an effort to limit our exposure to interest rate fluctuations. Such techniques may include various interest rate hedging activities to the extent permitted by the 1940 Act.

You should also be aware that a rise in the general level of interest rates can be expected to lead to higher interest rates applicable to our debt investments. Accordingly, an increase in interest rates may make it easier for us to meet or exceed the incentive fee hurdle rate and may result in a substantial increase of the amount of incentive fees payable to our investment adviser with respect to our pre-incentive fee net investment income.

We may in the future determine to fund a portion of our investments with preferred stock, which would magnify the potential for loss and the risks of investing in us in the same way as our borrowings.

Preferred stock, which is another form of leverage, has the same risks to our common stockholders as borrowings because the dividends on any preferred stock we issue must be cumulative. Payment of such dividends and repayment of the liquidation preference of such preferred stock must take preference over any dividends or other payments to our common stockholders, and preferred stockholders are not subject to any of our expenses or losses and are not entitled to participate in any income or appreciation in excess of their stated preference.

If we issue preferred stock, the holders of our common stock may pay higher fees to the extent the proceeds are not used to repay outstanding indebtedness and the common stockholders will have less voting power.

In the event that we decide to issue preferred stock, the holders of our common stock may pay higher fees to the extent the proceeds are not used to repay outstanding indebtedness because they will bear all costs and expenses relating to the issuance and ongoing maintenance of the preferred stock, including higher investment advisory fees if our total return exceeds the dividend rate on the preferred stock. The common stockholders will have less voting power if we issue preferred stock because such stock could convey special rights and privileges to its owners. For example, the 1940 Act provides that certain matters require the separate vote of the holders of any issued and outstanding preferred stock and that preferred stockholders are entitled to vote separately from holders of common stock to elect two preferred stock directors.

Pending legislation may allow us to incur additional leverage.

As a business development company, under the 1940 Act generally we are not permitted to incur indebtedness unless immediately after such borrowing we have an asset coverage for total borrowings of at least 200% (i.e., the amount of debt may not exceed 50% of the value of our total assets). Recent legislation introduced in the U.S. House of Representatives, if passed, would modify this section of the 1940 Act and increase the amount of debt that business development companies may incur by modifying the percentage from 200% to 150%. As a result, we may be able to incur additional indebtedness in the future and therefore your risk of an investment in us may increase.

There will be uncertainty as to the value of our portfolio investments.

A large percentage of our portfolio investments are in the form of securities that are not publicly traded. The fair value of securities and other investments that are not publicly traded may not be readily determinable. We value these securities and the Credit Facility on a quarterly basis in accordance with our valuation policy, which is at all times consistent with U.S. generally accepted accounting policies (GAAP). Our board of directors utilizes the services of third-party valuation firms to aid it in determining the fair value of these securities and the Credit Facility. The board of directors discusses valuations and determines the fair value in good faith based on the input of our investment adviser and the respective third-party valuation firms. The factors that may be considered in fair value pricing our investments include the nature and realizable value of any collateral, the portfolio company s ability to make payments and its earnings, the markets in which the portfolio company does business, comparisons to publicly traded companies, discounted cash flow and other relevant factors. Because such valuations, and particularly valuations of private securities and private companies, are inherently uncertain, may fluctuate over short periods of time and may be based on estimates, our determinations of fair value may differ materially from the values that would have been used if a ready market for these securities existed. Our net asset value could be adversely affected if our determinations regarding the fair value of our investments were materially higher than the values that we ultimately realize upon the disposal of such securities.

Our quarterly and annual operating results are subject to fluctuation as a result of the nature of our business, and if we fail to achieve our investment objective, the net asset value of our common stock may decline.

We could experience fluctuations in our quarterly and annual operating results due to a number of factors, some of which are beyond our control, including, but not limited to, the interest rate payable on the debt securities that we acquire, the default rate on such securities, the level of our expenses, variations in and the timing of the recognition of realized and unrealized gains or losses, changes in our portfolio composition, the degree to which we encounter competition in our markets, market volatility in our publicly traded securities and the securities of our portfolio companies, and general economic conditions. As a result of these factors, results for any period should not be relied upon as being indicative of performance in future periods. In addition, any of these factors could negatively impact our ability to achieve our investment objectives, which may cause our net asset value of our common stock to decline.

Our investments may be in portfolio companies which may have limited operating histories and financial resources.

Our portfolio companies compete with larger, more established companies with greater access to, and resources for, further development in new technologies. We also expect that our portfolio will continue to consist of investments that may have relatively limited operating histories. These companies may be particularly vulnerable to U.S. and foreign economic downturns such as the current recession and European financial crisis, may have more limited access to capital and higher funding costs, may have a weaker financial position and may need more capital to expand or compete. These businesses also may experience substantial variations in operating results. They may face intense competition, including from companies with greater financial, technical and marketing resources. Furthermore, some of these companies do business in regulated industries and could be affected by changes in government regulation. Accordingly, these factors could impair their cash flow or result in other events, such as bankruptcy, which could limit their ability to repay their obligations to us, and may adversely affect the return on, or the recovery of, our investment in these companies. We cannot assure you that any of our investments in our portfolio companies will be successful. Therefore, we may lose our entire investment in any or all of our portfolio companies.

There are significant potential conflicts of interest, including Solar Capital Partners management of Solar Capital, which could impact our investment returns; you will not be purchasing an investment in Solar Capital.

Our executive officers and directors, as well as the current and future partners of our investment adviser, Solar Capital Partners, may serve as officers, directors or principals of entities that operate in the same or a related line of business as we do. Currently, the executive officers and directors, as well as the current partners of our investment adviser, Solar Capital Partners, serve as officers and directors of Solar Capital, a publicly-traded BDC. Accordingly, they may have obligations to investors in those entities, including to investors of Solar Capital, the fulfillment of which obligations might not be in the best interests of us or our stockholders. In addition, we note that any affiliate currently existing, or formed in the future, and managed by our investment adviser or any of its affiliates may, notwithstanding different stated investment objectives, have overlapping investment objectives with our own and, accordingly, may invest in asset classes similar to those targeted by us. As a result, Solar Capital Partners may face conflicts in allocating investment opportunities between us and such other entities. Although Solar Capital Partners will endeavor to allocate investment opportunities in a fair and equitable manner, it is possible that, in the future, we may not be given the opportunity to participate in investments made by investment funds managed by our investment, it will be forced to choose which investment fund should make the investment.

We may co-invest on a concurrent basis with Solar Capital, and any other affiliates that our investment adviser has or forms in the future, subject to compliance with applicable regulations and regulatory guidance and our allocation procedures. In certain circumstances, negotiated co-investments may be made only if we receive an order from the SEC permitting us to do so. There can be no assurance that any such order will be obtained.

In the course of our investing activities, we pay management and incentive fees to Solar Capital Partners and reimburse Solar Capital Management for certain expenses it incurs. As a result, investors in our common stock will invest on a gross basis and receive distributions on a net basis after expenses, resulting in a lower rate of return than an investor might achieve through direct investments. Accordingly, there may be times when the management team of Solar Capital Partners has interests that differ from those of our stockholders, giving rise to a conflict.

We have entered into a royalty-free license agreement with our investment adviser, pursuant to which our investment adviser has granted us a non-exclusive license to use the name Solar Senior Capital. Under the License Agreement, we have the right to use the Solar Senior Capital name for so long as Solar Capital Partners or one of its affiliates remains our investment adviser. In addition, we reimburse Solar Capital

44

Management, an affiliate of Solar Capital Partners, our allocable portion of overhead and other expenses incurred by Solar Capital Management in performing its obligations under the Administration Agreement, including rent, the fees and expenses associated with performing compliance functions, and our allocable portion of the compensation of our chief financial officer and any administrative support staff. These arrangements create conflicts of interest that our board of directors must monitor.

We may be obligated to pay our investment adviser incentive compensation even if we incur a loss.

Our investment adviser will be entitled to incentive compensation for each fiscal quarter in an amount equal to a percentage of the excess of our pre-incentive fee net investment income for that quarter (before deducting incentive compensation) above a performance threshold for that quarter. Accordingly, since the performance threshold is based on a percentage of our net asset value, decreases in our net asset value make it easier to achieve the performance threshold. Our pre-incentive fee net investment income for incentive compensation purposes excludes realized and unrealized capital losses or depreciation that we may incur in the fiscal quarter, even if such capital losses or depreciation result in a net loss on our statement of operations for that quarter. Thus, we may be required to pay Solar Capital Partners incentive compensation for a fiscal quarter even if there is a decline in the value of our portfolio or we incur a net loss for that quarter.

Our incentive fee may induce Solar Capital Partners to pursue speculative investments.

The incentive fee payable by us to Solar Capital Partners may create an incentive for Solar Capital Partners to pursue investments on our behalf that are riskier or more speculative than would be the case in the absence of such compensation arrangement. The incentive fee payable to our investment adviser is calculated based on a percentage of our return on invested capital. This may encourage our investment adviser to use leverage to increase the return on our investments. Under certain circumstances, the use of leverage may increase the likelihood of default, which would impair the value of our common stock. In addition, the investment adviser receives the incentive fee based, in part, upon net capital gains realized on our investments. Unlike that portion of the incentive fee based on income, there is no hurdle rate applicable to the portion of the incentive fee based on net capital gains. As a result, the investment adviser may have a tendency to invest more capital in investments that are likely to result in capital gains as compared to income producing securities. Such a practice could result in our investing in more speculative securities than would otherwise be the case, which could result in higher investment losses, particularly during economic downturns.

The incentive fee payable by us to our investment adviser also may induce Solar Capital Partners to invest on our behalf in instruments that have a deferred interest feature, even if such deferred payments would not provide cash necessary to enable us to pay current distributions to our shareholders. Under these investments, we would accrue interest over the life of the investment but would not receive the cash income from the investment until the end of the term. Our net investment income used to calculate the income portion of our investment fee, however, includes accrued interest. Thus, a portion of this incentive fee would be based on income that we have not received in cash. In addition, the catch-up portion of the incentive fee may encourage Solar Capital Partners to accelerate or defer interest payable by portfolio companies from one calendar quarter to another, potentially resulting in fluctuations in timing and dividend amounts.

We may invest, to the extent permitted by law, in the securities and instruments of other investment companies, including private funds, and, to the extent we so invest, will bear our ratable share of any such investment company s expenses, including management and performance fees. We will also remain obligated to pay management and incentive fees to Solar Capital Partners with respect to the assets invested in the securities and instruments of other investment companies. With respect to each of these investments, each of our stockholders will bear his or her share of the management and incentive fee of Solar Capital Partners as well as indirectly bearing the management and performance fees and other expenses of any investment companies in which we invest.

We will become subject to corporate-level income tax if we are unable to qualify and maintain our qualification as a regulated investment company under Subchapter M of the Code.

Although we have elected to be treated as a RIC under Subchapter M of the Code, no assurance can be given that we will continue to be able to qualify for and maintain RIC status. To obtain and maintain RIC tax treatment under the Code, we must meet the following annual distribution, income source and asset diversification requirements.

The annual distribution requirement for a RIC will be satisfied if we distribute to our stockholders on an annual basis at least 90% of our net ordinary income and realized net short-term capital gains in excess of realized net long-term capital losses, if any. Because we may use debt financing, we will be subject to certain asset coverage ratio requirements under the 1940 Act and financial covenants under loan and credit agreements that could, under certain circumstances, restrict us from making distributions necessary to satisfy the distribution requirement. If we are unable to obtain cash from other sources, we could fail to qualify for RIC tax treatment and thus become subject to corporate-level income tax.

The income source requirement will be satisfied if we obtain at least 90% of our income for each year from dividends, interest, gains from the sale of stock or securities or similar sources.

The asset diversification requirement will be satisfied if we meet certain asset diversification requirements at the end of each quarter of our taxable year. Failure to meet those requirements may result in our having to dispose of certain investments quickly in order to prevent the loss of RIC status. Because most of our investments will be in private companies, and therefore will be relatively illiquid, any such dispositions could be made at disadvantageous prices and could result in substantial losses.

If we fail to qualify for RIC tax treatment for any reason and remain or become subject to corporate income tax, the resulting corporate taxes could substantially reduce our net assets, the amount of income available for distribution and the amount of our distributions. Such a failure would have a material adverse effect on us, the net asset value of our common stock and the total return, if any, obtainable from your investment in our common stock. Any net operating losses that we incur in periods during which we qualify as a RIC will not offset net capital gains (i.e., net realized long-term capital gains in excess of net realized short-term capital losses) that we are otherwise required to distribute, and we cannot pass such net operating losses through to our stockholders. In addition, net operating losses that we carry over to a taxable year in which we qualify as a RIC normally cannot offset ordinary income or capital gains.

We may have difficulty satisfying the annual distribution requirement in order to qualify and maintain RIC status if we recognize income before or without receiving cash representing such income.

In accordance with generally accepted accounting principles and tax requirements, we include in income certain amounts that we have not received in cash, such as contractual payment-in-kind (PIK) interest, which represents contractual interest added to a loan balance and due at the end of such loan s term. In addition to the cash yields received on our loans, in some instances, certain loans may also include any of the following: end-of-term payments, exit fees, balloon payment fees or prepayment fees. The increases in loan balances as a result of contractual PIK arrangements are included in income for the period in which such payment-in-kind interest was accrued, which is often in advance of receiving cash payment, and are separately identified on our statements of cash flows. We also may be required to include in income certain other amounts prior to receiving the related cash.

Any warrants that we receive in connection with our debt investments will generally be valued as part of the negotiation process with the particular portfolio company. As a result, a portion of the aggregate purchase price for the debt investments and warrants will be allocated to the warrants that we receive. This will generally result in original issue discount for tax purposes, which we must recognize as ordinary income, increasing the amount that we are required to distribute to qualify for the federal income tax benefits applicable to RICs. Because these warrants generally will not produce distributable cash for us at the same time as we are required to

make distributions in respect of the related original issue discount, we would need to obtain cash from other sources or to pay a portion of our distributions using shares of newly issued common stock, consistent with Internal Revenue Service requirements, to satisfy such distribution requirements.

Other features of the debt instruments that we hold may also cause such instruments to generate an original issue discount, resulting in a dividend distribution requirement in excess of current cash interest received. Since in certain cases we may recognize income before or without receiving cash representing such income, we may have difficulty meeting the RIC tax requirement to distribute at least 90% of our net ordinary income and realized net short-term capital gains in excess of realized net long-term capital losses, if any. Under such circumstances, we may have to sell some of our investments at times we would not consider advantageous, raise additional debt or equity capital or reduce new investment originations to meet these distribution requirements. If we are unable to obtain cash from other sources and are otherwise unable to satisfy such distribution requirements, we may fail to qualify for the federal income tax benefits allowable to RICs and, thus, become subject to a corporate-level income tax on all our income.

Our board of directors is authorized to reclassify any unissued shares of common stock into one or more classes of preferred stock, which could convey special rights and privileges to its owners.

Under the Maryland General Corporation Law and our charter, our board of directors is authorized to classify and reclassify any authorized but unissued shares of stock into one or more classes of stock, including preferred stock. Prior to issuance of shares of each class or series, the board of directors is required by Maryland law and our charter to set the terms, preferences, conversion or other rights, voting powers, restrictions, limitations as to dividends or other distributions, qualifications and terms or conditions of redemption for each class or series. Thus, the board of directors could authorize the issuance of shares of preferred stock with terms and conditions which could have the effect of delaying, deferring or preventing a transaction or a change in control that might involve a premium price for holders of our common stock or otherwise be in their best interest. The cost of any such reclassification would be borne by our existing common stockholders. Certain matters under the 1940 Act require the separate vote of the holders of any issued and outstanding preferred stock. For example, holders of preferred stock would vote separately from the holders of common stock on a proposal to cease operations as a BDC. In addition, the 1940 Act provides that holders of preferred stock are entitled to vote separately from holders of common stock to elect two preferred stock directors. We currently have no plans to issue preferred stock. The issuance of preferred shares convertible into shares of common stock might also reduce the net income and net asset value per share of our common stock upon conversion, provided, that we will only be permitted to issue such convertible preferred stock to the extent we comply with the requirements of Section 61 of the 1940 Act, including obtaining common stockholder approval. These effects, among others, could have an adverse effect on your investment in our common stock.

Provisions of the Maryland General Corporation Law and of our charter and bylaws could deter takeover attempts and have an adverse impact on the price of our common stock.

The Maryland General Corporation Law and our charter and bylaws contain provisions that may discourage, delay or make more difficult a change in control of Solar Senior Capital or the removal of our directors. We are subject to the Maryland Business Combination Act, subject to any applicable requirements of the 1940 Act. Our board of directors has adopted a resolution exempting from the Maryland Business Combination Act any business combination between us and any other person, subject to prior approval of such business combination by our board, including approval by a majority of our disinterested directors. If the resolution exempting business combinations is repealed or our board does not approve a business combination, the Maryland Business Combination Act may discourage third parties from trying to acquire control of us and increase the difficulty of consummating such an offer. Our bylaws exempt from the Maryland Control Share Acquisition Act acquisitions of our stock by any person. If we amend our bylaws to repeal the exemption from the Maryland Control Share Acquisition Act, the Maryland Control Share Acquisition Act also may make it more difficult for a third party to obtain control of us and increase the difficulty of consummating such a transaction. However, we will amend our bylaws to be subject to the Maryland Control Share Act only if our board of directors determines that it would be

in our best interests and if the SEC staff does not object to our determination that our being subject to the Maryland Control Share Act does not conflict with the 1940 Act. The SEC staff has issued informal guidance setting forth its position that certain provisions of the Maryland Control Share Act would, if implemented, violate Section 18(i) of the 1940 Act.

We have also adopted measures that may make it difficult for a third party to obtain control of us, including provisions of our charter classifying our board of directors in three classes serving staggered three-year terms, and authorizing our board of directors to classify or reclassify shares of our stock in one or more classes or series, to cause the issuance of additional shares of our stock, to amend our charter without stockholder approval and to increase or decrease the number of shares of stock that we have authority to issue. These provisions, as well as other provisions of our charter and bylaws, may delay, defer or prevent a transaction or a change in control that might otherwise be in the best interests of our stockholders.

We are highly dependent on information systems and systems failures could significantly disrupt our business, which may, in turn, negatively affect the market price of our common stock and our ability to pay dividends.

Our business is highly dependent on our and third parties communications and information systems. Any failure or interruption of those systems, including as a result of the termination of an agreement with any third-party service providers, could cause delays or other problems in our activities. Our financial, accounting, data processing, backup or other operating systems and facilities may fail to operate properly or become disabled or damaged as a result of a number of factors including events that are wholly or partially beyond our control and adversely affect our business. There could be:

sudden electrical or telecommunications outages;

natural disasters such as earthquakes, tornadoes and hurricanes;

disease pandemics;

events arising from local or larger scale political or social matters, including terrorist acts; and cyber attacks.

These events, in turn, could have a material adverse effect on our operating results and negatively affect the market price of our common stock and our ability to pay dividends to our stockholders.

Our board of directors may change our investment objective, operating policies and strategies without prior notice or stockholder approval.

Our board of directors has the authority to modify or waive certain of our operating policies and strategies without prior notice (except as required by the 1940 Act) and without stockholder approval. However, absent stockholder approval, we may not change the nature of our business so as to cease to be, or withdraw our election as, a BDC. We cannot predict the effect any changes to our current operating policies and strategies would have on our business, operating results and value of our stock. Nevertheless, the effects may adversely affect our business and impact our ability to make distributions.

Our business is subject to increasingly complex corporate governance, public disclosure and accounting requirements that could adversely affect our business and financial results.

We are subject to changing rules and regulations of federal and state government as well as the stock exchange on which our common stock is listed. These entities, including the Public Company Accounting Oversight Board, the SEC and the NASDAQ Stock Market, have issued a significant number of new and increasingly complex requirements and regulations over the course of the last several years and continue to develop additional regulations and requirements in response to laws enacted by Congress.

On July 21, 2010, the Wall Street Reform and Consumer Protection Act, or Dodd-Frank Act, was signed into law. Although passage of the Dodd-Frank Act has resulted in extensive rulemaking and regulatory changes that affect us and the financial industry as a whole, many of its provisions remain subject to extended implementation periods and delayed effective dates and will require extensive rulemaking by regulatory authorities. While the full impact of the Dodd-Frank Act on us and our portfolio companies may not be known for an extended period of time, the Dodd-Frank Act, including future rules implementing its provisions and the interpretation of those rules, along with other legislative and regulatory proposals directed at the financial services industry or affecting taxation that are proposed or pending in the U.S. Congress, may negatively impact the operations, cash flows or financial condition of us or our portfolio companies, impose additional costs on us or our portfolio companies, intensify the regulatory supervision of us or our portfolio companies adversely affect our business or the business of our portfolio companies.

Changes in laws or regulations governing our operations may adversely affect our business.

Changes in the laws or regulations, or the interpretations of the laws and regulations, which govern business development companies, RICs or non-depository commercial lenders could significantly affect our operations and our cost of doing business. We are subject to federal, state and local laws and regulations and are subject to judicial and administrative decisions that affect our operations, including our loan originations, maximum interest rates, fees and other charges, disclosures to portfolio companies, the terms of secured transactions, collection and foreclosure procedures, and other trade practices. If these laws, regulations or decisions change, or if we expand our business into jurisdictions that have adopted more stringent requirements than those in which we currently conduct business, then we may have to incur significant expenses in order to comply or we may have to restrict our operations. In addition, if we do not comply with applicable laws, regulations and decisions, then we may lose licenses needed for the conduct of our business and be subject to civil fines and criminal penalties, any of which could have a material adverse effect upon our business results of operations or financial condition.

Over the last several years, there has been an increase in regulatory attention to the extension of credit outside of the traditional banking sector, raising the possibility that some portion of the non-bank financial sector will be subject to new regulation. While it cannot be known at this time whether these regulations will be implemented or what form they will take, increased regulation of non-bank credit extension could negatively impact our operations, cash flows or financial condition, impose additional costs on us, intensify the regulatory supervision of us or otherwise adversely affect our business.

Our investment adviser can resign on 60 days notice, and we may not be able to find a suitable replacement within that time, resulting in a disruption in our operations that could adversely affect our financial condition, business and results of operations.

Our investment adviser has the right, under the Investment Advisory and Management Agreement, to resign at any time on 60 days written notice, whether we have found a replacement or not. If our investment adviser resigns, we may not be able to find a new investment adviser or hire internal management with similar expertise and ability to provide the same or equivalent services on acceptable terms within 60 days, or at all. If we are unable to do so quickly, our operations are likely to experience a disruption, our financial condition, business and results of operations as well as our ability to pay distributions are likely to be adversely affected and the market price of our shares may decline. In addition, the coordination of our internal management and investment activities is likely to suffer if we are unable to identify and reach an agreement with a single institution or group of executives having the expertise possessed by our investment adviser and its affiliates. Even if we are able to retain comparable management, whether internal or external, the integration of such management and their lack of familiarity with our investment objective may result in additional costs and time delays that may adversely affect our financial condition, business and results of operations.

Item 1B. Unresolved Staff Comments

None.

Item 2. Properties

Our executive offices are located at 500 Park Avenue, New York, New York 10022, and are provided by Solar Capital Management in accordance with the terms of the Administration Agreement. We believe that our office facilities are suitable and adequate for our business as it is presently conducted.

Item 3. Legal Proceedings

We are not currently subject to any material legal proceedings, nor, to our knowledge, is any material legal proceeding threatened against us. From time to time, we may be a party to certain legal proceedings in the ordinary course of business, including proceedings relating to the enforcement of our rights under contracts with our portfolio companies. While the outcome of these legal proceedings cannot be predicted with certainty, we do not expect that these proceedings will have a material effect upon our financial condition or results of operations.

Item 4. Mine Safety Disclosures

Not applicable.

50

PART II

Item 5. Market for Registrant's Common Equity, Related Stockholder Matters and Issuer Purchases of Equity Securities Price Range of Common Stock

Our common stock is traded on the NASDAQ Global Select Market under the symbol SUNS. The following table sets forth, for each fiscal quarter during the last two fiscal years, the net asset value (NAV) per share of our common stock, the high and low closing sale prices for our common stock, such sale prices as a percentage of NAV per share and quarterly distributions per share.

		Price Range			Premium or	
				ъ.	(Discount) of	
				Premium or (Discount) of High Closing Sale	Low Closing Sale Price	
71. 1.000				Price	to	Declared
Fiscal 2013	NAV(1)	High	Low	to NAV(2)	NAV(2)	Dividends(3)
Fourth Quarter	\$ 18.04	\$ 18.87	\$ 17.73	4.6%	(1.7)%	\$ 0.3525
Third Quarter	17.91	19.30	17.68	7.8	(1.3)	0.3525
Second Quarter	18.03	19.37	17.98	7.4	(0.3)	0.3525
First Quarter	18.25	19.45	18.55	6.6	1.6	0.3525
Fiscal 2012						
Fourth Quarter	\$ 18.33	\$ 18.84	\$ 17.10	2.8%	(6.7)%	\$ 0.3525
Third Quarter	18.60	18.42	16.72	(1.0)	(10.1)	0.3375
Second Quarter	18.54	17.19	15.65	(7.3)	(15.6)	0.30
First Quarter	18.45	17.27	15.43	(6.4)	(16.4)	0.30

- (1) Net asset value per share is determined as of the last day in the relevant quarter and therefore may not reflect the net asset value per share on the date of the high and low sales prices. The net asset values shown are based on outstanding shares at the end of each period.
- (2) Calculated as the respective high or low closing sales price divided by NAV and subtracting 1.
- (3) Represents the cash dividend or distribution declared for the specified quarter.

Shares of BDCs may trade at a market price that is less than the value of the net assets attributable to those shares. The possibility that our shares of common stock will trade at a discount from net asset value or at premiums that are unsustainable over the long term are separate and distinct from the risk that our net asset value will decrease. Since our initial public offering on February 24, 2011, our shares of common stock have traded at both a discount and a premium to the net assets attributable to those shares.

The last reported closing market price of our common stock on February 21, 2014 was \$18.58 per share. As of February 21, 2014, we had 4 stockholders of record.

DIVIDENDS

Tax characteristics of all dividends will be reported to shareholders on Form 1099 after the end of the calendar year. Future monthly dividends, if any, will be determined by our Board. We expect that our dividends and distributions to stockholders will generally be from accumulated net investment income and from net realized capital gains, if any, as applicable.

We have elected to be taxed as a RIC under Subchapter M of the Code. To maintain our RIC status, we must distribute at least 90% of our ordinary income and realized net short-term capital gains in excess of realized net long-term capital losses, if any, out of the assets legally available for distribution. In addition, although we

51

currently intend to distribute realized net capital gains (*i.e.*, net long-term capital gains in excess of short-term capital losses), if any, at least annually, out of the assets legally available for such distributions, we may in the future decide to retain such capital gains for investment.

We maintain an opt out dividend reinvestment plan for our common stockholders. As a result, if we declare a dividend, then stockholders cash dividends will be automatically reinvested in additional shares of our common stock, unless they specifically opt out of the dividend reinvestment plan so as to receive cash dividends.

We may not be able to achieve operating results that will allow us to make distributions at a specific level or to increase the amount of these distributions from time to time. In addition, due to the asset coverage test applicable to us as a business development company, we may in the future be limited in our ability to make distributions. Also, our revolving credit facility may limit our ability to declare dividends if we default under certain provisions. If we do not distribute a certain percentage of our income annually, we will suffer adverse tax consequences, including possible loss of the tax benefits available to us as a regulated investment company. In addition, in accordance with U.S. generally accepted accounting principles and tax regulations, we include in income certain amounts that we have not yet received in cash, such as contractual payment-in-kind interest, which represents contractual interest added to the loan balance that becomes due at the end of the loan term, or the accrual of original issue or market discount. Since we may recognize income before or without receiving cash representing such income, we may have difficulty meeting the requirement to distribute at least 90% of our investment company taxable income to obtain tax benefits as a regulated investment company.

With respect to the dividends to stockholders, income from origination, structuring, closing, commitment and certain other upfront fees associated with investments in portfolio companies are treated as taxable income and accordingly, distributed to stockholders.

We cannot assure stockholders that they will receive any dividends and distributions or dividends and distributions at a particular level.

All dividends declared in cash payable to stockholders that are participants in our dividend reinvestment plan are generally automatically reinvested in shares of our common stock. As a result, stockholders that do not participate in the dividend reinvestment plan may experience dilution over time. Stockholders who do not elect to receive dividends in shares of common stock may experience accretion to the net asset value of their shares if our shares are trading at a premium and dilution if our shares are trading at a discount. The level of accretion or discount would depend on various factors, including the proportion of our stockholders who participate in the plan, the level of premium or discount at which our shares are trading and the amount of the dividend payable to a stockholder.

52

The following table reflects dividends and distributions per share on our common stock since our initial public offering:

Date Declared	Record Date	Payment Date	Amount
Fiscal 2014		•	
February 25, 2014	March 20, 2014	April 1, 2014	\$ 0.1175
February 6, 2014	February 20, 2014	February 28, 2014	0.1175
January 9, 2014	January 23, 2014	January 31, 2014	0.1175
Total (2014)			\$ 0.3525
Fiscal 2013			
December 5, 2013	December 19, 2013	January 3, 2014	\$ 0.1175
October 30, 2013	November 21, 2013	December 3, 2013	0.1175
October 8, 2013	October 24, 2013	November 1, 2013	0.1175
September 5, 2013	September 19, 2013	October 2, 2013	0.1175
July 31, 2013	August 22, 2013	September 4, 2013	0.1175
July 9, 2013	July 25, 2013	August 1, 2013	0.1175
June 5, 2013	June 20, 2013	July 2, 2013	0.1175
May 7, 2013	May 23, 2013	June 3, 2013	0.1175
April 8, 2013	April 25, 2013	May 1, 2013	0.1175
February 25, 2013	March 21, 2013	April 2, 2013	0.1175
February 5, 2013	February 21, 2013	March 1, 2013	0.1175
January 8, 2013	January 24, 2013	February 1, 2013	0.1175
Total (2013)			\$ 1.41
Fiscal 2012			
December 6, 2012	December 20, 2012	January 3, 2013	\$ 0.1175
November 1, 2012	November 22, 2012	December 4, 2012	0.1175
October 4, 2012	October 25, 2012	November 2, 2012	0.1175
September 11, 2012	September 20, 2012	October 2, 2012	0.1175
July 31, 2012	August 23, 2012	September 5, 2012	0.115
July 9, 2012	July 19, 2012	August 2, 2012	0.105
June 11, 2012	June 21, 2012	July 2, 2012	0.10
May 1, 2012	May 18, 2012	June 4, 2012	0.10
April 5, 2012	April 18, 2012	May 2, 2012	0.10
February 22, 2012	March 20, 2012	April 3, 2012	0.10
February 3, 2012	February 17, 2012	March 2, 2012	0.10
January 6, 2012	January 19, 2012	February 2, 2012	0.10
Total (2012)			\$ 1.29
Fiscal 2011			
December 6, 2011	December 15, 2011	December 29, 2011	\$ 0.10
November 1, 2011	November 18, 2011	December 2, 2011	0.09
October 7, 2011	October 19, 2011	November 2, 2011	0.08
September 12, 2011	September 20, 2011	October 4, 2011	0.08
August 2, 2011	August 19, 2011	September 2, 2011	0.08
July 7, 2011	July 18, 2011	August 1, 2011	0.07
June 6, 2011	June 16, 2011	June 30, 2011	0.05
Total (2011)			\$ 0.55

53

Sale of Unregistered Securities

Information regarding the Company s sales of equity securities that were not registered under the Securities Act was previously included in the Company s quarterly report on Form 10-Q for the quarter ended March 31, 2011.

STOCK PERFORMANCE GRAPH

This graph compares the return on our common stock with that of the Standard & Poor s 500 Stock Index and the Russell 2000 Financial Services Index, as we do not believe there is an appropriate index of companies with an investment strategy similar to our own with which to compare the return on our common stock, for the period from February 24, 2011 (the date that shares of our common stock began trading on the NASDAQ Global Select Market) through December 31, 2013. The graph assumes that a person invested \$10,000 in each of the following: our common stock (SUNS), the S&P 500 Index, and the Russell 2000 Financial Index. The graph measures total stockholder return, which takes into account both changes in stock price and dividends. It assumes that dividends paid are invested in like securities.

The graph and other information furnished under this Part II Item 5 of this Form 10-K shall not be deemed to be soliciting material or to be filed with the SEC or subject to Regulation 14A or 14C, or to the liabilities of Section 18 of the 1934 Act. The stock price performance included in the above graph is not necessarily indicative of future stock price performance.

54

Item 6. Selected Financial Data

The selected financial and other data below should be read in conjunction with our Management s Discussion and Analysis of Financial Condition and Results of Operations and the consolidated financial statements and notes thereto. Financial information is presented for the fiscal years ended December 31, 2013 and 2012 as well as for the period from January 28, 2011 (commencement of operations) through December 31, 2011. Financial information has been derived from our consolidated financial statements that were audited by KPMG LLP (KPMG), an independent registered public accounting firm.

(\$ in thousands, except per	Year ended December 31,		 ar ended January ember 31, Dec		od from 28, 2011 ⁽¹⁾ to mber 31,
share data)		2013	2012		2011
Income statement data:					
Total investment income	\$	19,765	\$ 20,539	\$	7,890
Total expenses	\$	6,378	\$ 8,046	\$	5,290
Net investment income	\$	13,387	\$ 12,493	\$	2,600
Net realized gain (loss)	\$	(4,978)	\$ 618	\$	(576)
Net change in unrealized gain (loss).	\$	4,209	\$ 801	\$	(2,274)
Net increase (decrease) in net assets resulting from					
operations	\$	12,618	\$ 13,912	\$	(250)
Per share data:					
Net investment income(4)	\$	1.17	\$ 1.32	\$	0.30
Net realized and unrealized gain (loss)(4)	\$	(0.07)	\$ 0.15	\$	(0.33)
Dividends and distributions declared	\$	1.41	\$ 1.29	\$	0.55

	Ι	As of December 31, 2013		As of December 31, 2012		As of eccember 31, 2011
Balance sheet data:						
Total investment portfolio	\$	267,852	\$	212,602	\$	177,749
Cash	\$	2,774	\$	2,647	\$	2,934
Total assets	\$	272,561	\$	217,029	\$	187,395
Debt	\$	61,400	\$	39,100	\$	8,600
Net assets	\$	208,017	\$	174,103	\$	172,435
Per share data:						
Net asset value per share	\$	18.04	\$	18.33	\$	18.15
Other data (unaudited):						
Weighted average annualized yield on income						
producing investments:						
On fair value(2)		7.5%		7.8%		8.5%
On cost(3)		7.8%		7.7%		8.4%
Number of portfolio companies at period end		36		31		21

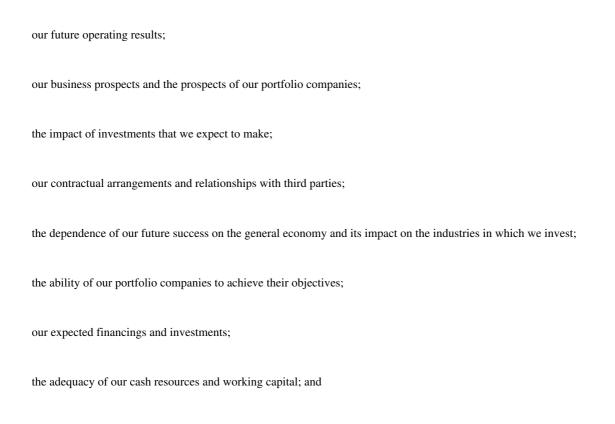
- (1) Commencement of operations
- (2) Throughout this document, the weighted average yield on income producing investments is computed as the (a) annual stated interest on accruing loans and debt securities plus the annual amortization of loan origination fees, original issue discount, and market discount on accruing loans and debt securities divided by (b) total income producing investments at fair value. The weighted average yield is computed as of the balance sheet date and excludes assets on non-accrual status or on a cost recovery basis as of such date.
- (3) For this calculation, the weighted average yield on income producing investments is computed as the (a) annual stated interest on accruing loans and debt securities plus the annual amortization of loan origination fees, original issue discount, and market discount on accruing loans and debt securities divided by (b) total income producing investments at cost. The weighted average yield is computed as of the balance sheet date and excludes assets on non-accrual status or on a cost recovery basis as of such date.

(4) The per-share calculations are based on weighted average shares of 11,423,958, 9,500,100 and 8,627,696 for the years ended December 31, 2013, 2012 and 2011, respectively.

Item 7. Management s Discussion and Analysis of Financial Condition and Results of Operations

The information contained in this section should be read in conjunction with the Selected Financial and Other Data and our Consolidated Financial Statements and notes thereto appearing elsewhere in this report.

Some of the statements in this report constitute forward-looking statements, which relate to future events or our future performance or financial condition. The forward-looking statements contained herein involve risks and uncertainties, including statements as to:



the timing of cash flows, if any, from the operations of our portfolio companies.

We generally use words such as anticipates, believes, expects, intends and similar expressions to identify forward-looking statements. Our acturesults could differ materially from those projected in the forward-looking statements for any reason, including any factors set forth in Risk Factors and elsewhere in this report.

We have based the forward-looking statements included in this report on information available to us on the date of this report, and we assume no obligation to update any such forward-looking statements. Although we undertake no obligation to revise or update any forward-looking statements, whether as a result of new information, future events or otherwise, you are advised to consult any additional disclosures that we may make directly to you or through reports that we in the future may file with the SEC, including any annual reports on Form 10-K, quarterly reports on Form 10-Q and current reports on Form 8-K.

Overview

Solar Senior Capital Ltd. (Solar Senior, the Company, or we), a Maryland corporation formed in December 2010, is a closed-end, externally managed, non-diversified management investment company that has elected to be treated as a business development company (BDC) under the Investment Company Act of 1940, as amended (the 1940 Act). Furthermore, as the Company is an investment company, it continues to apply the

Edgar Filing: Solar Senior Capital Ltd. - Form 10-K

guidance in FASB Accounting Standards Codification (ASC) Topic 946. In addition, for tax purposes the Company has elected to be treated as a regulated investment company (RIC) under Subchapter M of the Internal Revenue Code of 1986, as amended (the Code).

On February 24, 2011, we priced our initial public offering, selling 9.0 million shares, including the underwriters—over-allotment, at a price of \$20.00 per share. Concurrent with this offering, management purchased an additional 500,000 shares through a concurrent private placement, also at \$20.00 per share.

On August 26, 2011, the Company established the SUNS SPV which entered into a \$200 million senior secured revolving credit facility (the Credit Facility) with Citigroup Global Markets Inc. acting as administrative agent. The Credit Facility was scheduled to mature on August 26, 2016 and generally bore interest at the London Interbank Offered Rate (LIBOR) plus 2.25%. The Credit Facility has \$150 million immediately available with an additional \$50 million available under a delayed draw feature. The Credit Facility can also be expanded up to \$600 million and is secured by all of the assets held by the SUNS SPV. Under the terms of the Credit Facility, Solar Senior and the SUNS SPV, as applicable, have made certain customary representations and warranties, and are required to comply with various covenants, including leverage restrictions, reporting requirements and other customary requirements for similar credit facilities. The Credit Facility also includes usual and customary events of default for credit facilities of this nature.

On November 7, 2012, we amended our Credit Facility. As a result of the amendment, the stated interest rate on the Credit Facility was reduced to LIBOR plus 2.00% from LIBOR plus 2.25%, and the Credit Facility continues to have no LIBOR floor requirement. In addition, the amendment reduced certain non-usage fees. The amendment also provided us greater flexibility and extended the final maturity date to November 6, 2017.

We invest primarily in U.S. middle market companies, where we believe the supply of primary capital is limited and the investment opportunities are most attractive. Our investment objective is to seek to maximize current income consistent with the preservation of capital. We seek to achieve our investment objective by investing primarily in senior loans, including first lien, uni-tranche, and second lien debt instruments, made to private middle-market companies whose debt is rated below investment grade, which we refer to collectively as senior loans. We may also invest in debt of public companies that are thinly traded. Under normal market conditions, at least 80% of the value of our net assets (including the amount of any borrowings for investment purposes) will be invested in senior loans. Senior loans typically pay interest at rates which are determined periodically on the basis of a floating base lending rate, primarily LIBOR, plus a premium. Senior loans in which we expect to invest are typically made to U.S. and, to a limited extent, non-U.S. corporations, partnerships and other business entities which operate in various industries and geographical regions. Senior loans typically are rated below investment grade. Securities rated below investment grade are often referred to as leveraged loans or high yield securities, and may be considered high risk compared to debt instruments that are rated investment grade.

We expect to invest in senior loans made primarily to private, leveraged middle-market companies with approximately \$20 million to \$100 million of earnings before income taxes, depreciation and amortization (EBITDA). Our business model is focused primarily on the direct origination of investments through portfolio companies or their financial sponsors. We expect that our investments will generally range between \$5 million and \$30 million each, although we expect that this investment size will vary proportionately with the size of our capital base. In addition, we may invest a portion of our portfolio in other types of investments, which we refer to as opportunistic investments, which are not our primary focus but are intended to enhance our overall returns. These opportunistic investments may include, but are not limited to, direct investments in public companies that are not thinly traded and securities of leveraged companies located in select countries outside of the United States. We may invest up to 30% of our total assets in such opportunistic investments, including senior loans issued by non-U.S. issuers, subject to compliance with our regulatory obligations as a BDC under the 1940 Act.

As of December 31, 2013, our adviser Solar Capital Partners has invested approximately \$3.9 billion in more than 140 different portfolio companies since it was founded in 2006. Over the same period, Solar Capital Partners completed transactions with more than 100 different financial sponsors.

57

Recent Developments

On January 9, 2014, our board of directors declared a monthly dividend of \$0.1175 per share payable on January 31, 2014 to holders of record as of January 23, 2014.

On February 6, 2014, our board of directors declared a monthly dividend of \$0.1175 per share payable on February 28, 2014 to holders of record as of February 20, 2014.

On February 25, 2014, our board of directors declared a monthly dividend of \$0.1175 per share payable on April 1, 2014 to holders of record as of March 20, 2014.

Investments

Our level of investment activity can and does vary substantially from period to period depending on many factors, including the amount of debt and equity capital available to middle market companies, the level of merger and acquisition activity for such companies, the general economic environment and the competitive environment for the types of investments we make. As a BDC, we must not acquire any assets other than qualifying assets specified in the 1940 Act unless, at the time the acquisition is made, at least 70% of our total assets are qualifying assets (with certain limited exceptions). Qualifying assets include investments in eligible portfolio companies. The definition of eligible portfolio company includes certain public companies that do not have any securities listed on a national securities exchange and companies whose securities are listed on a national securities exchange but whose market capitalization is less than \$250 million.

Revenue

We generate revenue primarily in the form of interest income from the securities we hold and capital gains, if any, on investment securities that we may sell. Our debt investments generally have a stated term of three to seven years and typically bear interest at a floating rate usually determined on the basis of a benchmark London interbank offered rate (LIBOR), commercial paper rate, or the prime rate. Interest on our debt investments is generally payable quarterly but may be monthly or semi-annually. In addition, our investments may provide payment-in-kind (PIK) interest. Such amounts of accrued PIK interest are added to the cost of the investment on the respective capitalization dates and generally become due at maturity of the investment or upon the investment being called by the issuer. We may also generate revenue in the form of commitment, origination, structuring fees, fees for providing managerial assistance and, if applicable, consulting fees, etc.

Expenses

All investment professionals of Solar Capital Partners (the Investment Adviser) and their staff, when and to the extent engaged in providing investment advisory and management services to us, and the compensation and routine overhead expenses of that personnel which is allocable to those services are provided and paid for by Solar Capital Partners. We bear all other costs and expenses of our operations and transactions, including those relating to:

investment advisory and management fees;

expenses incurred by Solar Capital Partners payable to third parties, including agents, consultants or other advisors, in monitoring our financial and legal affairs and in monitoring our investments and performing due diligence on our prospective portfolio companies;

calculation of our net asset value (including the cost and expenses of any independent valuation firm utilized);

direct costs and expenses of administration, including independent registered public accounting and legal costs;

Edgar Filing: Solar Senior Capital Ltd. - Form 10-K

costs of preparing and filing reports or other documents with the SEC;

interest payable on debt, if any, incurred to finance our investments;

58

offerings of our common stock and other securities;
registration and listing fees;
fees payable to third parties, including agents, consultants or other advisors, relating to, or associated with, evaluating and making investments;
transfer agent and custodial fees;
taxes;
independent directors fees and expenses;
marketing and distribution-related expenses;
the costs of any reports, proxy statements or other notices to stockholders, including printing and postage costs;
our allocable portion of the fidelity bond, directors and officers/errors and omissions liability insurance, and any other insurance premiums;
organizational costs; and
all other expenses incurred by us or the Administrator in connection with administering our business, such as our allocable portion of overhead under the administration agreement, including rent and our allocable portion of the cost of our chief financial officer and

chief compliance officer and their respective staffs.

We expect our general and administrative operating expenses related to our ongoing operations to increase moderately in dollar terms. During periods of asset growth, we generally expect our general and administrative operating expenses to decline as a percentage of our total assets and increase during periods of asset declines. Incentive fees, interest expense and costs relating to future offerings of securities, among others, may also increase or reduce overall operating expenses based on portfolio performance, interest rate benchmarks, and offerings of our securities relative to comparative periods, among other factors.

Portfolio and Investment Activity

During our fiscal year ended December 31, 2013, we invested \$202.1 million across 26 portfolio companies through a combination of primary and secondary market purchases. This compares to investing \$196.2 million in 28 portfolio companies for the previous fiscal year ended December 31, 2012. Investments sold or prepaid during the fiscal year ended December 31, 2013 totaled \$147.9 million versus \$162.6 million for the fiscal year ended December 31, 2012.

At December 31, 2013, our portfolio consisted of 36 portfolio companies and was invested 89% in senior secured loans, 3% in unsecured loans and 8% in common equity, in each case, measured at fair value versus 31 portfolio companies invested 97% in senior secured loans and 3% in unsecured loans at December 31, 2012.

Edgar Filing: Solar Senior Capital Ltd. - Form 10-K

The weighted average yields on our portfolio of investments were 7.5% and 7.8%, respectively, at December 31, 2013 and December 31, 2012 measured at fair value.

At December 31, 2013, 92.8% or \$244.1 million of our income-producing investment portfolio* is floating rate and 7.2% or \$19.0 million is fixed rate, measured at fair value. At December 31, 2012, 98.2% or \$208.8 million of our income-producing investment portfolio is floating rate and 1.8% or \$3.8 million is fixed rate, measured at fair value.

Since the initial public offering of Solar Senior Capital Ltd. on February 24, 2011 and through December 31, 2013, invested capital totaled approximately \$610 million in 59 portfolio companies. Over the same period, Solar Senior Capital Ltd. completed transactions with more than 40 different financial sponsors.

* We have included Gemino Senior Secured Healthcare LLC as 100% floating rate at December 31, 2013.

59

Gemino Senior Secured Healthcare LLC

Pursuant to a definitive agreement, dated September 30, 2013, we acquired Gemino Healthcare Finance, LLC (d/b/a Gemino Senior Secured Healthcare Finance) (Gemino) from affiliates of EDG Partners, D. E. Shaw AQ-SP Series 5-01, L.L.C. and other members of Gemino. Gemino is a commercial finance company that originates, underwrites, and manages primarily secured, asset-based loans for small and mid-sized companies operating in the healthcare industry. Our initial investment in Gemino of \$32.8 million was funded from our existing credit facility. We have an additional \$5.0 million commitment to purchase equity in Gemino (which may be structured as debt or equity in Gemino Senior Secured Healthcare LLC), conditional upon approval of the Gemino board of managers, among other conditions. The current management team of Gemino has committed to lead Gemino and co-invested in the transaction. Gemino s management team has approximately 4% of the equity in Gemino.

Concurrent with the closing of the transaction, Gemino entered into a new, four-year \$100.0 million credit facility, which is expandable to \$150.0 million under its accordion feature. Pro forma for this transaction and at December 31, 2013, Gemino had \$83.0 million outstanding on this credit facility, which is non-recourse to us.

On December 31, 2013, we contributed our 32,839 units in Gemino to a newly formed entity called Gemino Senior Secured Healthcare LLC (Gemino Senior Secured Healthcare). In exchange for this contribution, we received 19,839 units of common equity and \$13.0 million in floating rate secured notes of Gemino Senior Secured Healthcare LLC bearing interest at LIBOR plus 7.50%, maturing on December 31, 2018.

We expect Gemino and Gemino Senior Secured Healthcare to be treated as pass-through entities for tax purposes. Gemino Senior Secured Healthcare is expected to distribute a substantial portion of its current cash earnings to us on a recurring basis.

Gemino Senior Secured Healthcare currently manages a highly diverse portfolio of directly-originated and underwritten senior-secured commitments. As of December 31, 2013, the portfolio totaled approximately \$170.6 million of commitments, of which \$108.6 million were funded. The portfolio consisted of 34 issuers with an average balance outstanding of approximately \$3.2 million. All of the commitments in Gemino Senior Secured Healthcare s portfolio are floating-rate, senior-secured, cash-pay loans. None of these loans were on non-accrual status as of December 31, 2013. For the year ended December 31, 2013, Gemino had net income of \$0.2 million on gross income of \$12.2 million. These results include non-recurring costs related to the acquisition of \$3.2 million for the year ended December 31, 2013, respectively. Due to the timing of non-cash items, there may be material differences between GAAP net income and cash distributions available to shareholders.

Critical Accounting Policies

The preparation of consolidated financial statements and related disclosures in conformity with U.S. GAAP requires management to make estimates and assumptions that affect the reported amounts of assets and liabilities, disclosure of contingent assets and liabilities at the date of the consolidated financial statements, and revenues and expenses during the periods reported. Actual results could materially differ from those estimates. We have identified the following items as critical accounting policies.

Valuation of Portfolio Investments

We conduct the valuation of our assets, pursuant to which our net asset value is determined, at all times consistent with GAAP, and the 1940 Act. Our valuation procedures are set forth in more detail below:

The Company conducts the valuation of its assets in accordance with GAAP and the 1940 Act. The Company generally values its assets on a quarterly basis, or more frequently if required. Investments for which market quotations are readily available on an exchange are valued at the closing price on the date of valuation.

60

The Company may also obtain quotes with respect to certain of its investments from pricing services or brokers or dealers in order to value assets. When doing so, management determines whether the quote obtained is sufficient according to GAAP to determine the fair value of the investment. If determined adequate, the Company uses the quote obtained. Debt investments with remaining maturities of 60 days or less shall each be valued at cost with interest accrued or discount amortized to the date of maturity, unless such valuation, in the judgment of the Investment Adviser, does not represent fair value, in which case such investments shall be valued at fair value as determined in good faith by or under the direction of the Company s board of directors (the Board).

Investments for which reliable market quotations are not readily available or for which the pricing sources do not provide a valuation or methodology or provide a valuation or methodology that, in the judgment of the Investment Adviser or the Board does not represent fair value, each shall be valued as follows: (i) each portfolio company or investment is initially valued by the investment professionals responsible for the portfolio investment; (ii) preliminary valuations are discussed with senior management of the Investment Adviser; (iii) independent valuation firms engaged by, or on behalf of, the Board will conduct independent appraisals and review the Investment Adviser s preliminary valuations and make their own independent assessment for (a) each portfolio investment that, when taken together with all other investments in the same portfolio company, exceeds 10% of estimated total assets, plus available borrowings, as of the end of the most recently completed fiscal quarter, and (b) each portfolio investment that is presently in payment default; (iv) the Board will discuss the valuations and determine the fair value of each investment in our portfolio in good faith based on the input of the Investment Adviser and, where appropriate, the respective independent valuation firm.

The recommendation of fair value generally considers the following factors among others, as relevant: applicable market yields; the nature and realizable value of any collateral; the portfolio company s ability to make payments; the portfolio company s earnings and discounted cash flow; the markets in which the issuer does business; and comparisons to publicly traded securities, among others.

When an external event such as a purchase transaction, public offering or subsequent equity sale occurs, the Company will consider the pricing indicated by the external event to corroborate the valuation. Due to the inherent uncertainty of determining the fair value of investments that do not have a readily available market value, the fair value of the investments may differ significantly from the values that would have been used had a readily available market value existed for such investments, and the differences could be material. Investments of sufficient credit quality purchased within 60 days of maturity are valued at cost plus accreted discount, or minus amortized premium, which is expected to approximate fair value.

Investments are valued utilizing a market approach, an income approach, or both approaches, as appropriate. The market approach uses prices and other relevant information generated by market transactions involving identical or comparable assets or liabilities (including a business). The income approach uses valuation techniques to convert future amounts (for example, cash flows or earnings) to a single present amount (discounted). The measurement is based on the value indicated by current market expectations about those future amounts. In following these approaches, the types of factors that we may take into account in fair value pricing our investments include, as relevant: available current market data, including relevant and applicable market trading and transaction comparables, applicable market yields and multiples, security covenants, call protection provisions, the nature and realizable value of any collateral, the portfolio company s ability to make payments, its earnings and discounted cash flows, the markets in which the portfolio company does business, comparisons of financial ratios of peer companies that are public, M&A comparables, and enterprise values, among other factors. When available, broker quotations and/or quotations provided by pricing services are considered as an input in the valuation process. For the fiscal year ended December 31, 2013, there has been no change to the Company s valuation techniques and the nature of the related inputs considered in the valuation process.

61

Accounting Standards Codification (ASC) Topic 820 classifies the inputs used to measure these fair values into the following hierarchy:

Level 1: Quoted prices in active markets for identical assets or liabilities, accessible by the Company at the measurement date.

<u>Level 2</u>: Quoted prices for similar assets or liabilities in active markets, or quoted prices for identical or similar assets or liabilities in markets that are not active, or other observable inputs other than quoted prices.

Level 3: Unobservable inputs for the asset or liability.

In all cases, the level in the fair value hierarchy within which the fair value measurement in its entirety falls is determined based on the lowest level of input that is significant to the fair value measurement. Our assessment of the significance of a particular input to the fair value measurement in its entirety requires judgment and considers factors specific to each investment.

Determination of fair value involves subjective judgments and estimates. Accordingly, the notes to our consolidated financial statements express the uncertainty with respect to the possible effect of such valuations, and any change in such valuations, on our consolidated financial statements.

Valuation of Credit Facility

The Company has made an irrevocable election to apply the fair value option of accounting to the Credit Facility, in accordance with ASC 825-10. We believe accounting for the Credit Facility at fair value will better align the measurement methodologies of assets and liabilities, which may mitigate certain earnings volatility. As a result of this election, approximately \$2.8 million of costs related to the establishment of the original Credit Facility was expensed during the period January 28, 2011 (commencement of operations) to December 31, 2011, and approximately \$1.0 million was expensed during the year ended December 31, 2012 related to the amendment, rather than being deferred and amortized over the life of the Credit Facility.

Revenue Recognition

The Company records interest income, adjusted for amortization of premium and accretion of discount, on an accrual basis. Investments that are expected to pay regularly scheduled interest in cash are generally placed on non-accrual status when principal or interest cash payments are past due 30 days or more and/or when it is no longer probable that principal or interest cash payments will be collected. Such non-accrual investments are restored to accrual status if past due principal and interest are paid in cash, and in management s judgment, are likely to continue timely payment of their remaining interest obligations. Interest cash payments received on designated investments may be recognized as income or applied to principal depending upon management s judgment. Some of our investments may have contractual PIK interest. PIK interest computed at the contractual rate is accrued into income and reflected as a receivable up to the capitalization date. PIK investments offer issuers the option at each payment date of making payments in cash or in additional securities. When additional securities are received, they typically have the same terms, including maturity dates and interest rates as the original securities issued. On these payment dates, the Company capitalizes the accrued interest receivable (reflecting such amounts as the basis in the additional securities received). PIK generally becomes due at the maturity of the investment or upon the investment being called by the issuer. At the point the Company believes PIK is not expected to be realized, the PIK investment will be placed on non-accrual status. When a PIK investment is placed on non-accrual status, the accrued, uncapitalized interest is reversed from the related receivable through interest income. The Company does not reverse previously capitalized PIK interest. Upon capitalization, PIK is subject to the fair value estimates associated with their related investments. PIK investments on non-accrual status are restored to accrual status if the Company again believes that PIK is expected to be realized. Loan origination fees, original issue discount, and market discounts are capitalized and

62

amortized into income using the interest method or straight-line, as applicable. Upon the prepayment of a loan, any unamortized loan origination fees are recorded as interest income. We record prepayment premiums on loans and other investments as interest income when we receive such amounts. Capital structuring fees are recorded as other income when earned.

Net Realized Gain or Loss and Net Change in Unrealized Gain or Loss

We generally measure realized gain or loss by the difference between the net proceeds from the repayment or sale and the amortized cost basis of the investment, without regard to unrealized appreciation or depreciation previously recognized, but considering unamortized origination or commitment fees and prepayment penalties. The net change in unrealized gain or loss reflects the change in portfolio investment values during the reporting period, including the reversal of previously recorded unrealized gain or loss, when gains or losses are realized.

Within the context of these critical accounting policies, we are not currently aware of any reasonably likely events or circumstances that would result in materially different amounts being reported.

Income Taxes

Solar Senior Capital Ltd., a U.S. corporation, has elected to be treated as a RIC under Subchapter M of the Code, as amended. In order to qualify as a RIC, among other things, the Company is required to timely distribute to its stockholders at least 90% of investment company taxable income, as defined by the Code, for each year. Depending on the level of taxable income earned in a given tax year, we may choose to carry forward taxable income in excess of current year dividend distributions into the next tax year and pay a 4% excise tax on such income, as required. To the extent that the Company determines that its estimated current year annual taxable income will be in excess of estimated current year dividend distributions, the Company accrues an estimated excise tax, if any, on estimated excess taxable income.

Recent Accounting Pronouncements

In June 2013, the Financial Accounting Standards Board issued Accounting Standards Update 2013-08, Financial Services Investment Companies (Topic 946): Amendments to the Scope, Measurement, and Disclosure Requirements. The update amends the criteria that define an investment company, requires additional disclosures, and seeks to clarify the measurement guidance. Public companies are required to apply ASU 2013-08 prospectively for interim and annual reporting periods beginning after December 15, 2013. Accordingly, the Company has evaluated the impact of the adoption of ASU 2013-08 on its financial statements and disclosures and determined the adoption of ASU 2013-08 will not have a material effect on the Company s financial condition and results of operations.

RESULTS OF OPERATIONS

Results comparisons are for the fiscal years ended December 31, 2013, 2012 and the period January 28, 2011 (commencement of operations) to December 31, 2011.

Investment Income

For the fiscal years ended December 31, 2013, 2012 and the period January 28, 2011 (commencement of operations) to December 31, 2011, gross investment income totaled \$19.8 million, \$20.5 million and \$7.9 million, respectively. The modest decrease in gross investment income from fiscal year 2012 to fiscal year 2013 was primarily due to portfolio yield compression, partially offset by net portfolio growth. The increase in gross investment income from fiscal year 2011 to fiscal year 2012 was primarily due to an increase in the size of the income-producing portfolio as compared to the previous fiscal year combined with having a full fiscal year for 2012 as compared to a partial fiscal 2011.

63

Expenses

Expenses totaled \$6.4 million, \$8.0 million and \$5.3 million, respectively, for the fiscal years ended December 31, 2013, 2012 and the period January 28, 2011 (commencement of operations) to December 31, 2011, of which \$2.7 million, \$2.8 million and \$0.9 million, respectively, were base management fees and performance-based incentive fees and \$1.3 million, \$2.4 million and \$3.0 million, respectively, were interest and other debt related expenses. Administrative services, insurance and other general and administrative expenses totaled \$2.4 million, \$2.8 million and \$1.3 million, respectively, for the fiscal years ended December 31, 2013, 2012 and the period January 28, 2011 (commencement of operations) to December 31, 2011. Operating expenses generally consist of base investment advisory and management fees, insurance expenses, administrative services fees, legal fees, directors fees, audit and tax services expenses, transfer agent fees, and other general and administrative expenses, among others. The decrease in expenses from fiscal 2012 to fiscal 2013 was primarily due to recognizing approximately \$1.0 million in interest costs related to our Credit Facility s amendment in November 2012 as well as from the full fiscal year 2013 benefit of the rate reduction. Additionally, insurance expenses were significantly reduced from fiscal 2012 to fiscal 2013. The increase in expenses from fiscal 2011 to fiscal 2012 was primarily due to a year that saw significant growth in our portfolio of assets and business in general, as compared to our partial first fiscal year of operations in 2011.

Net Investment Income

The Company s net investment income totaled \$13.4 million or \$1.17 per average share, \$12.5 million or \$1.32 per average share and \$2.6 million or \$0.30 per average share, for the fiscal years ended December 31, 2013, 2012 and the period January 28, 2011 (commencement of operations) to December 31, 2011, respectively.

Net Realized Gains (Losses)

The Company had investment sales and prepayments totaling approximately \$147.9 million, \$162.6 million and \$34.2 million, respectively, for the fiscal years ended December 31, 2013, 2012 and the period January 28, 2011 (commencement of operations) to December 31, 2011. Net realized gains (losses) for the fiscal years ended December 31, 2013, 2012 and the period January 28, 2011 (commencement of operations) to December 31, 2011 totaled (\$5.0) million, \$0.6 million and (\$0.6) million, respectively. Net realized losses for fiscal 2013 were primarily related to the restructuring of our investment in Engineering Solutions & Products. Net realized gains for the fiscal year ended 2012 were primarily related to selected sales of assets such as Genesys Telecommunications, KIK Custom Products, and STHI Holdings. Net realized losses incurred in fiscal 2011 were primarily related to our investment in American Airlines.

Net Unrealized Appreciation (Depreciation) on Investments and Cash Equivalents

For the fiscal years ended December 31, 2013, 2012 and the period January 28, 2011 (commencement of operations) to December 31, 2011, net change in unrealized appreciation (depreciation) on the Company s assets and liabilities totaled \$4.2 million, \$0.8 million and (\$2.3) million, respectively. Net unrealized appreciation for fiscal 2013 was primarily attributable to the reversal of unrealized depreciation on our investment in Engineering Solutions & Products, as well as market improvements on our equity investment in Gemino Senior Secured Healthcare LLC. Net unrealized appreciation for fiscal 2012 was primarily attributable to general market improvements, modest yield tightening and overall positive net changes in general portfolio company fundamentals. During fiscal 2011, unrealized depreciation was recorded primarily due to the general market dislocation and the then overall market expectations for pricing increased credit risk.

Net Increase (Decrease) in Net Assets From Operations

For the fiscal years ended December 31, 2013, 2012 and the period January 28, 2011 (commencement of operations) to December 31, 2011, the Company had a net increase (decrease) in net assets resulting from

64

operations of \$12.6 million, \$13.9 million and (\$0.3) million, respectively. For the fiscal years ended December 31, 2013, 2012 and the period January 28, 2011 (commencement of operations) to December 31, 2011, earnings (loss) per average share were \$1.10, \$1.46 and (\$0.03), respectively.

LIQUIDITY AND CAPITAL RESOURCES

The Company s liquidity and capital resources are generally available through its Credit Facility, through periodic follow-on equity offerings, as well as from cash flows from operations, investment sales and pre-payments of investments. At December 31, 2013, the Company had \$61.4 million in borrowings outstanding on its Credit Facility and \$88.6 million of unused capacity, subject to effective borrowing base limits. The Company also has a delayed draw feature on its Credit Facility which may provide an additional \$50.0 million of unused capacity.

On January 18, 2013, the Company closed a follow-on public equity offering of 2.0 million shares of common stock at \$18.85 per share raising approximately \$37.2 million in net proceeds. In the future, the Company may raise additional equity or debt capital, among other considerations. The primary uses of funds will be investments in portfolio companies, reductions in debt outstanding and other general corporate purposes. The issuance of debt or equity securities will depend on future market conditions, funding needs and other factors and there can be no assurance that any such issuance will occur or be successful.

We expect that all current liquidity needs will be met with cash flows from operations, borrowings on our Credit Facility, and other activities.

Cash Equivalents

We deem certain U.S. Treasury bills, repurchase agreements and other high-quality, short-term debt securities as cash equivalents. From time to time, including at the end of each fiscal quarter, we consider using various treasury strategies for our business. One strategy includes taking proactive steps by utilizing cash equivalents with the objective of enhancing our investment flexibility during the following quarter pursuant to Section 55 of the 1940 Act. More specifically, we may purchase U.S. Treasury bills from time-to-time on the last business day of the quarter and typically close out that position on the following business day, settling the sale transaction on a net cash basis with the purchase, subsequent to quarter end. We may also utilize repurchase agreements or other balance sheet transactions, including drawing down on our Credit Facility, as deemed appropriate. The amount of these transactions or such drawn cash for this purpose is excluded from total assets for purposes of computing the asset base upon which the management fee is determined. There were no cash equivalents held as of December 31, 2013.

Debt

Senior Secured Revolving Credit Facility On August 26, 2011, the Company established the SUNS SPV which entered into the Credit Facility with Citigroup Global Markets Inc. acting as administrative agent. The Credit Facility was scheduled to mature on August 26, 2016 and generally bore interest at a rate of LIBOR plus 2.25%. The Credit Facility has \$150 million immediately available with an additional \$50 million available under a delayed draw feature. The Credit Facility can also be expanded up to \$600 million and is secured by all of the assets held by the SUNS SPV. Under the terms of the Credit Facility, Solar Senior and the SUNS SPV, as applicable, have made certain customary representations and warranties, and are required to comply with various covenants, including leverage restrictions, reporting requirements and other customary requirements for similar credit facilities. The Credit Facility also includes usual and customary events of default for credit facilities of this nature.

On November 7, 2012, we amended our Credit Facility. As a result of the amendment, the stated interest rate on the Credit Facility was reduced to LIBOR plus 2.00% from LIBOR plus 2.25%, and the Credit Facility

65

continues to have no LIBOR floor requirement. In addition, the amendment reduced certain non-usage fees. The amendment also provided us greater flexibility and extended the final maturity date to November 6, 2017. At December 31, 2013, the Company was in compliance with all financial and operational covenants required by the Credit Facility.

Contractual Obligations

			(dollars in millio	ons)				
		(dollars in millions Less than						
	Total	1 year	1-3 years	3-5 years	5 years			
Senior Secured Revolving Credit Facility (1)	\$ 61.4	\$	\$	\$ 61.4	\$			

(1) At December 31, 2013, \$88.6 million remained unused. An additional \$50.0 million of capacity is available under the delayed draw feature of the Credit Facility.

Information about our senior securities is shown in the following table as of each year ended December 31 since the Company commenced operations, unless otherwise noted. The indicates information which the SEC expressly does not require to be disclosed for certain types of senior securities.

		Total Amount Outstanding (dollars Asset			Involuntary Liquidating Preference	Average Market Value
Class and Year	in t	in thousands)		verage	Per Unit (3)	Per Unit
Revolving Credit Facility		(1)	Per	Unit (2)	Unit (3)	(4)
Fiscal 2013	\$	61,400	\$	4.388	¢	N/A
	Ф	- ,	Ф	,	Ф	
Fiscal 2012		39,100		5,453		N/A
Fiscal 2011		8,600		21,051		N/A

- (1) Total amount of each class of senior securities outstanding at the end of the period presented.
- (2) The asset coverage ratio for a class of senior securities representing indebtedness is calculated as our consolidated total assets, less all liabilities and indebtedness not represented by senior securities, divided by senior securities representing indebtedness. This asset coverage ratio is multiplied by \$1,000 to determine the Asset Coverage Per Unit. In order to determine the specific Asset Coverage Per Unit for each class of debt, the total Asset Coverage Per Unit was divided based on the amount outstanding at the end of the period for each.
- (3) The amount to which such class of senior security would be entitled upon the involuntary liquidation of the issuer in preference to any security junior to it.
- (4) Not applicable, we do not have senior securities that are registered for public trading.

We have also entered into two contracts under which we have future commitments: the Investment Advisory and Management Agreement, pursuant to which Solar Capital Partners has agreed to serve as our investment adviser, and the Administration Agreement, pursuant to which Solar Capital Management has agreed to furnish us with the facilities and administrative services necessary to conduct our day-to-day operations and provide on our behalf managerial assistance to those portfolio companies to which we are required to provide such assistance. Payments under the Investment Advisory and Management Agreement are equal to (1) a percentage of the value of our average gross assets and (2) a two-part incentive fee. Payments under the Administration Agreement are equal to an amount based upon our allocable portion of Solar Capital Management s overhead in performing its obligations under the Administration Agreement, including rent, technology systems, insurance and our allocable portion of the costs of our chief financial officer and chief compliance officer and their respective staffs. Either party may terminate each of the investment advisory and management agreement and administration agreement without penalty upon 60 days written notice to the other. See note 3 to our Consolidated Financial Statements.

Table of Contents 87

66

Off-Balance Sheet Arrangements

On November 5, 2013, we entered into a commitment to fund a revolving senior secured loan in Engineering Solutions & Products, LLC in the amount of \$1.7 million. As of December 31, 2013, this revolving senior secured loan remained unfunded.

As of December 31, 2013, we have a \$5.0 million commitment to purchase equity in Gemino (which may be structured as debt or equity in Gemino Senior Secured Healthcare LLC), conditional upon approval of the Gemino board of managers, among other conditions.

In the normal course of its business, we trade various financial instruments and may enter into various investment activities with off-balance sheet risk, which include forward foreign currency contracts. Generally, these financial instruments represent future commitments to purchase or sell other financial instruments at specific terms at future dates. These financial instruments contain varying degrees of off-balance sheet risk whereby changes in the market value or our satisfaction of the obligations may exceed the amount recognized in our Statement of Assets and Liabilities.

67

Dividends and Distributions

The following table reflects the cash dividends and distributions per share on our common stock since our initial public offering:

Date Declared	Record Date	Payment Date	Amount
Fiscal 2014	35 1 20 2011		A 0.44==
February 25, 2014	March 20, 2014	April 1, 2014	\$ 0.1175
February 6, 2014	February 20, 2014	February 28, 2014	0.1175
January 9, 2014	January 23, 2014	January 31, 2014	0.1175
Total (2014)			\$ 0.3525
Fiscal 2013			
December 5, 2013	December 19, 2013	January 3, 2014	\$ 0.1175
October 30, 2013	November 21, 2013	December 3, 2013	0.1175
October 8, 2013	October 24, 2013	November 1, 2013	0.1175
September 5, 2013	September 19, 2013	October 2, 2013	0.1175
July 31, 2013	August 22, 2013	September 4, 2013	0.1175
July 9, 2013	July 25, 2013	August 1, 2013	0.1175
June 5, 2013	June 20, 2013	July 2, 2013	0.1175
May 7, 2013	May 23, 2013	June 3, 2013	0.1175
April 8, 2013	April 25, 2013	May 1, 2013	0.1175
February 25, 2013	March 21, 2013	April 2, 2013	0.1175
February 5, 2013	February 21, 2013	March 1, 2013	0.1175
January 8, 2013	January 24, 2013	February 1, 2013	0.1175
Total (2013)			\$ 1.41
Fiscal 2012			
December 6, 2012	December 20, 2012	January 3, 2013	\$ 0.1175
November 1, 2012	November 22, 2012	December 4, 2012	0.1175
October 4, 2012	October 25, 2012	November 2, 2012	0.1175
September 11, 2012	September 20, 2012	October 2, 2012	0.1175
July 31, 2012	August 23, 2012	September 5, 2012	0.115
July 9, 2012	July 19, 2012	August 2, 2012	0.105
June 11, 2012	June 21, 2012	July 2, 2012	0.10
May 1, 2012	May 18, 2012	June 4, 2012	0.10
April 5, 2012	April 18, 2012	May 2, 2012	0.10
February 22, 2012	March 20, 2012	April 3, 2012	0.10
February 3, 2012	February 17, 2012	March 2, 2012	0.10
January 6, 2012	January 19, 2012	February 2, 2012	0.10
Total (2012)			\$ 1.29
Fiscal 2011			
December 6, 2011	December 15, 2011	December 29, 2011	\$ 0.10
November 1, 2011	November 18, 2011	December 2, 2011	0.10
October 7, 2011	October 19, 2011	November 2, 2011	0.09
September 12, 2011	September 20, 2011	October 4, 2011	0.08
August 2, 2011	August 19, 2011	September 2, 2011	0.08
July 7, 2011	July 18, 2011	August 1, 2011	0.08
June 6, 2011	June 16, 2011	June 30, 2011	0.07
Total (2011)			\$ 0.55

68

Tax characteristics of all dividends will be reported to shareholders on Form 1099 after the end of the calendar year. Future quarterly dividends, if any, will be determined by our Board. We expect that our dividends and distributions to stockholders will generally be from accumulated net investment income and from net realized capital gains, if any, as applicable.

We have elected to be taxed as a RIC under Subchapter M of the Code. To maintain our RIC status, we must distribute at least 90% of our ordinary income and realized net short-term capital gains in excess of realized net long-term capital losses, if any, out of the assets legally available for distribution. In addition, although we currently intend to distribute realized net capital gains (*i.e.*, net long-term capital gains in excess of short-term capital losses), if any, at least annually, out of the assets legally available for such distributions, we may in the future decide to retain such capital gains for investment.

We maintain an opt out dividend reinvestment plan for our common stockholders. As a result, if we declare a dividend, then stockholders cash dividends will be automatically reinvested in additional shares of our common stock, unless they specifically opt out of the dividend reinvestment plan so as to receive cash dividends.

We may not be able to achieve operating results that will allow us to make distributions at a specific level or to increase the amount of these distributions from time to time. In addition, due to the asset coverage test applicable to us as a business development company, we may in the future be limited in our ability to make distributions. Also, our revolving credit facility may limit our ability to declare dividends if we default under certain provisions. If we do not distribute a certain percentage of our income annually, we will suffer adverse tax consequences, including possible loss of the tax benefits available to us as a regulated investment company. In addition, in accordance with U.S. generally accepted accounting principles and tax regulations, we include in income certain amounts that we have not yet received in cash, such as contractual payment-in-kind interest, which represents contractual interest added to the loan balance that becomes due at the end of the loan term, or the accrual of original issue or market discount. Since we may recognize income before or without receiving cash representing such income, we may have difficulty meeting the requirement to distribute at least 90% of our investment company taxable income to obtain tax benefits as a regulated investment company.

With respect to the dividends to stockholders, income from origination, structuring, closing, commitment and certain other upfront fees associated with investments in portfolio companies are treated as taxable income and accordingly, distributed to stockholders.

Related Parties

We have entered into a number of business relationships with affiliated or related parties, including the following:

We have entered into an Investment Advisory and Management Agreement with Solar Capital Partners. Mr. Gross, our chairman and chief executive officer, is a managing member and a senior investment professional of, and has financial and controlling interests in, Solar Capital Partners. In addition, Mr. Spohler, our chief operating officer is a managing member and a senior investment professional of, and has financial interests in, Solar Capital Partners.

Solar Capital Management provides us with the office facilities and administrative services necessary to conduct day-to-day operations pursuant to our Administration Agreement. We reimburse Solar Capital Management for the allocable portion of overhead and other expenses incurred by it in performing its obligations under the Administration Agreement, including rent, the fees and expenses associated with performing compliance functions, and the compensation of our chief compliance officer, our chief financial officer and any administrative support staff. Solar Capital Partners, our investment adviser, is the sole member of and controls Solar Capital Management.

We have entered into a license agreement with Solar Capital Partners, pursuant to which Solar Capital Partners has granted us a non-exclusive, royalty-free license to use the name Solar Capital.

69

Solar Capital Partners and its affiliates may also manage other funds in the future that may have investment mandates that are similar, in whole and in part, with ours. For example, Solar Capital Partners presently serves as investment adviser to Solar Capital Ltd., a publicly traded BDC, which to focuses on investing primarily in senior secured loans, mezzanine loans and equity securities. In addition, Michael S. Gross, our chairman and chief executive officer, Bruce Spohler, our chief operating officer, and Richard L. Peteka, our chief financial officer, serve in similar capacities for Solar Capital Ltd. Solar Capital Partners and its affiliates may determine that an investment is appropriate for us and for one or more of those other funds. In such event, depending on the availability of such investment and other appropriate factors, Solar Capital Partners or its affiliates may determine that we should invest side-by-side with one or more other funds. Any such investments will be made only to the extent permitted by applicable law and interpretive positions of the SEC and its staff, and consistent with Solar Capital Partners allocation procedures.

In addition, we have adopted a formal code of ethics that governs the conduct of our officers and directors. Our officers and directors also remain subject to the duties imposed by both the 1940 Act and the Maryland General Corporation Law.

Item 7A. Quantitative and Qualitative Disclosure about Market Risk

We are subject to financial market risks, including changes in interest rates. During the fiscal year ended December 31, 2013, all but two of the loans in our portfolio had floating interest rates. These loans were primarily based on floating LIBOR and typically have durations of one to three months after which they reset to current market interest rates. Most of our loans to portfolio companies have LIBOR floors. The Company also has a revolving credit facility that is based on floating LIBOR and commercial paper rates. Assuming no changes to our balance sheet as of December 31, 2013, a hypothetical one percent increase in LIBOR on our floating rate assets and liabilities would decrease our earnings by approximately three cents per average share over the next twelve months. Assuming no changes to our balance sheet as of December 31, 2013, a hypothetical one-quarter of one percent decrease in LIBOR on our floating rate assets and liabilities would increase our earnings by approximately one cent per average share over the next twelve months. However, we may hedge against interest rate fluctuations from time-to-time by using standard hedging instruments such as futures, options and forward contracts subject to the requirements of the 1940 Act. While hedging activities may insulate us against adverse changes in interest rates, they may also limit our ability to participate in the benefits of lower interest rates with respect to our portfolio of investments.

Increase (Decrease) in LIBOR	(0.25%)	1.00%
Increase (Decrease) in Net Investment Income Per Share Per Year	\$ 0.01	\$ (0.03)

70

Item 8. Consolidated Financial Statements and Supplementary Data INDEX TO CONSOLIDATED FINANCIAL STATEMENTS

Management s Report on Internal Control over Financial Reporting	72
Report of Independent Registered Public Accounting Firm	73
Report of Independent Registered Public Accounting Firm on Internal Control Over Financial Reporting	74
Consolidated Statements of Assets & Liabilities as of December 31, 2013 and December 31, 2012	75
Consolidated Statements of Operations for the year ended December 31, 2013, 2012 and the period January 28, 2011* to December 31,	
<u>2011</u>	76
Consolidated Statements of Changes in Net Assets for the year ended December 31, 2013, 2012 and the period January 28, 2011* to	
December 31, 2011	77
Consolidated Statements of Cash Flows for the year ended December 31, 2013, 2012 and the period January 28, 2011* to December 31,	
<u>2011</u>	78
Consolidated Schedules of Investments as of December 31, 2013 and December 31, 2012	79
Notes to Consolidated Financial Statements	85

* Commencement of operations

71

MANAGEMENT S REPORT ON INTERNAL CONTROL OVER FINANCIAL REPORTING

Management is responsible for establishing and maintaining adequate internal control over financial reporting, and for performing an assessment of the effectiveness of internal control over financial reporting as of December 31, 2013. Internal control over financial reporting is a process designed to provide reasonable assurance regarding the reliability of financial reporting and the preparation of consolidated financial statements for external purposes in accordance with generally accepted accounting principles. The Company s internal control over financial reporting includes those policies and procedures that (i) pertain to assets of the Company; (ii) provide reasonable assurance that transactions are recorded as necessary to permit preparation of consolidated financial statements in accordance with generally accepted accounting principles, and that receipts and expenditures of the Company are being made only in accordance with authorizations of management and directors of the Company; and (iii) provide reasonable assurance regarding prevention or timely detection of unauthorized acquisition, use, or disposition of the Company assets that could have a material effect on the consolidated financial statements.

Management performed an assessment of the effectiveness of the Company s internal control over financial reporting as of December 31, 2013 based upon criteria in Internal Control Integrated Framework issued by the Committee of Sponsoring Organizations of the Treadway Commission (COSO). Based on our assessment, management determined that the Company s internal control over financial reporting was effective as of December 31, 2013 based on the criteria on Internal Control Integrated Framework issued by COSO.

The effectiveness of the Company s internal control over financial reporting as of December 31, 2013 has been audited by KPMG LLP, an independent registered public accounting firm, as stated in their report which appears herein.

72

Report of Independent Registered Public Accounting Firm

The Board of Directors and Shareholders

Solar Senior Capital Ltd.:

We have audited the accompanying consolidated statements of assets and liabilities, including the consolidated schedules of investments, of Solar Senior Capital Ltd. (and subsidiary) (the Company) as of December 31, 2013 and 2012, and the related consolidated statements of operations, changes in net assets and cash flows for the years ended December 31, 2013, 2012 and for the period from January 28, 2011 (commencement of operations) to December 31, 2011. These consolidated financial statements are the responsibility of the Company s management. Our responsibility is to express an opinion on these consolidated financial statements based on our audits.

We conducted our audits in accordance with the standards of the Public Company Accounting Oversight Board (United States). Those standards require that we plan and perform the audit to obtain reasonable assurance about whether the consolidated financial statements are free of material misstatement. An audit includes examining, on a test basis, evidence supporting the amounts and disclosures in the consolidated financial statements. Our procedures included confirmation of securities owned as of December 31, 2013, by correspondence with the custodian, portfolio companies or agents. An audit also includes assessing the accounting principles used and significant estimates made by management, as well as evaluating the overall financial statement presentation. We believe that our audits provide a reasonable basis for our opinion.

In our opinion, the consolidated financial statements referred to above present fairly, in all material respects, the financial position of Solar Senior Capital Ltd. (and subsidiary) as of December 31, 2013 and 2012, and the results of its operations, the changes in its net assets and cash flows for the years ended December 31, 2013, 2012 and for the period from January 28, 2011 (commencement of operations) to December 31, 2011, in conformity with U.S. generally accepted accounting principles.

We also have audited, in accordance with the standards of the Public Company Accounting Oversight Board (United States), Solar Senior Capital Ltd. s internal control over financial reporting as of December 31, 2013, based on criteria established in *Internal Control Integrated Framework*, issued by the Committee of Sponsoring Organizations of the Treadway Commission (COSO), and our report dated February 25, 2014 expressed an unqualified opinion on the effectiveness of the Company s internal control over financial reporting.

/s/ KPMG LLP

New York, New York

February 25, 2014

73

Report of Independent Registered Public Accounting Firm

On Internal Control Over Financial Reporting

The Board of Directors and Shareholders

Solar Senior Capital Ltd.:

We have audited Solar Senior Capital Ltd. s (the Company) internal control over financial reporting as of December 31, 2013, based on criteria established in *Internal Control Integrated Framework* issued by the Committee of Sponsoring Organizations of the Treadway Commission (COSO). Management of the Company is responsible for maintaining effective internal control over financial reporting and for its assessment of the effectiveness of internal control over financial reporting, included in the Annual Report on Form 10-K, and Item 9A, Controls and Procedures Management s Report on Internal Control Over Financial Reporting. Our responsibility is to express an opinion on the Company s internal control over financial reporting based on our audit.

We conducted our audit in accordance with the standards of the Public Company Accounting Oversight Board (United States). Those standards require that we plan and perform the audit to obtain reasonable assurance about whether effective internal control over financial reporting was maintained in all material respects. Our audit included obtaining an understanding of internal control over financial reporting, assessing the risk that a material weakness exists, and testing and evaluating the design and operating effectiveness of internal control based on the assessed risk. Our audit also included performing such other procedures as we considered necessary in the circumstances. We believe that our audit provides a reasonable basis for our opinion.

A company s internal control over financial reporting is a process designed to provide reasonable assurance regarding the reliability of financial reporting and the preparation of consolidated financial statements for external purposes in accordance with U.S. generally accepted accounting principles. A company s internal control over financial reporting includes those policies and procedures that (1) pertain to the maintenance of records that, in reasonable detail, accurately and fairly reflect the transactions and dispositions of the assets of the company; (2) provide reasonable assurance that transactions are recorded as necessary to permit preparation of consolidated financial statements in accordance with generally accepted accounting principles, and that receipts and expenditures of the company are being made only in accordance with authorizations of management and directors of the company; and (3) provide reasonable assurance regarding prevention or timely detection of unauthorized acquisition, use, or disposition of the company s assets that could have a material effect on the consolidated financial statements.

Because of its inherent limitations, internal control over financial reporting may not prevent or detect misstatements. Also, projections of any evaluation of effectiveness to future periods are subject to the risk that controls may become inadequate because of changes in conditions, or that the degree of compliance with the policies or procedures may deteriorate.

In our opinion, Solar Senior Capital Ltd. maintained, in all material respects, effective internal control over financial reporting as of December 31, 2013, based on criteria established in *Internal Control Integrated Framework* issued by COSO.

We also have audited, in accordance with the standards of the Public Company Accounting Oversight Board (United States), the consolidated statements of assets and liabilities of Solar Senior Capital Ltd. (and subsidiary) as of December 31, 2013 and 2012, and the related consolidated statements of operations, changes in net assets and cash flows for the years ended December 31, 2013, 2012 and for the period from January 28, 2011 (commencement of operations) to December 31, 2011, and our report dated February 25, 2014 expressed an unqualified opinion on those consolidated financial statements.

/s/ KPMG LLP

New York, New York

February 25, 2014

SOLAR SENIOR CAPITAL LTD.

CONSOLIDATED STATEMENTS OF ASSETS AND LIABILITIES

(in thousands, except share amounts)

	December 31, 2013		December 31, 2012		
Assets		,		ĺ	
Investments, at fair value:					
Companies less than 5% owned (cost: \$227,868 and \$214,075, respectively)	\$	228,943	\$	212,602	
Companies 5% to 25% owned (cost: \$4,409 and \$0, respectively)		4,409			
Companies more than 25% owned (cost: \$32,839 and \$0, respectively)		34,500			
Total investments (cost: \$265,116 and \$214,075, respectively)		267,852		212,602	
Cash		2,774		2,647	
Receivable for investments sold		2,774		282	
Interest receivable		1,734		1.294	
Prepaid expenses and other assets		201		204	
Total assets	¢	272,561	\$	217,029	
Total assets	\$	272,361	Ф	217,029	
Liabilities					
Credit facility payable (see note 6 and 7)	\$	61,400	\$	39,100	
Dividends payable		1,355		1,116	
Payable for investments purchased				995	
Management fee payable (see note 3)		703		581	
Performance-based incentive fees payable (see note 3)		33		84	
Interest payable		139		121	
Administrative services expense payable (see note 3)		630		431	
Other liabilities and accrued expenses		284		498	
Total liabilities	\$	64,544	\$	42,926	
Net Assets					
Common stock, par value \$0.01 per share, 200,000,000 and 200,000,000 common shares authorized, respectively, and 11,529,303 and 9,500,100 issued and outstanding,					
respectively	\$	115	\$	95	
Paid-in capital in excess of par (see note 2f)		212,663		177,728	
Distributions in excess of net investment income (see note 2f)		(2,750)		(2,247)	
Accumulated net realized loss (see note 2f)		(4,747)			
Net unrealized appreciation (depreciation)		2,736		(1,473)	
Total net assets	\$	208,017	\$	174,103	
Net Asset Value Per Share	\$	18.04	\$	18.33	

See notes to consolidated financial statements.

SOLAR SENIOR CAPITAL LTD.

CONSOLIDATED STATEMENTS OF OPERATIONS

(in thousands, except per share amounts)

	Year ended December 31, 2013		Year ended December 31, 2012		er 31, Decemb	
INVESTMENT INCOME:						
Interest and dividends:						
Companies less than 5% owned	\$	18,941	\$	20,539	\$	7,890
Companies 5% to 25% owned		41				
Companies more than 25% owned		783				
Total investment income		19,765		20,539		7,890
EXPENSES:						
Management fees (see note 3)	\$	2,575	\$	2,216	\$	944
Performance-based incentive fees (see note 3)		113		580		
Interest and other credit facility expenses (see note 7)		1,276		2,446		3,032
Administrative services expense (see note 3)		1,174		983		289
Insurance expense		161		403		341
Other general and administrative expenses		1,079		1,418		684
Total operating expenses		6,378		8,046		5,290
Net investment income	\$	13,387	\$	12,493	\$	2,600
REALIZED AND UNREALIZED GAIN (LOSS) ON INVESTMENTS:	·	,		ŕ	·	Ź
Net realized gain (loss) on investments (companies less than 5% owned)	\$	(4,978)	\$	618	\$	(576)
Net change in unrealized gain (loss) on investments		4,209		801		(2,274)
Net realized and unrealized gain (loss) on investments		(769)		1,419		(2,850)
NET INCREASE (DECREASE) IN NET ASSETS RESULTING FROM OPERATIONS	\$	12,618	\$	13,912	\$	(250)
EARNINGS (LOSS) PER SHARE (see note 5)	\$	1.10	\$	1.46	\$	(0.03)

See notes to consolidated financial statements.

^{*} Commencement of operations

SOLAR SENIOR CAPITAL LTD.

CONSOLIDATED STATEMENTS OF CHANGES IN NET ASSETS

(in thousands, except shares)

		Year ended December 31, 2013		Year ended December 31, 2012		Period nuary 28, 2011* to cember 31, 2011
Increase (Decrease) in net assets resulting from operations:						
Net investment income	\$	13,387	\$	12,493	\$	2,600
Net realized gain (loss)		(4,978)		618		(576)
Net change in unrealized gain (loss)		4,209		801		(2,274)
Net increase (decrease) in net assets resulting from operations		12,618		13,912		(250)
Dividends and distributions to stockholders (see note 9a):		(16,239)		(12,255)		(5,225)
Capital transactions:						
Net proceeds from shares sold		37,200				190,002
Less offering costs		(206)		11		(12,092)
Reinvestment of dividends		541				
Net increase in net assets resulting from capital transactions		37,535		11		177,910
Total increase in net assets		33,914		1,668		172,435
Net assets at beginning of year		174,103		172,435		
Net assets at end of year	\$	208,017	\$	174,103	\$	172,435
Capital share activity:						
Shares sold		2,000,000				9,500,100
Shares issued from reinvestment of dividends		29,203				
Net increase from capital share activity	:	2,029,203				9,500,100

See notes to consolidated financial statements.

^{*} Commencement of operations

SOLAR SENIOR CAPITAL LTD.

CONSOLIDATED STATEMENTS OF CASH FLOWS

(in thousands)

	Year ended December			Year ended December		iod January 28, 2011* to						
		31, 2013		,		,		31, 2012		,		December 31, 2011
Cash Flows from Operating Activities:												
Net increase (decrease) in net assets from operations	\$	12,618	\$	13,912	\$	(250)						
Adjustments to reconcile net increase in net assets from operations:												
Net realized (gain) loss on investments		4,978		(618)		576						
Net change in unrealized (gain) loss on investments		(4,209)		(801)		2,274						
(Increase) decrease in operating assets:												
Purchase of investments	((202,722)		(194,447)		(214,906)						
Proceeds from disposition of investments		146,703		161,013		34,307						
Deferred offering costs				(148)								
Receivable for investments sold		282		4,649		(4,931)						
Interest and dividends receivable		(440)		393		(1,687)						
Prepaid expenses and other assets		3		38		(94)						
Increase (decrease) in operating liabilities:												
Payable for investments purchased		(995)		(3,917)		4,912						
Management fee payable		122		(363)		944						
Performance-based incentive fees payable		(51)		84								
Administrative services expense payable		199		290		141						
Interest payable		18		68		53						
Other liabilities and accrued expenses		(214)		188		310						
Net Cash Used In Operating Activities		(43,708)		(19,659)		(178,351)						
Cash Flows from Financing Activities:												
Cash dividends paid		(15,459)		(11,139)		(5,225)						
Common stock offering costs		(206)		11		(12,092)						
Net proceeds from shares sold		37,200				190,002						
Proceeds from borrowings		194,000		130,383		20,450						
Repayments of borrowings		(171,700)		(99,883)		(11,850)						
Net Cash Provided by Financing Activities		43,835		19,372		181,285						
NET INCREASE (DECREASE) IN CASH AND CASH												
EQUIVALENTS		127		(287)		2,934						
CASH AND CASH EQUIVALENTS AT BEGINNING OF YEAR		2,647		2,934								
CASH AND CASH EQUIVALENTS AT END OF YEAR	\$	2,774	\$	2,647	\$	2,934						
Supplemental disclosure of cash flow information:												
Cash paid for interest	\$	1,258	\$	1,417	\$	184						
Cash paid for income taxes	\$	16	<u> </u>		\$	101						
Cash paid for medilic taxes	Ψ	10	. 0	, ,,	_ Ψ							

Non-cash financing activities consist of the reinvestment of dividends of \$541, \$0 and \$0 for the fiscal years ended December 31, 2013, 2012 and 2011, respectively.

Edgar Filing: Solar Senior Capital Ltd. - Form 10-K

* Commencement of operations

See notes to consolidated financial statements.

78

Total Bank Debt/Senior Secured Investments

SOLAR SENIOR CAPITAL LTD.

CONSOLIDATED SCHEDULE OF INVESTMENTS

December 31, 2013

(in thousands except units)

			Basis Point Spread Above				Fair
Description(1)	Industry	Interest(2)	Index(5)	Maturity	Par Amount	Cost	Value
Bank Debt/Senior Secured							
Investments 114.4%							
ABG Intermediate Holdings 2	Textiles, Apparel & Luxury						
LLC(4)	Goods	6.00%	L+500	6/28/2019	\$ 10,000	\$ 9,950	\$ 9,950
Aderant North America, Inc.(4)	Software	6.25%	L+500	12/20/2018	4,963	4,921	4,963
Advantage Sales and Marketing,							
Inc.	Professional Services	8.25%	L+725	6/17/2018	8,250	8,250	8,332
ALG B.V(4)(6)	Hotels, Restaurants & Leisure	7.00%	L+575	2/28/2019	3,201	3,173	3,201
ALG USA Holdings, LLC(4)	Hotels, Restaurants & Leisure	7.00%	L+575	2/28/2019	4,243	4,205	4,243
AmeriQual Group, LLC	Food Products	7.25%	L+500	3/28/2016	12,193	12,102	11,950
Attachmate Corporation(4)	Software	7.25%	L+575	11/22/2017	10,427	10,273	10,642
Blue Coat Systems, Inc.	Internet Software & Services	9.50%	L+850	6/28/2020	4,500	4,457	4,590
Catapult Learning LLC(4)	Education Services	7.50%	L+600	4/05/2017	3,547	3,504	3,547
Confie Seguros Holding II Co.(4)	Insurance	5.75%	L+450	11/09/2018	11,791	11,658	11,791
CGSC of Delaware Holdings							
Corp.	Insurance	8.25%	L+700	10/16/2020	4,000	3,946	3,960
CT Technologies Intermediate							
Holdings	Health Care Technology	9.25%	L+800	10/05/2020	2,500	2,464	2,500
Engineering Solutions & Products,							
LLC(8)	Aerospace & Defense	8.00%	L+600	5/04/2018	405	405	405
Engineering Solutions & Products,							
LLC 2nd Lien(8)	Aerospace & Defense	8.00%	L+600	11/05/2018	2,637	2,637	2,637
Epic Health Services, Inc(4)	Health Care Services	6.50%	L+525	10/18/2018	7,000	6,933	6,930
Filtration Group Corp	Industrial Conglomerates	8.25%	L+725	11/21/2021	2,000	1,980	2,050
Fulton Holding Corp.(4)	Specialty Retail	8.50%		5/28/2018	15,000	15,101	15,112
Gemino Senior Secured							
Healthcare LLC(6)(7)	Diversified Financial Services	7.75%	L+750	12/31/2018	13,000	13,000	13,000
Global Tel*Link Corp	Communications Equipment	9.00%	L+775	11/23/2020	3,000	2,944	2,872
Hearthside Food Solutions LLC(4)	Food Products	6.50%	L+525	6/07/2018	9,922	9,881	9,922
Hoffmaster Group, Inc.(4)	Paper & Forest Products	6.50%	L+525	1/03/2018	6,263	6,224	6,263
Hoffmaster Group, Inc. 2nd Lien	Paper & Forest Products	10.25%	L+900	1/03/2019	3,000	2,976	2,985
Insight Pharmaceuticals LLC(4)	Personal Products	6.25%	L+500	8/25/2016	7,535	7,535	7,535
JHCI Acquisition, Inc.(4)	Air Freight & Logistics	7.00%	L+575	7/12/2019	8,791	8,670	8,791
KODA Distribution Group Inc.(4)	Distributors	6.00%	L+500	4/09/2018	4,969	4,957	4,969
Landslide Holdings, Inc.(4)	Software	5.25%	L+425	8/9/2019	4,975	4,929	4,975
Marshall Retail Group, LLC(4)	Specialty Retail	8.00%	L+650	10/19/2016	4,327	4,288	4,327
Miller Heiman, Inc(4)	Professional Services	6.75%	L+575	9/30/2019	7,000	6,932	7,000
National Vision, Inc.(4)	Specialty Retail	7.00%	L+575	8/02/2018	9,733	9,623	9,733
Renaissance Learning, Inc.	Education Services	8.75%	L+775	5/14/2021	2,000	1,970	2,024
Securus Technologies, Inc	Communications Equipment	9.00%	L+775	4/30/2021	10,000	9,909	9,947
Shield Finance Co. SARL(3)(4)(6)	IT Services	6.50%	L+525	5/10/2019	9,850	9,754	9,850
Shoes for Crews, Inc.(4)	Footwear	5.50%	L+425	3/27/2017	4,571	4,564	4,571
SLT Environmental, Inc.(4)	Chemicals	9.50%	L+800	5/27/2016	4,874	4,741	3,412
Trident USA Health Services(4)	Health Care Services	6.50%	L+525	7/31/2019	9,975	9,882	9,975
TriNet HR Corp.	Professional Services	8.75%	L+775	2/20/2021	5,000	4,903	5,050
WNA Holdings, Inc	Containers & Packaging	8.50%	L+725	12/07/2020	4,000	3,963	4,000

Table of Contents 102

\$ 237,604 \$ 238,004

Edgar Filing: Solar Senior Capital Ltd. - Form 10-K

Unsecured Bank Debt/Bonds 3.4%								
Apollo Investment Corporation(6)	Diversified Financial Services	5.75%		1/15/2016	\$ 3,650	\$ 3,378	\$	3,883
Asurion Holdco	Insurance	11.00%	L+950	3/2/2019	3,000	2,928		3,098
Total Unsecured Bank Debt/Bond	s					\$ 6,306	\$	6,981
Common Equity 11.0%					Shares/Units			
Gemino Senior Secured								
Healthcare LLC(6)(7)	Diversified Financial Services				19,839	\$ 19,839	\$	21,500
Engineering Solutions & Products,								
LLC(8)	Aerospace & Defense				133,668	1,367		1,367
Total Common Equity						\$ 21,206	\$	22,867
Total Investments(9) 128.8%						\$ 265,116	\$ 2	267,852
Liabilities in Excess of Other Assets	s (28.8%)					ŕ	((59,835)
Net Assets 100.0%							\$ 2	208,017

See notes to consolidated financial statements.

SOLAR SENIOR CAPITAL LTD.

CONSOLIDATED SCHEDULE OF INVESTMENTS (continued)

December 31, 2013

(in thousands)

- (1) We generally acquire our investments in private transactions exempt from registration under the Securities Act of 1933, as amended (the Securities Act). Our investments are therefore generally subject to certain limitations on resale, and may be deemed to be restricted securities under the Securities Act.
- (2) Floating rate debt investments typically bear interest at a rate determined by reference to either the London Interbank Offered Rate (LIBOR or L) index rate or the prime index rate (PRIME or P), and which typically reset monthly, quarterly or semi-annually. For each debt investment we have provided the current interest rate in effect as of December 31, 2013.
- (3) Shield Finance Co. SARL is domiciled in Luxembourg and is denominated in U.S. dollars.
- (4) Indicates an investment that is wholly held by Solar Senior Capital Ltd. through its wholly-owned financing subsidiary SUNS SPV LLC. Such investments are pledged as collateral under the Senior Secured Revolving Credit Facility (see Note 7 to the consolidated financial statements) and are not generally available to the creditors, if any, of Solar Senior Capital Ltd.
- (5) Floating rate instruments accrue interest at a predetermined spread relative to an index, typically the LIBOR or PRIME rate. These instruments are typically subject to a LIBOR or PRIME rate floor.
- (6) Indicates assets that the Company believes may not represent qualifying assets under Section 55(a) of the Investment Company Act of 1940 (1940 Act), as amended.
- (7) Denotes investments in which we are deemed to exercise a controlling influence over the management or policies of a company, as defined in the 1940 Act, due to beneficially owning, either directly or through one or more controlled companies, more than 25% of the outstanding voting securities of the investment. Transactions during the fiscal year ended December 31, 2013 in these controlled investments are as follows:

	Fair Value at December	G		Interest/	Fair Value at December
Name of Issuer	31, 2012	Gross Additions	Gross Reductions	Dividend Income	31, 2013
Gemino Senior Secured Healthcare Finance	\$	\$ 32,839	\$ 32,839	\$	\$
Gemino Senior Secured Healthcare LLC		13,000		3	13,000
Gemino Senior Secured Healthcare LLC (common equity)		19,839		780	21,500
	\$	\$ 65.678	\$ 32.839	\$ 783	\$ 34.500

(8) Denotes investments in which we are an Affiliated Person but not exercising a controlling influence, as defined in the 1940 Act, due to beneficially owning, either directly or through one or more controlled companies, more than 5% but less than 25% of the outstanding voting securities of the investment. Transactions during the year ended December 31, 2013 in these affiliated investments are as follows:

	Fair Value at December			Interest/	Fair Value at December
Name of Issuer	31, 2012	Gross Additions	Gross Reductions	Dividend Income	31, 2013
Engineering Solutions & Products, LLC	\$	\$ 468	\$ 63	\$ 6	\$ 405
Engineering Solutions & Products, LLC 2 nd Lien		3,542	905	35	2,637
Engineering Solutions & Products, LLC (common equity)		1,367			1,367
	\$	\$ 5,377	\$ 968	\$ 41	\$ 4,409

Edgar Filing: Solar Senior Capital Ltd. - Form 10-K

(9) Aggregate net unrealized appreciation for federal income tax purposes is \$826; aggregate gross unrealized appreciation and depreciation for federal tax purposes is \$2,888 and \$2,062, respectively, based on a tax cost of \$267,026.

See notes to consolidated financial statements.

80

Total Investments

SOLAR SENIOR CAPITAL LTD.

$CONSOLIDATED\ SCHEDULE\ OF\ INVESTMENTS\ (continued)$

December 31, 2013

Industry Classification	Percentage of Total Investments (at fair value) as of December 31, 2013
Diversified Financial Services	14.3%
Specialty Retail	10.9%
Food Products	8.2%
Software	7.7%
Professional Services	7.6%
Insurance	7.0%
Health Care Services	6.3%
Communications Equipment	4.8%
Textiles, Apparel & Luxury Goods	3.7%
IT Services	3.7%
Paper & Forest Products	3.4%
Air Freight & Logistics	3.3%
Personal Products	2.8%
Hotels, Restaurants & Leisure	2.8%
Education Services	2.1%
Distributors	1.9%
Internet Software & Services	1.7%
Footwear	1.7%
Aerospace & Defense	1.6%
Containers & Packaging	1.5%
Chemicals	1.3%
Health Care Technology	0.9%
Industrial Conglomerates	0.8%

See notes to consolidated financial statements.

100.0%

81

SOLAR SENIOR CAPITAL LTD.

CONSOLIDATED SCHEDULE OF INVESTMENTS

December 31, 2012

(in thousands)

			Basis Point Spread Above		Par		Fair
Description(1)	Industry	Interest(2)	Index(5)	Maturity	Amount	Cost	Value
Bank Debt/Senior Secured							
Investments 118.1%							
ABB/Concise Optical LLC(4)	Health Care Providers &						
	Services	6.50%	L+525	10/24/2018	\$ 4,000	\$ 3,961	\$ 4,000
Aderant North America, Inc.	Software	7.25%	P+400	12/20/2018	5,000	4,950	4,950
AmeriQual Group, LLC	Food Products	6.50%	L+500	3/28/2016	12,522	12,391	12,522
Amwins Group, LLC	Insurance	9.25%	L+800	12/6/2019	2,500	2,453	2,525
Asurion, LLC	Insurance	9.00%	L+750	5/24/2019	4,793	4,759	4,947
Attachmate Corporation(4)	Software	7.25%	L+575	11/22/2017	11,550	11,344	11,677
Bellisio Foods, Inc.(4)	Food Products	7.00%	L+550	12/16/2017	4,650	4,611	4,650
BJ S Wholesale Club, Inc.	Food & Staples Retailing	9.75%	L+850	3/26/2020	5,000	4,951	5,150
Catapult Learning LLC(4)	Education Services	7.50%	L+600	4/5/2017	3,900	3,841	3,763
Citadel Plastics Holdings,	Chemicals, Plastics &						
Inc.(4)	Rubber	6.75%	L+525	2/28/2018	4,814	4,772	4,814
Confie Seguros Holding II							
Co.(4)	Insurance	6.50%	L+525	11/9/2018	10,000	9,853	9,850
EIG Investors Corp. 2nd Lien	Internet Software &						
	Services	10.25%	L+900	5/9/2020	5,000	4,951	5,000
Engineering Solutions &							
Products, LLC	Aerospace & Defense	8.50%	P+525	4/21/2017	9,941	9,669	5,468
Hearthside Food Solutions							
LLC(4)	Food Products	6.50%	L+525	6/7/2018	10,000	9,950	9,950
Hoffmaster Group, Inc.(4)	Paper & Forest Products	6.50%	L+525	1/3/2018	4,863	4,841	4,838
Hoffmaster Group, Inc. 2nd Lien	Paper & Forest Products	10.25%	L+900	1/3/2019	3,000	2,972	2,970
Insight Pharmaceuticals LLC(4)	Personal & Nondurable						
	Consumer Products	6.25%	L+500	8/26/2016	7,900	7,900	7,900
KIK Custom Products, Inc.	Diversified / Conglomerate						
	Service	8.50%	L+700	5/31/2014	14,725	14,504	14,725
Landslide Holdings, Inc.(4)	Software	7.00%	L+575	6/19/2018	4,875	4,787	4,875
Marshall Retail Group, LLC(4)	Specialty Retail	8.00%	L+650	10/19/2016	4,750	4,694	4,750
National Vision, Inc.(4)	Specialty Retail	7.00%	L+575	8/2/2018	9,925	9,787	9,925
Porex Corporation(4)	Chemicals, Plastics &						
	Rubber	6.75%	L+525	3/31/2015	4,284	4,244	4,284
Renaissance Learning, Inc.(4)	Education Services	5.75%	L+450	11/13/2018	3,990	3,951	3,990
Shield Finance Co. SARL(3,4,6)	IT Services	6.50%	L+525	5/10/2019	9,950	9,817	9,950
Shoes for Crews, Inc.(4)	Textiles & Leather	6.50%	L+500	3/27/2017	4,803	4,793	4,803
SLT Environmental, Inc.(4)	Chemicals, Plastics &						
	Rubber	7.00%	L+550	5/27/2016	9,924	9,819	9,825
Smart Balance, Inc.(4,6)	Food Products	7.00%	L+575	7/2/2018	3,880	3,808	3,919
Sotera Defense Solutions, Inc.	Aerospace & Defense	7.50%	L+600	4/22/2017	7,415	7,359	7,341
Things Remembered, Inc.(4)	Specialty Retail	8.00%	L+650	5/24/2018	8,978	8,814	8,888
TriNet HR Corp.(4)	Professional Services	6.50%	L+525	10/24/2018	10,000	9,951	9,950
Water Pik, Inc(4)		6.75%	L+525	8/10/2017	3,425	3,398	3,425

Edgar Filing: Solar Senior Capital Ltd. - Form 10-K

Personal & Nondurable Consumer Products

Total Bank Debt/Senior	Secured Investments					\$ 207,895	\$ 205,624
Unsecured Bank Debt/Be	onds 4.0%						
Apollo Investment							
Corporation(6)	Finance	5.75%		1/15/2016	3,650	3,262	3,778
Asurion Holdco(7)	Insurance	11.00%	L+950	3/2/2019	3,000	2,918	3,200
Total Unsecured Bank D	Debt/Bonds					\$ 6,180	\$ 6,978
Total Investments 122.1	% (8)					\$ 214,075	\$ 212,602
Liabilities in Excess of O	Other Assets (22.1%)						(38,499)
Net Assets 100.0%							\$ 174,103

See notes to consolidated financial statements.

SOLAR SENIOR CAPITAL LTD.

CONSOLIDATED SCHEDULE OF INVESTMENTS (continued)

December 31, 2012

(in thousands)

- (1) We generally acquire our investments in private transactions exempt from registration under the Securities Act of 1933, as amended (the Securities Act). Our investments are therefore generally subject to certain limitations on resale, and may be deemed to be restricted securities under the Securities Act.
- (2) Variable rate debt investments typically bear interest at a rate determined by reference to either the London Interbank Offer Rate (LIBOR or L) index rate or the prime index rate (PRIME or P), and which typically reset monthly, quarterly or semi-annually. For each debt investment we have provided the current interest rate in effect as of December 31, 2012. As of December 31, 2012 all investments are paying cash interest.
- (3) Shield Finance Co. SARL is domiciled in Luxembourg and is denominated in U.S. dollars. All other investments are domiciled in the United States.
- (4) Indicates an investment that is wholly or partially held by Solar Senior Capital Ltd. through its wholly-owned subsidiary SUNS SPV LLC. Such investments are pledged as collateral under the Senior Secured Revolving Credit Facility (see Note 7 to the consolidated financial statements) and are not generally available to the creditors, if any, of Solar Senior Capital Ltd. The respective par amounts held through SUNS SPV LLC are: ABB/Concise Optical Group \$4,000; Attachmate Corporation \$9,625; Bellisio Foods, Inc. \$3,720; Catapult Learning, LLC \$3,900; Citadel Plastics Holdings, Inc. \$3,851; Confie Seguros Holdings II Co. \$5,000; Hearthside Food Solutions, LLC \$9,000; Hoffmaster Group, Inc. \$3,890; Insight Pharmaceuticals LLC \$5,445; Landslide Holdings, Inc. \$1,950; Marshall Retail \$4,750; National Vision, Inc. \$9,925; Porex Corporation \$4,284; Renaissance Learning, Inc. \$3,990; Shield Finance Co. SARL \$9,950; Shoes for Crews, Inc. \$4,803; SLT Environmental, Inc. \$9,924; Smart Balance, Inc. \$1,940; Things Remembered, Inc. \$8,978; TriNet HR Corporation \$10,000; and WaterPik, Inc. \$3,425. Par balances in excess of these stated amounts are held directly by Solar Senior Capital Ltd.
- (5) Floating rate instruments accrue interest at a predetermined spread relative to an index, typically the LIBOR or PRIME rate. These instruments are typically subject to a LIBOR or PRIME rate floor.
- (6) Indicates assets that the Company believes do not represent qualifying assets under Section 55(a) of the Investment Company Act of 1940, as amended. Qualifying assets must represent at least 70% of the Company s total assets at the time of acquisition of any additional non-qualifying assets.
- (7) Asurion Holdco has the option to pay interest in kind at L+1025 if certain specified conditions are met.
- (8) Aggregate net unrealized depreciation for federal income tax purposes is \$3,918; aggregate gross unrealized appreciation and depreciation for federal tax purposes is \$1,309 and \$5,227, respectively, based on a tax cost of \$216,520.

See notes to consolidated financial statements.

83

Total Investments

SOLAR SENIOR CAPITAL LTD.

CONSOLIDATED SCHEDULE OF INVESTMENTS (continued)

December 31, 2012

(in thousands)

Industry Classification	Percentage of Total Investments (at fair value) as of December 31, 2012
Food Products	14.5%
Specialty Retail	11.1%
Software	10.1%
Insurance	9.7%
Chemicals, Plastics & Rubber	8.9%
Diversified/Conglomerate Service	6.9%
Aerospace & Defense	6.0%
Personal & Nondurable Consumer Products	5.3%
IT Services	4.7%
Professional Services	4.7%
Paper & Forest Products	3.7%
Education Services	3.6%
Food & Staples Retailing	2.4%
Internet Software & Services	2.4%
Textiles & Leather	2.3%
Health Care Providers & Services	1.9%
Finance	1.8%

100.0%

See notes to consolidated financial statements.

SOLAR SENIOR CAPITAL LTD.

NOTES TO CONSOLIDATED FINANCIAL STATEMENTS

December 31, 2013

(in thousands except share and per share amounts)

Note 1. Organization

Solar Senior Capital Ltd. (Solar Senior , the Company , SUNS , we , us , or our), a Maryland corporation formed on December 16, 20 closed-end, externally managed, non-diversified management investment company that has elected to be treated as a business development company (BDC) under the Investment Company Act of 1940 (the 1940 Act). Furthermore, as the Company is an investment company, it continues to apply the guidance in FASB Accounting Standards Codification (ASC) Topic 946. In addition, for tax purposes we have elected to be treated as a regulated investment company (RIC), under the Internal Revenue Code of 1986, as amended (the Code).

On January 28, 2011, Solar Senior was capitalized with initial equity of \$2 and commenced operations. On February 24, 2011, Solar Senior priced its initial public offering, selling 9.0 million shares, including the underwriters over-allotment, at a price of \$20.00 per share. Concurrent with this offering, management purchased an additional 500,000 shares through a private placement, also at \$20.00 per share.

The Company s investment objective is to seek to maximize current income consistent with the preservation of capital. We seek to achieve our investment objective by investing primarily in senior secured loans, including first lien, uni-tranche and second lien debt instruments, made primarily to private middle-market companies whose debt is rated below investment grade, which the Company refers to collectively as senior loans. The Company may also invest in debt of public companies that are thinly traded. Under normal market conditions, at least 80% of the value of the Company s net assets will be invested in senior loans.

Note 2. Significant Accounting Policies

The accompanying consolidated financial statements have been prepared on the accrual basis of accounting in conformity with accounting principles generally accepted in the United States of America (GAAP), and include the accounts of the Company and its wholly-owned subsidiary SUNS SPV LLC, a Delaware limited liability company formed in August 2011. The consolidated financial statements reflect all adjustments and reclassifications which, in the opinion of management, are necessary for the fair presentation of the results of the operations and financial condition for the years presented. All significant intercompany balances and transactions have been eliminated.

The preparation of consolidated financial statements in conformity with accounting principles generally accepted in the United States of America and pursuant to the requirements for reporting on Form 10-K and Regulation S-X, as appropriate, also requires management to make estimates and assumptions that affect the reported amount of assets and liabilities at the date of the financial statements and the reported amounts of income and expenses during the reported periods. Changes in the economic environment, financial markets and any other parameters used in determining these estimates could cause actual results to differ materially.

In the opinion of management, all adjustments, which are of normal recurring nature, considered necessary for the fair presentation of financial statements have been included.

The significant accounting policies consistently followed by the Company are:

- (a) Investment transactions are accounted for on the trade date;
- (b) The Company conducts the valuation of its assets in accordance with GAAP and the 1940 Act. The Company generally values its assets on a quarterly basis, or more frequently if required. Investments for which

85

SOLAR SENIOR CAPITAL LTD.

NOTES TO CONSOLIDATED FINANCIAL STATEMENTS

December 31, 2013

(in thousands except share and per share amounts)

market quotations are readily available on an exchange are valued at the closing price on the date of valuation. The Company may also obtain quotes with respect to certain of its investments from pricing services or brokers or dealers in order to value assets. When doing so, management determines whether the quote obtained is sufficient according to GAAP to determine the fair value of the investment. If determined adequate, the Company uses the quote obtained. Debt investments with remaining maturities of 60 days or less shall each be valued at cost with interest accrued or discount amortized to the date of maturity, unless such valuation, in the judgment of Solar Capital Partners, LLC (the Investment Adviser), does not represent fair value, in which case such investments shall be valued at fair value as determined in good faith by or under the direction of the Company s board of directors (the Board).

Investments for which reliable market quotations are not readily available or for which the pricing sources do not provide a valuation or methodology or provide a valuation or methodology that, in the judgment of the Investment Adviser or the Board does not represent fair value, each shall be valued as follows: (i) each portfolio company or investment is initially valued by the investment professionals responsible for the portfolio investment; (ii) preliminary valuations are discussed with senior management of the Investment Adviser; (iii) independent valuation firms engaged by, or on behalf of, the Board will conduct independent appraisals and review the Investment Adviser s preliminary valuations and make their own independent assessment for (a) each portfolio investment that, when taken together with all other investments in the same portfolio company, exceeds 10% of estimated total assets, plus available borrowings, as of the end of the most recently completed fiscal quarter, and (b) each portfolio investment that is presently in payment default; (iv) the Board will discuss the valuations and determine the fair value of each investment in our portfolio in good faith based on the input of the Investment Adviser and, where appropriate, the respective independent valuation firm.

The recommendation of fair value generally considers the following factors among others, as relevant: applicable market yields; the nature and realizable value of any collateral; the portfolio company s ability to make payments; the portfolio company s earnings and discounted cash flow; the markets in which the issuer does business; and comparisons to publicly traded securities, among others.

When an external event such as a purchase transaction, public offering or subsequent equity sale occurs, the Company will consider the pricing indicated by the external event to corroborate the valuation. Due to the inherent uncertainty of determining the fair value of investments that do not have a readily available market value, the fair value of the investments may differ significantly from the values that would have been used had a readily available market value existed for such investments, and the differences could be material. Investments of sufficient credit quality purchased within 60 days of maturity are valued at cost plus accreted discount, or minus amortized premium, which is expected to approximate fair value.

Investments are valued utilizing a market approach, an income approach, or both approaches, as appropriate. The market approach uses prices and other relevant information generated by market transactions involving identical or comparable assets or liabilities (including a business). The income approach uses valuation techniques to convert future amounts (for example, cash flows or earnings) to a single present amount (discounted). The measurement is based on the value indicated by current market expectations about those future amounts. In following these approaches, the types of factors that we may take into account in fair value pricing our investments include, as relevant: available current market data, including relevant and applicable market trading and transaction comparables, applicable market yields and multiples, security covenants, call protection provisions, the nature and realizable value of any collateral, the portfolio company s ability to make payments, its earnings and discounted cash flows, the markets in which the portfolio company does business, comparisons of financial ratios of peer companies that are public, M&A comparables, and enterprise values, among other factors. When available, broker quotations and/or quotations provided by pricing services are considered as an

SOLAR SENIOR CAPITAL LTD.

NOTES TO CONSOLIDATED FINANCIAL STATEMENTS

December 31, 2013

(in thousands except share and per share amounts)

input in the valuation process. For the fiscal year ended December 31, 2013, there has been no change to the Company s valuation techniques and the nature of the related inputs considered in the valuation process.

ASC Topic 820 classifies the inputs used to measure these fair values into the following hierarchy:

Level 1: Quoted prices in active markets for identical assets or liabilities, accessible by the Company at the measurement date.

<u>Level 2</u>: Quoted prices for similar assets or liabilities in active markets, or quoted prices for identical or similar assets or liabilities in markets that are not active, or other observable inputs other than quoted prices.

Level 3: Unobservable inputs for the asset or liability.

In all cases, the level in the fair value hierarchy within which the fair value measurement in its entirety falls is determined based on the lowest level of input that is significant to the fair value measurement. Our assessment of the significance of a particular input to the fair value measurement in its entirety requires judgment and considers factors specific to each investment.

- (c) Gains or losses on investments are calculated by using the specific identification method.
- (d) The Company records interest, adjusted for amortization of premium and accretion of discount, on an accrual basis. Loan origination fees, original issue discount, and market discounts are capitalized and we amortize such amounts into income using the interest method or on a straight-line basis, as applicable. Upon the prepayment of a loan, any unamortized loan origination fees are recorded as interest income. We record prepayment premiums on loans and other investments as interest income when we receive such amounts. Capital structuring and other fees for services rendered are recorded as income when earned.
- (e) The Company intends to comply with the applicable provisions of the Internal Revenue Code pertaining to regulated investment companies to make distributions of taxable income sufficient to relieve it of substantially all Federal income taxes. The Company, at its discretion, may carry forward taxable income in excess of calendar year distributions and pay a 4% excise tax on this income. The Company will accrue excise tax on such estimated excess taxable income as appropriate.
- (f) Book and tax basis differences relating to stockholder dividends and distributions and other permanent book and tax differences are typically reclassified among the Company s capital accounts. In addition, the character of income and gains to be distributed is determined in accordance with income tax regulations that may differ from GAAP; accordingly at December 31, 2013, \$2,580 was reclassified on our balance sheet between distributions in excess of net investment income and paid-in capital in excess of par; and \$231 was reclassified on our balance sheet between accumulated net realized loss and distributions in excess of net investment income. Total earnings and net asset value are not affected.
- (g) Dividends and distributions to common stockholders are recorded as of the record date. The amount to be paid out as a dividend is determined by the Board. Net realized capital gains, if any, are generally distributed or deemed distributed at least annually.
- (h) In accordance with Regulation S-X Article 6.03 and ASC Topic 810 *Consolidation*, the Company generally will not consolidate its interest in any operating company other than in investment company subsidiaries, certain financing subsidiaries, and controlled operating companies substantially all of whose business consists of providing services to the Company.

87

SOLAR SENIOR CAPITAL LTD.

NOTES TO CONSOLIDATED FINANCIAL STATEMENTS

December 31, 2013

(in thousands except share and per share amounts)

- (i) The accounting records of the Company are maintained in U.S. dollars. Any assets and liabilities denominated in foreign currencies are translated into U.S. dollars based on the rate of exchange of such currencies against U.S. dollars on the date of valuation. The Company will not isolate that portion of the results of operations resulting from changes in foreign exchange rates on investments from the fluctuations arising from changes in market prices of securities held. Such fluctuations would be included with the net realized and unrealized gain or loss from investments. The Company s investments in foreign securities, if any, may involve certain risks, including without limitation: foreign exchange restrictions, expropriation, taxation or other political, social or economic risks, all of which could affect the market and/or credit risk of the investment. In addition, changes in the relationship of foreign currencies to the U.S. dollar can significantly affect the value of these investments in terms of U.S. dollars and therefore the earnings of the Company.
- (j) The Company has made an irrevocable election to apply the fair value option of accounting to its senior secured revolving credit facility (the Credit Facility), in accordance with ASC 825-10 and uses an independent third-party valuation firm to measure its fair value.
- (k) The Company may record origination and other expenses related to certain debt issuances as prepaid assets. These expenses are deferred and amortized using either the effective interest method or the straight-line method over the stated life. The straight-line method may be used on revolving facilities and when it approximates the effective yield method.
- (1) The Company records expenses related to shelf filings and applicable equity offering costs as prepaid assets. These expenses are charged as a reduction of capital upon utilization, in accordance with ASC 946-20-25.
- (m) Investments that are expected to pay regularly scheduled interest in cash are generally placed on non-accrual status when principal or interest cash payments are past due 30 days or more and/or when it is no longer probable that principal or interest cash payments will be collected. Such non-accrual investments are restored to accrual status if past due principal and interest are paid in cash, and in management s judgment, are likely to continue timely payment of their remaining principal and interest obligations. Cash interest payments received on designated investments may be recognized as income or applied to principal depending on management s judgment.
- (n) The Company defines cash equivalents as securities that are readily convertible into known amounts of cash and so near their maturity that they present insignificant risk of changes in value because of changes in interest rates. Generally, only securities with a maturity of three months or less from the date of issue would qualify, with limited exceptions. The Company deems that certain U.S. Treasury bills, repurchase agreements and other high-quality, short-term debt securities would qualify as cash equivalents.

Recent Accounting Pronouncements

In June 2013, the Financial Accounting Standards Board issued Accounting Standards Update 2013-08, Financial Services Investment Companies (Topic 946): Amendments to the Scope, Measurement, and Disclosure Requirements. The update amends the criteria that define an investment company, requires additional disclosures, and seeks to clarify the measurement guidance. Public companies are required to apply ASU 2013-08 prospectively for interim and annual reporting periods beginning after December 15, 2013. Accordingly, the Company has evaluated the impact of the adoption of ASU 2013-08 on its financial statements and disclosures and determined the adoption of ASU 2013-08 will not have a material effect on the Company s financial condition and results of operations.

88

SOLAR SENIOR CAPITAL LTD.

NOTES TO CONSOLIDATED FINANCIAL STATEMENTS

December 31, 2013

(in thousands except share and per share amounts)

Note 3. Agreements

Solar Senior has an Investment Advisory and Management Agreement with the Investment Adviser, under which the Investment Adviser manages the day-to-day operations of, and provides investment advisory services to, Solar Senior. For providing these services, the Investment Adviser receives a fee from Solar Senior, consisting of two components—a base management fee and an incentive fee. The base management fee is calculated at an annual rate of 1.00% of gross assets. For services rendered under the Investment Advisory and Management Agreement, the base management fee is payable quarterly in arrears. The base management fee is calculated based on the average value of our gross assets at the end of the two most recently completed calendar quarters. Base management fees for any partial month or quarter will be appropriately pro-rated.

The incentive fee has two parts, as follows: one is calculated and payable quarterly in arrears based on our pre-incentive fee net investment income for the immediately preceding calendar quarter. For this purpose, pre-incentive fee net investment income means interest income, dividend income and any other income (other than fees for providing managerial assistance) accrued during the calendar quarter, minus our operating expenses for the quarter (excluding the incentive fee). Pre-incentive fee net investment income includes, in the case of investments, if any, with a deferred interest feature (such as original issue discount, debt instruments with pay-in-kind interest and zero-coupon securities), accrued income that we have not yet received in cash. Pre-incentive fee net investment income does not include any realized capital gains, computed net of all realized capital losses or unrealized capital depreciation. Pre-incentive fee net investment income, expressed as a rate of return on the value of our net assets at the end of the immediately preceding calendar quarter, is compared to a hurdle of 1.75% per quarter (7.00% annualized). The Company pays the Investment Adviser an incentive fee with respect to pre-incentive fee net investment income for each calendar quarter as follows:

no incentive fee in any calendar quarter in which our pre-incentive fee net investment income does not exceed the hurdle of 1.75%;

50% of pre-incentive fee net investment income with respect to that portion of such pre-incentive fee net investment income, if any, that exceeds the hurdle but is less than 2.9167% in any calendar quarter (11.67% annualized);

and

20% of the amount of pre-incentive fee net investment income, if any, that exceeds 2.9167% in any calendar quarter (11.67% annualized) will be payable to the Investment Adviser.

For the fiscal years ended December 31, 2013, 2012 and for the period January 28, 2011 (commencement of operations) to December 31, 2011, the Company recognized \$2,575, \$2,216 and \$944, respectively, in base management fees and \$113, \$580 and \$0, respectively, in performance-based incentive fees.

The second part of the incentive fee is determined and payable in arrears as of the end of each calendar year (or upon termination of the Investment Advisory Agreement, as of the termination date) and will equal 20% of the Company s cumulative realized capital gains less cumulative realized capital losses, unrealized capital depreciation (unrealized depreciation on a gross investment-by-investment basis at the end of each calendar year) and all net capital gains upon which prior performance-based capital gains incentive fee payments were previously made to the Investment Adviser. For financial statement purposes, the second part of the incentive fee is accrued based upon 20% of cumulative net realized gains and net unrealized capital appreciation. No accrual was required for the fiscal years ended December 31, 2013, 2012 and for the period January 28, 2011 (commencement of operations) to December 31, 2011.

SOLAR SENIOR CAPITAL LTD.

NOTES TO CONSOLIDATED FINANCIAL STATEMENTS

December 31, 2013

(in thousands except share and per share amounts)

Solar Senior has also entered into an Administration Agreement with Solar Capital Management, LLC (the Administrator) under which the Administrator provides administrative services for Solar Senior. For providing these services, facilities and personnel, Solar Senior reimburses the Administrator for Solar Senior s allocable portion of overhead and other expenses incurred by the Administrator in performing its obligations under the Administration Agreement, including rent. The Administrator will also provide, on Solar Senior s behalf, managerial assistance to those portfolio companies to which Solar Senior is required to provide such assistance.

For the fiscal years ended December 31, 2013, 2012 and for the period January 28, 2011 (commencement of operations) to December 31, 2011, the Company recognized expenses under the Administration Agreement of \$1,174, \$983 and \$289, respectively. No managerial assistance fees were accrued or collected for the fiscal years ended December 31, 2013, 2012 and for the period January 28, 2011 (commencement of operations) to December 31, 2011.

Note 4. Net Asset Value Per Share

At December 31, 2013, the Company s total net assets and net asset value per share were \$208,017 and \$18.04, respectively. This compares to total net assets and net asset value per share at December 31, 2012 of \$174,103 and \$18.33, respectively.

Note 5. Earnings (Loss) Per Share

The following table sets forth the computation of basic and diluted earnings (loss) per share, pursuant to ASC 260-10, for the years ended December 31, 2013, 2012 and for the period January 28, 2011 (commencement of operations) to December 31, 2011:

	Dec	r ended eember 31, 2013	Dec	r ended cember 31, 2012	nnuary 28, 2011* to cember 31, 2011
Numerator for basic and diluted earnings (loss) per share:	\$	12,618	\$	13,912	\$ (250)
Denominator for basic and diluted weighted average shares:	11,	423,958	9,	500,100	8,627,696
Basic and diluted net increase (decrease) in net assets					
resulting from operations per average share:	\$	1.10	\$	1.46	\$ (0.03)

Commencement of operations

Note 6. Fair Value

Fair value is defined as the price that would be received to sell an asset or paid to transfer a liability in an orderly transaction between market participants at the measurement date. GAAP establishes a framework for measuring fair value that includes a hierarchy used to classify the inputs used in measuring fair value. The hierarchy prioritizes the inputs to valuation techniques used to measure fair value into three levels. The level in the fair value hierarchy within which the fair value measurement falls is determined based on the lowest level input that is significant to the fair value measurement. The levels of the fair value hierarchy are as follows:

Level 1. Financial assets and liabilities whose values are based on unadjusted quoted prices for identical assets or liabilities in an active market that the Company has the ability to access.

SOLAR SENIOR CAPITAL LTD.

NOTES TO CONSOLIDATED FINANCIAL STATEMENTS

December 31, 2013

(in thousands except share and per share amounts)

Level 2. Financial assets and liabilities whose values are based on quoted prices in markets that are not active or model inputs that are observable either directly or indirectly for substantially the full term of the asset or liability. Level 2 inputs include the following:

- a) Quoted prices for similar assets or liabilities in active markets;
- b) Quoted prices for identical or similar assets or liabilities in non-active markets;
- c) Pricing models whose inputs are observable for substantially the full term of the asset or liability; and
- d) Pricing models whose inputs are derived principally from or corroborated by observable market data through correlation or other means for substantially the full term of the asset or liability.

Level 3. Financial assets and liabilities whose values are based on prices or valuation techniques that require inputs that are both unobservable and significant to the overall fair value measurement. These inputs reflect management s own assumptions about the assumptions a market participant would use in pricing the asset or liability.

When the inputs used to measure fair value fall within different levels of the hierarchy, the level within which the fair value measurement is categorized is based on the lowest level input that is significant to the fair value measurement in its entirety. For example, a Level 3 fair value measurement may include inputs that are observable (Levels 1 and 2) and unobservable (Level 3).

Therefore gains and losses for such assets and liabilities categorized within the Level 3 table below may include changes in fair value that are attributable to both observable inputs (Levels 1 and 2) and unobservable inputs (Level 3).

A review of fair value hierarchy classifications is conducted on a quarterly basis. Changes in the observability of valuation inputs may result in a reclassification for certain financial assets or liabilities. Reclassifications impacting Level 3 of the fair value hierarchy are reported as transfers in/out of the Level 3 category as of the beginning of the quarter in which the reclassifications occur.

The following tables present the balances of assets and liabilities measured at fair value as of December 31, 2013 and 2012:

Fair Value Measurements

As of December 31, 2013

	Level 1	Level 2	Level 3	Total
Assets:				
Bank Debt/Senior Secured Loans	\$	\$ 39,674	\$ 198,330	\$ 238,004
Unsecured Loans / Bonds		6,981		6,981

Edgar Filing: Solar Senior Capital Ltd. - Form 10-K

Common Equity		\$ 22,867	22,867
Total Investments	46,655	221,197	267,852
Credit Facility	\$ \$	\$ 61,400	\$ 61,400

SOLAR SENIOR CAPITAL LTD.

NOTES TO CONSOLIDATED FINANCIAL STATEMENTS

December 31, 2013

(in thousands except share and per share amounts)

Fair Value Measurements

As of December 31, 2012

	Level 1	Level 2	Level 3	Total
Assets:				
Bank Debt/Senior Secured Loans	\$	\$ 21,774	\$ 183,850	\$ 205,624
Unsecured Loans / Bonds		6,978		6,978
Total Investments		28,752	183,850	212,602
Total Investments		20,732	105,050	212,002
G. P. P. W.	Ф	ф	Ф. 20.100	Φ 20 100
Credit Facility	\$	\$	\$ 39,100	\$ 39,100

The following table provides a summary of the changes in fair value of Level 3 assets and liabilities for the year ended December 31, 2013, as well as the portion of gains or losses included in income attributable to unrealized gains or losses related to those assets and liabilities still held at December 31, 2013:

Fair Value Measurements Using Level 3 Inputs

As of December 31, 2013

	 Debt/Senior red Loans	Common Equity		
Fair value, December 31, 2012	\$ 183,850	\$		
Total gains or losses included in earnings:				
Net realized gain (loss)	(5,034)			
Net change in unrealized gain	2,615		1,661	
Purchase of investment securities	147,865		21,206	
Proceeds from dispositions of investment securities	(121,066)			
Transfers in/out of Level 3	(9,900)			
Fair value, December 31, 2013	\$ 198,330	\$	22,867	
Unrealized gains (losses) for the period relating to those Level 3 assets that were still held by the Company at the end of the period:				
Net change in unrealized gain (loss):	\$ (814)	\$	1,661	

During the fiscal year December 31, 2013, our investment in Securus Technologies, Inc. was transferred from Level 3 to Level 2 as a quoted price deemed representative of fair value became available.

Edgar Filing: Solar Senior Capital Ltd. - Form 10-K

The following table shows a reconciliation of the beginning and ending balances for fair valued liabilities measured using significant unobservable inputs (Level 3) for the year ended December 31, 2013:

Credit Facility and Senior Secured Notes	D	ne year ended december 31, 2013
Beginning fair value	\$	39,100
Borrowings		194,000
Repayments		(171,700)
Transfers in/out of Level 3		
Ending fair value	\$	61,400

92

SOLAR SENIOR CAPITAL LTD.

NOTES TO CONSOLIDATED FINANCIAL STATEMENTS

December 31, 2013

(in thousands except share and per share amounts)

The Company has made an irrevocable election to apply the fair value option of accounting to the Credit Facility, in accordance with ASC 825-10. On December 31, 2013, there were borrowings of \$61,400 on the Credit Facility. For the year ended December 31, 2013, the Credit Facility had no net change in unrealized (appreciation) depreciation. The Company uses an independent third-party valuation firm to measure the fair value of our Credit Facility.

The following table provides a summary of the changes in fair value of Level 3 assets and liabilities for the year ended December 31, 2012, as well as the portion of gains or losses included in income attributable to unrealized gains or losses related to those assets and liabilities still held at December 31, 2012:

Fair Value Measurements Using Level 3 Inputs

As of December 31, 2012

	 Debt/Senior ared Loans
Fair value, December 31, 2011	\$ 160,976
Total gains or losses included in earnings:	
Net realized gain	28
Net change in unrealized gain (loss)	(812)
Purchase of investment securities	167,834
Proceeds from dispositions of investment securities	(144,176)
Transfers in/out of Level 3	
Fair value, December 31, 2012	\$ 183,850
Unrealized gains (losses) for the year relating to those Level 3 assets that were still held by the	
Company at the end of the year:	
Net change in unrealized gain (loss)	\$ (652)
ng the year ended December 31, 2012, there were no transfers in and out of Levels 1 and 2.	

The following table shows a reconciliation of the beginning and ending balances for fair valued liabilities measured using significant unobservable inputs (Level 3) for the year ended December 31, 2012:

Credit Facility	Fair Value
Fair value, December 31, 2011	\$ 8,600
Total unrealized appreciation	
Borrowings	130,383
Repayments	(99,883)
Transfers in/out of Level 3	

Edgar Filing: Solar Senior Capital Ltd. - Form 10-K

Fair value, December 31, 2012

\$ 39,100

The Company has made an irrevocable election to apply the fair value option of accounting to the Credit Facility, in accordance with ASC 825-10. On December 31, 2012, there were borrowings of \$39,100 on the Credit Facility. For the year ended December 31, 2012, the Credit Facility had no net change in unrealized (appreciation) depreciation. The Company uses an independent third-party valuation firm to measure the fair value of our Credit Facility.

93

SOLAR SENIOR CAPITAL LTD.

NOTES TO CONSOLIDATED FINANCIAL STATEMENTS

December 31, 2013

(in thousands except share and per share amounts)

Quantitative Information about Level 3 Fair Value Measurements

The Company typically determines the fair value of its performing debt investments utilizing a yield analysis. In a yield analysis, a price is ascribed for each investment based upon an assessment of current and expected market yields for similar investments and risk profiles. Additional consideration is given to current contractual interest rates, relative maturities and other key terms and risks associated with an investment. Among other factors, a significant determinant of risk is the amount of leverage used by the portfolio company relative to the total enterprise value of the company, and the rights and remedies of our investment within each portfolio company.

Significant unobservable quantitative inputs typically used in the fair value measurement of the Company s Level 3 assets and liabilities primarily reflect current market yields, including indices, and readily available quotes from brokers, dealers, and pricing services as indicated by comparable assets and liabilities, as well as enterprise values and earnings before income taxes, depreciation and amortization (EBITDA) multiples of similar companies, and comparable market transactions for equity securities.

Quantitative information about the Company s Level 3 asset and liability fair value measurements as of December 31, 2013 is summarized in the table below:

		ir Value at Jecember	Valuation		
	Asset or Liability	31, 2013	Techniques/Methodology	Unobservable Input	Range (Weighted Average)
Senior Secured / Bank Debt			Yield Analysis/Market Approach/Broker quoted	Market Yields /	5.3% 10.5%
			Enterprise value	Bid-Ask Spreads/	(7.2%)/6.3x
	Asset	\$ 198,330		EBITDA Multiples	21.5x (10.7x)
Common Equity				Enterprise Value	
			Enterprise Value	Multiple of Tangible	6.8x-
			Enterprise value	Multiple of Tangible BV	10.1x(8.8x)/0.9x-
	Asset	\$ 22,867	Price/Tangible Book Value Yield Analysis/Market Approach	Market Yields	2.0x(1.2x)/0.0%- 12.4% (9.0%)
Credit Facility					L+0.5% L+5.5%
	Liability	\$ 61,400	Yield Analysis/Market Approach	Market Yields	(L+2.6%)

Significant increases or decreases in any of the above unobservable inputs in isolation, including unobservable inputs used in deriving bid-ask spreads, if applicable, would result in a significantly lower or higher fair value measurement for such assets and liabilities.

94

SOLAR SENIOR CAPITAL LTD.

NOTES TO CONSOLIDATED FINANCIAL STATEMENTS

December 31, 2013

(in thousands except share and per share amounts)

Quantitative information about the Company s Level 3 asset and liability fair value measurements as of December 31, 2012 is summarized in the table below:

		r Value at ecember	Valuation		
	Asset or Liability	31, 2012	Techniques/Methodology	Unobservable Input	Range (Weighted Average)
Senior Secured / Bank Debt				Market Yields /	5.8% 10.6%
			Yield Analysis/Market Approach/Broker quoted	Bid-Ask Spreads/	(7.8%)/3.6x 7.3x
	Asset	\$ 183,850	Enterprise value	EBITDA Multiples	(5.8x)
Credit Facility					L+0.5% L+5.5%
	Liability	\$ 39,100	Yield Analysis/Market Approach	Market Yields	(L+2.7%)

Significant increases or decreases in any of the above unobservable inputs in isolation, including unobservable inputs used in deriving bid-ask spreads, if applicable, would result in a significantly lower or higher fair value measurement for such assets and liabilities.

Note 7. Debt

Senior Secured Revolving Credit Facility On August 26, 2011, the Company established the SUNS SPV which entered into a \$200,000 senior secured revolving credit facility (the Credit Facility) with Citigroup Global Markets Inc. acting as administrative agent. The Credit Facility was scheduled to mature on August 26, 2016 and generally bore interest at a rate of LIBOR plus 2.25%. The Credit Facility has \$150,000 immediately available with an additional \$50,000 available under a delayed draw feature. The Credit Facility can also be expanded up to \$600,000 and is secured by all of the assets held by the SUNS SPV. Under the terms of the Credit Facility, Solar Senior and the SUNS SPV, as applicable, have made certain customary representations and warranties, and are required to comply with various covenants, including leverage restrictions, reporting requirements and other customary requirements for similar credit facilities. The Credit Facility also includes usual and customary events of default for credit facilities of this nature.

On November 7, 2012, the Company amended the Credit Facility. As a result of the amendment, the stated interest rate on the Credit Facility was reduced to LIBOR plus 2.00% from LIBOR plus 2.25%, and the Credit Facility continues to have no LIBOR floor requirement. In addition, the amendment reduced certain non-usage fees. The amendment also provided us greater flexibility and extended the final maturity date to November 6, 2017.

The Company has made an irrevocable election to apply the fair value option of accounting to the Credit Facility, in accordance with ASC 825-10. Accounting for the Credit Facility at fair value will better align the measurement methodologies of assets and liabilities, which may mitigate certain earnings volatility. ASC 825-10 requires entities to display the fair value of the selected assets and liabilities on the face of the Consolidated Statement of Assets and Liabilities and changes in fair value of the Credit Facility are reported in the Consolidated Statement of Operations. As a result of this election, approximately \$2,800 of costs related to the establishment of the original Credit Facility was expensed during the period January 28, 2011 (commencement of operations) to December 31, 2011, and approximately \$1,000 was expensed during the

Edgar Filing: Solar Senior Capital Ltd. - Form 10-K

year ended December 31, 2012 related to the amendment, rather than being deferred and amortized over the life of the Credit Facility.

The average annualized interest cost for all borrowings for the year ended December 31, 2013 and the year ended December 31, 2012 was 2.20% and 2.48%, respectively. These costs are exclusive of commitment fees and other prepaid expenses, if any, related to establishing or amending the Credit Facility. This average

95

SOLAR SENIOR CAPITAL LTD.

NOTES TO CONSOLIDATED FINANCIAL STATEMENTS

December 31, 2013

(in thousands except share and per share amounts)

annualized interest cost reflects the average interest cost for all outstanding borrowings. The maximum amount borrowed on the Credit Facility during the year ended December 31, 2013 and the year ended December 31, 2012, was \$84,600 and \$74,500, respectively.

Note 8. Financial Highlights and Senior Securities Table

The following is a schedule of financial highlights for the respective periods:

	Year ended December 31, 2013			ear ended cember 31, 2012	Ja: 20	the period nuary 28, 011(a) to ember 31, 2011
Per Share Data:(b)						
Net asset value, beginning of year	\$	18.33	\$	18.15	\$	
Net investment income		1.17		1.31		0.30
Net realized and unrealized gain (loss)		(0.07)		0.15		(0.33)
Net increase (decrease) in net assets resulting from operations		1.10		1.46		(0.03)
Issuance of common stock						20.00
Dividends and distributions to stockholders (see note 9a)		(1.42)		(1.29)		(0.55)
Anti-dilution		0.05				
Offering costs and other		(0.02)		0.01		(1.27)
Net asset value, end of period	\$	18.04	\$	18.33	\$	18.15
Per share market value, end of period	\$	18.22	\$	18.66	\$	15.75
Total Return(c)(d)		5.39%		27.65%		(18.49)%
Net assets, end of period	\$	208,017	\$	174,103	\$	172,435
Shares outstanding, end of period	11	1,529,303	Ģ	9,500,100	!	9,500,100
Ratios to average net assets:						
Net investment income		6.46%		7.14%		1.51%
Operating expenses(d)		2.46%		3.20%		1.31%
Interest and related expenses(d)		0.62%		1.40%		1.77%
Total expenses(d)		3.08%		4.60%		3.08%
Average debt outstanding	\$	41,261	\$	41,439	\$	7,123
Portfolio turnover ratio		56.8%		74.5%		37.0%

Edgar Filing: Solar Senior Capital Ltd. - Form 10-K

- (a) Commencement of operations
- (b) Calculated using the average shares outstanding method.
- (c) Total return is based on the change in market price per share during the period and takes into account any dividends, if any, reinvested in accordance with the dividend reinvestment plan.
- (d) Not annualized for periods less than one year.

Information about our senior securities is shown in the following table as of each year ended December 31 since the Company commenced operations, unless otherwise noted. The indicates information which the SEC expressly does not require to be disclosed for certain types of senior securities.

Class and Year	Total Amount Outstanding(1)	Asset Coverage Per Unit(2)	Involuntary Liquidating Preference Per Unit(3)	Average Market Value Per Unit(4)	
Revolving Credit Facility					
Fiscal 2013	\$ 61,400	\$ 4,388	\$	N/A	
Fiscal 2012	39,100	5,453		N/A	
Fiscal 2011	8,600	21,051		N/A	

96

SOLAR SENIOR CAPITAL LTD.

NOTES TO CONSOLIDATED FINANCIAL STATEMENTS

December 31, 2013

(in thousands except share and per share amounts)

- (1) Total amount of each class of senior securities outstanding at the end of the period presented.
- (2) The asset coverage ratio for a class of senior securities representing indebtedness is calculated as our consolidated total assets, less all liabilities and indebtedness not represented by senior securities, divided by senior securities representing indebtedness. This asset coverage ratio is multiplied by one thousand to determine the Asset Coverage Per Unit. In order to determine the specific Asset Coverage Per Unit for each class of debt, the total Asset Coverage Per Unit was divided based on the amount outstanding at the end of the period for each.
- (3) The amount to which such class of senior security would be entitled upon the involuntary liquidation of the issuer in preference to any security junior to it.
- (4) Not applicable, we do not have senior securities that are registered for public trading.

Note 9(a). Income Tax Information and Distributions to Stockholders

The tax character of dividends for the fiscal years ended December 31, 2013, 2012 and for the period from January 28, 2011 (commencement of operations) through December 31, 2011 were as follows:

	2013	3	2012	ļ	201	1
Ordinary income	\$ 13,674	84.2%	\$ 11,830	96.5%	\$ 5,225	100.0%
Capital gains		0.0%	425	3.5%		0.0%
Return of capital*	2,565	15.8%		0.0%		0.0%
Total dividends	\$ 16,239	100.0%	\$ 12,255	100.0%	\$ 5,225	100.0%

* Represents \$0.22 per share

As of December 31, 2013, 2012 and 2011 the components of accumulated gain and losses on a tax basis were as follows (1):

	2013	2012	2011
Undistributed ordinary income	\$	\$ 1,014	\$ 437
Undistributed long-term net capital gains			
Total undistributed net earnings		1,014	437
Other book/tax temporary differences	(406)	867	
Post-October capital losses(2)	(4,747)		(665)
Net unrealized appreciation (depreciation) investments	826	(3,918)	(2,274)
Total taxable income (loss)	\$ (4,327)	\$ (2,037)	\$ (2,502)

Edgar Filing: Solar Senior Capital Ltd. - Form 10-K

- (1) Tax information for the fiscal years ended December 31, 2013, 2012 and for the period from January 28, 2011 (commencement of operations) through December 31, 2011 are/were estimates and are not final until the Company files its tax returns, typically in September each year.
- (2) As of December 31, 2013, we had a post-October capital loss deferral of \$4,747.

The Company recognizes in its consolidated financial statements the tax effect of a tax position when it is more likely than not, based on the technical merits, that the position will be sustained upon examination. To the best of our knowledge, we did not have any uncertain tax positions that met the recognition or measurement criteria of ASC 740-10-25 nor did we have any unrecognized tax benefits as of the periods presented herein.

97

SOLAR SENIOR CAPITAL LTD.

NOTES TO CONSOLIDATED FINANCIAL STATEMENTS

December 31, 2013

(in thousands except share and per share amounts)

Although we file federal and state tax returns, our major tax jurisdiction is federal. Our tax returns for each of our federal tax years since 2011 remain subject to examination by the Internal Revenue Service and the state department of revenue.

Note 9(b). Other Tax Information (unaudited)

No distributions paid during the fiscal years ended December 31, 2013, 2012 or for the period January 28, 2011 (commencement of operations) to December 31, 2011 were eligible for qualified dividend income treatment or were eligible for the 70% dividends received deduction for corporate stockholders.

Note 10. Gemino Senior Secured Healthcare LLC

Pursuant to a definitive agreement, dated September 30, 2013, we acquired Gemino Healthcare Finance, LLC (d/b/a Gemino Senior Secured Healthcare Finance) (Gemino) from affiliates of EDG Partners, D. E. Shaw AQ-SP Series 5-01, L.L.C. and other members of Gemino. Gemino is a commercial finance company that originates, underwrites, and manages primarily secured, asset-based loans for small and mid-sized companies operating in the healthcare industry. Our initial investment in Gemino of \$32,839 was funded from our existing credit facility. We have an additional \$5,000 commitment to purchase equity in Gemino (which may be structured as debt or equity in Gemino Senior Secured Healthcare LLC), conditional upon approval of the Gemino board of managers, among other conditions. The current management team of Gemino has committed to lead Gemino and co-invested in the transaction. Gemino s management team has approximately 4% of the equity in Gemino.

Concurrent with the closing of the transaction, Gemino entered into a new, four-year \$100,000 credit facility, which is expandable to \$150,000 under its accordion feature. Pro forma for this transaction and at December 31, 2013, Gemino had \$83,000 outstanding on this credit facility, which is non-recourse to us.

On December 31, 2013, we contributed our 32,839 units in Gemino to a newly formed entity called Gemino Senior Secured Healthcare LLC (Gemino Senior Secured Healthcare). In exchange for this contribution, we received 19,839 units of common equity and \$13,000 in floating rate secured notes of Gemino Senior Secured Healthcare LLC bearing interest at LIBOR plus 7.50%, maturing on December 31, 2018.

We expect Gemino and Gemino Senior Secured Healthcare to be treated as pass-through entities for tax purposes. Gemino Senior Secured Healthcare is expected to distribute a substantial portion of its current cash earnings to us on a recurring basis.

Gemino Senior Secured Healthcare currently manages a highly diverse portfolio of directly-originated and underwritten senior-secured commitments. As of December 31, 2013, the portfolio totaled approximately \$170,559 of commitments, of which \$108,559 were funded. The portfolio consisted of 34 issuers with an average balance outstanding of approximately \$3,193. All of the commitments in Gemino Senior Secured Healthcare s portfolio are floating-rate, senior-secured, cash-pay loans. None of these loans were on non-accrual status as of December 31, 2013. For the year ended December 31, 2013, Gemino had net income of \$202 on gross income of \$12,232. These results include non-recurring costs related to the acquisition of \$3,222 for the year ended December 31, 2013, respectively. Due to the timing of non-cash items, there may be material differences between GAAP net income and cash distributions available to shareholders.

SOLAR SENIOR CAPITAL LTD.

NOTES TO CONSOLIDATED FINANCIAL STATEMENTS

December 31, 2013

(in thousands except share and per share amounts)

Note 11. Selected Quarterly Financial Data (unaudited)

Quarter Ended	Invest Inco	ome Per	Net Inve Income	e (loss) Per	Net Realize Unrealize (Loss) on	d Gain Assets Per	Net Inc (Decrea Net Asset Opera	ts From tions Per
	Total	Share	Total	Share	Total	Share	Total	Share
December 31, 2013	\$ 5,654	\$ 0.49	\$ 3,644	\$ 0.32	\$ 1,981	\$ 0.17	\$ 5,624	\$ 0.49
September 30, 2013	4,915	0.43	3,288	0.29	(684)	(0.06)	2,604	0.23
June 30, 2013	4,735	0.41	3,328	0.29	(1,843)	(0.16)	1,485	0.13
March 31, 2013	4,461	0.40	3,127	0.28	(223)	(0.02)	2,904	0.26
December 31, 2012	6,141	0.65	3,425	0.36	(2,670)	(0.28)	755	0.08
September 30, 2012	4,890	0.51	3,001	0.32	806	0.08	3,807	0.40
June 30, 2012	5,599	0.59	3,441	0.36	192	0.02	3,633	0.38
March 31, 2012	3,909	0.41	2,626	0.28	3,091	0.32	5,717	0.60
December 31, 2011	3,554	0.37	2,570	0.27	1,676	0.18	4,246	0.45
September 30, 2011	2,874	0.30	(644)	(0.07)	(4,844)	(0.51)	(5,488)	(0.58)
June 30, 2011	1,405	0.15	794	0.08	180	0.02	974	0.10
March 31, 2011*	57	0.01	(120)	(0.01)	138	0.01	18	0.00

^{*} For the period January 28, 2011 (commencement of operations) to March 31, 2011

Note 12. Commitments and Contingencies

On November 5, 2013 we entered into a commitment to fund a revolving senior secured loan in Engineering Solutions & Products, LLC in the amount of \$1,736. As of December 31, 2013, this revolving senior secured loan remained unfunded.

Also as of December 31, 2013, we have an additional \$5,000 commitment to purchase equity in Gemino Senior Secured Healthcare Finance, conditional upon approval of the Gemino Senior Secured Healthcare Finance board of directors, among other conditions.

Note 13. Subsequent Events

The Company has evaluated the need for disclosures and/or adjustments resulting from subsequent events through the date the consolidated financial statements were issued.

On January 9, 2014, our board of directors declared a monthly dividend of \$0.1175 per share payable on January 31, 2014 to holders of record as of January 23, 2014.

On February 6, 2014, our board of directors declared a monthly dividend of \$0.1175 per share payable on February 28, 2014 to holders of record as of February 20, 2014.

Edgar Filing: Solar Senior Capital Ltd. - Form 10-K

On February 25, 2014, our board of directors declared a monthly dividend of \$0.1175 per share payable on April 1, 2014 to holders of record as of March 20, 2014.

99

Item 9. Changes in and Disagreements with Accountants on Accounting and Financial Disclosure

None.

Item 9A. Controls and Procedures (a) Evaluation of Disclosure Controls and Procedures

As of December 31, 2013 (the end of the period covered by this report), we, including our Chief Executive Officer and Chief Financial Officer, evaluated the effectiveness of the design and operation of our disclosure controls and procedures (as defined in Rule 13a-15(e) of the 1934 Act). Based on that evaluation, our management, including the Chief Executive Officer and Chief Financial Officer, concluded that our disclosure controls and procedures were effective and provided reasonable assurance that information required to be disclosed in our periodic SEC filings is recorded, processed, summarized and reported within the time periods specified in the SEC s rules and forms, and that such information is accumulated and communicated to our management, including our Chief Executive Officer and Chief Financial Officer, as appropriate, to allow timely decisions regarding required disclosure. However, in evaluating the disclosure controls and procedures, management recognized that any controls and procedures, no matter how well designed and operated can provide only reasonable assurance of achieving the desired control objectives, and management necessarily was required to apply its judgment in evaluating the cost-benefit relationship of such possible controls and procedures.

(b) Management s Report on Internal Control Over Financial Reporting

Management s Report on Internal Control Over Financial Reporting, which appears on page 72 of this Form 10-K, is incorporated by reference herein.

(c) Attestation Report of the Independent Registered Public Accounting Firm

Our independent registered public accounting firm, KPMG LLP, has issued an attestation report on the Company s internal control over financial reporting, which is set forth above under the heading Report of Independent Registered Public Accounting Firm on Internal Control Over Financial Reporting in Item 8.

(d) Changes in Internal Controls Over Financial Reporting

Management has not identified any change in the Company s internal control over financial reporting that occurred during the fourth fiscal quarter of 2013 that has materially affected, or is reasonably likely to materially affect, the Company s internal control over financial reporting.

Item 9B. Other Information

None.

100

PART III

We will file a definitive Proxy Statement for our 2014 Annual Meeting of Stockholders with the SEC, pursuant to Regulation 14A, not later than 120 days after the end of our fiscal year. Accordingly, certain information required by Part III has been omitted under General Instruction G (3) to Form 10-K. Only those sections of our definitive Proxy Statement that specifically address the items set forth herein are incorporated by reference.

Item 10. Directors, Executive Officers and Corporate Governance

The information required by Item 10 is hereby incorporated by reference from our definitive Proxy Statement relating to our 2014 Annual Meeting of Stockholders, to be filed with the Securities and Exchange Commission within 120 days following the end of our fiscal year.

Item 11. Executive Compensation

The information required by Item 11 is hereby incorporated by reference from our definitive Proxy Statement relating to our 2014 Annual Meeting of Stockholders, to be filed with the Securities and Exchange Commission within 120 days following the end of our fiscal year.

Item 12. Security Ownership of Certain Beneficial Owners and Management and Related Stockholder Matters

The information required by Item 12 is hereby incorporated by reference from our definitive Proxy Statement relating to our 2014 Annual Meeting of Stockholders, to be filed with the Securities and Exchange Commission within 120 days following the end of our fiscal year.

Item 13. Certain Relationships and Related Transactions, and Director Independence

The information required by Item 13 is hereby incorporated by reference from our definitive Proxy Statement relating to our 2014 Annual Meeting of Stockholders, to be filed with the Securities and Exchange Commission within 120 days following the end of our fiscal year.

Item 14. Principal Accounting Fees and Services

The information required by Item 14 is hereby incorporated by reference from our definitive Proxy Statement relating to our 2014 Annual Meeting of Stockholders, to be filed with the Securities and Exchange Commission within 120 days following the end of our fiscal year.

101

PART IV

Item 15. Exhibits and Financial Statement Schedules

(a) Documents Filed as Part of this Report

Management s Report on Internal Control over Financial Reporting	72
Report of Independent Registered Public Accounting Firm	73
Report of Independent Registered Public Accounting Firm on Internal Control Over Financial Reporting	74
Consolidated Statements of Assets & Liabilities as of December 31, 2013 and December 31, 2012	75
Consolidated Statements of Operations for the year ended December 31, 2013, 2012 and the period January 28, 2011* to December 31,	
2011	76
Consolidated Statements of Changes in Net Assets for the year ended December 31, 2013, 2012 and the period January 28, 2011* to	
December 31, 2011	77
Consolidated Statements of Cash Flows for the year ended December 31, 2013, 2012 and the period January 28, 2011* to December 31,	
2011	78
Consolidated Schedules of Investments as of December 31, 2013 and December 31, 2012	79
Notes to Consolidated Financial Statements	85
(b) Exhibits	

The following exhibits are filed as part of this report or hereby incorporated by reference to exhibits previously filed with the SEC:

Exhibit

Number	Description
3.1	Articles of Amendment and Restatement(1)
3.2	Amended and Restated Bylaws(1)
4.1	Form of Common Stock Certificate(1)
10.1	Dividend Reinvestment Plan(1)
10.2	Investment Advisory and Management Agreement by and between Registrant and Solar Capital Partners, LLC(1)
10.3	Form of Custody Agreement*
10.4	Amended and Restated Administration Agreement by and between Registrant and Solar Capital Management, LLC*
10.5	Form of Indemnification Agreement by and between Registrant and each of its directors(1)
10.6	Trademark License Agreement by and between Registrant and Solar Capital Partners, LLC(1)
10.7	Form of Share Purchase Agreement by and between Registrant and Solar Senior Capital Investors, LLC(1)
10.8	Amendment No. 1 to Share Purchase Agreement by and between Registrant and Solar Senior Capital Investors, LLC(2)
10.9	Form of Contribution Agreement, dated as of August 26, 2011, by and between SUNS SPV LLC, as the contributee, and Solar Senior Capital Ltd., as the contributor.(3)
10.10	Agreement and First Amendment to Loan and Servicing Agreement, dated as of November 7, 2012, by and among the Registrant, as the servicer and the transferor, SUNS SPV LLC, as the borrower, each of the conduit lenders from time to time party thereto, each of the liquidity banks from time to time party thereto, each of the lender agents from time to time party thereto, Citibank, N.A., as the administrative agent and collateral agent, and Wells Fargo Bank, N.A., as the account bank, the collateral custodian and the backup servicer(4)

102

- Form of Loan and Servicing Agreement, dated as of August 26, 2011 (as amended through November 7, 2012), by and among the Registrant, as the servicer and the transferor, SUNS SPV LLC, as the borrower, each of the conduit lenders from time to time party thereto, each of the liquidity banks from time to time party thereto, each of the lender agents from time to time party thereto, Citibank, N.A., as the administrative agent and collateral agent, and Wells Fargo Bank, N.A., as the account bank, the backup servicer and the collateral custodian(4)
- 11.1 Computation of Per Share Earnings*
- 14.1 Code of Ethics(1)
- 14.2 Code of Business Conduct*
- 21.1 Subsidiaries of Solar Senior Capital Ltd.*
- 31.1 Certification of Chief Executive Officer pursuant to Rule 13a-14 of the Securities Exchange Act of 1934, as amended.*
- 31.2 Certification of Chief Financial Officer pursuant to Rule 13a-14 of the Securities Exchange Act of 1934, as amended.*
- 32.1 Certification of Chief Executive Officer pursuant to Section 906 of The Sarbanes-Oxley Act of 2002.*
- 32.2 Certification of Chief Financial Officer pursuant to Section 906 of The Sarbanes-Oxley Act of 2002.*
- (1) Previously filed in connection with Solar Senior Capital Ltd. s registration statement on Form N-2 (File No. 333-171330) filed on February 14, 2011.
- (2) Previously filed in connection with Solar Senior Capital Ltd. s annual report on Form 10-K filed on February 22, 2012.
- (3) Previously filed in connection with Solar Senior Capital Ltd. s report on Form 8-K filed on August 31, 2011.
- (4) Previously filed in connection with Post-Effective Amendment No. 1 to Solar Senior Capital Ltd. s Registration Statement on Form N-2 (File No. 333-179433) on January 16, 2013.
- * Filed herewith.

c. Consolidated Financial Statement Schedules

No consolidated financial statement schedules are filed herewith because (1) such schedules are not required or (2) the information has been presented in the aforementioned financial statements.

103

SIGNATURES

Pursuant to the requirements of Section 13 or 15(d) of the Securities Act of 1934, the Registrant has duly caused this report to be signed on its behalf by the undersigned, thereunto duly authorized.

SOLAR SENIOR CAPITAL LTD.

By: /s/ Michael S. Gross Michael S. Gross

Chief Executive Officer, President, Chairman of the Board and Director

Pursuant to the requirements of the Securities Exchange Act of 1934, this report has been signed below by the following persons on behalf of the registrant and in the capacity and on the dates indicated.

Date	Signature	Title
February 25, 2014	/s/ Michael S. Gross	Chief Executive Officer, President, Chairman of the Board and Director (Principal Executive Officer)
	Michael S. Gross	
February 25, 2014	/s/ Steven Hochberg	Director
	Steven Hochberg	
February 25, 2014	/s/ David S. Wachter	Director
	David S. Wachter	
February 25, 2014	/s/ Leonard A. Potter	Director
	Leonard A. Potter	
February 25, 2014	/s/ Bruce Spohler	Chief Operating Officer and Director
	Bruce Spohler	
February 25, 2014	/s/ RICHARD L. PETEKA	Chief Financial Officer (Principal Financial Officer) and Secretary
	Richard L. Peteka	

104